





Palm Beach County Community Health Improvement Plan

July 2022 - June 2027

Updated June 2023



TABLE OF CONTENTS

Table of Figures	٠١
Executive Summary	1
Acknowledgements	2
Partnering Organizations	
Introduction	
Health Equity	6
Social Determinants of Health	7
Our Efforts And Impact: Palm Beach County 2017-2022 CHIP Highlights	(
Assessment Phase: Palm Beach County Community Health Assessment Snapshot	12
CHA Snapshot: Demographic and Socioeconomic Profile	13
CHA Demographic Data Highlights	13
CHA Socioeconomic Data Highlights	15
CHA Snapshot: Health Status Profile	16
CHA COVID-19 Data Highlights	16
CHA Maternal Health Data Highlights	17
CHA Morbidity Data Highlights	18
CHA Mortality Data Highlights	19
CHA Mental and Behavioral Health Data Highlights	20
CHA Snapshot: Health Resource Availability and Access Profile	21
CHA Hospital Utilization Data Highlights	21
CHA Health Care Facility Capacity Data Highlights	21
CHA Health Care Provider Supply Data Highlights	22
CHA Health Insurance Data Highlights	23
CHA Snapshot: Community Perspective Profile	24
CHA Resident Focus Group Highlights	24
CHA Key Informant Interview Highlights	25
CHA Snapshot: Local Public Health System Assessment (LPHSA)	26
Planning Phase: Community Health Improvement Plan Development	27
Purpose	27
Methods	27
Community Health Improvement Model Framework	27
Developing Partnerships	28

Problem Identification and Prioritization	28
Developing Goals, Objectives, Strategies, Activities, Action Steps, and Key Partners	29
Action Cycle	29
Community Health Assessment (CHA) and Community Health Improvement Plan (CHIP) Timeline	31
Action Phase: Strategic Health Priority and Action Plans	32
How to Use The CHIP	34
Priority Area: Chronic Disease Prevention and Self-Management	35
Chronic Disease Prevention and Self-Management – Why Address It?	35
Priority Area 1: Chronic Disease Self-Management- Objectives and Activities Progress Tracking	43
Goal 1: Support Healthy Lifestyles through the Promotion of Nutrition, Physical Activity, and Disease Preven	tion 44
Strategy 1: Engage and Promote Community-Based Systems That Support Healthy Eating	44
Strategy 2: Increase Community-Based Activities, Such as Let's Move, to Increase Options for Physical A in the Community	•
Strategy 3: Promote Awareness of Low-to-No Cost Services	51
Goal 2: Reduce the Burden of Chronic Diseases by Improving Quality of Life, Minimizing Symptoms, and Preventing Unnecessary Hospitalizations	53
Strategy 1: Support Community-Based Interventions to Effectively Prevent and Manage Chronic Diseases as Chronic Disease Self-Management Programs for Residents, and Strategy 2: Support System-Level Interventions to Effectively Prevent and Manage Chronic Diseases, such as Culturally Adapted Health Ca Federally Qualified Health Center (FQHC) Chronic Disease Management Best Practices	re and
Chronic Disease Prevention and Self-Management – Best Practices and Evidence-Supported Initiatives	58
Priority Area: Mental and Behavioral Health	59
Mental and Behavioral Health – Why Address It?	59
Priority Area 2: Mental and Behavioral Health- Objective and Activity Progress Tracking	68
Goal 1: Reduce the Prevalence of Mental and Emotional Disorders	69
Strategy 1: Promote and Offer Resources to Enhance Education and Awareness of Mental and Emotiona Disorders, such as MHFA Training, Support Groups, and Community Newsletters, and Strategy 2: Promo Behavioral Health Integration into Primary Care	te
Goal 2: Reduce the Burden of Mental and Emotional Disorders	74
Strategy 1: Develop and Distribute Resources for the Medical Community to Encourage and Enhance Ear Diagnosis and Linkages to Care	
Goal 3: Reduce the Prevalence of Substance Use Disorders and Drug Overdoses	77
Strategy 1: Promote Resources for Support System Members, Community Members, and Those Engagin Substance Use to Enhance Community Conversations Around Behavioral Health and Link Residents to Needed Resources	•
Goal 4: Reduce the Burden of Substance Use Disorders and Drug Overdoses	

Strategy 1: Increase Partnerships and Training Related to Drug Misuse Across the Community and Healthough System	
Goal 5: Reduce the Prevalence of Domestic Violence and Human Trafficking Throughout Palm Beach County	/83
Strategy 1: Increase Partner Participation in Coalitions Involved in Addressing Human Trafficking in Palm Beach County	83
Strategy 2: Increase Partner Engagement in Coalitions Involved in Addressing Domestic and Intimate Partr Violence in Palm Beach County	
Mental and Behavioral Health – Best Practices and Evidence-Supported Initiatives	87
Priority Area: Access and Linkage to Health and Human Services	89
Access and Linkage to Health and Human Services – Why Address It?	89
Priority Area 3: Access and Linkage to Health and Human Services- Objectives and Activities Progress Tracking	94
Goal 1: Improve Access to Services, Including the Supporting of the Social Determinants of Health	95
Strategy 1: Increase Awareness of Available Resources and Services Through Social Marketing Awarenes Campaigns	
Goal 2: Ensure the Utilization of Quality Services and Care at the Appropriate Time	98
Strategy 1: Promote Early Maternal and Child Health Initiatives, such as the Children's Services Council Healthy Beginnings System of Care, and Strategy 2: Provide Cultural Competence Trainings for Health Ca Professionals and Health Literacy Interventions for Residents to Enhance Understanding and Tailored Approaches to Care	
Goal 3: Support Health Care System Navigation	103
Strategy 1: Promote Tools, Trainings, and Resources to Support Health Care System Navigation, such as Use of Patient Navigators, Systems such as Unite Us, and Trainings for Agencies Within the Local Public Health System to Increase Awareness of Available Services in the Community and the Utilization of Unite University of Promote Tools, Trainings, and Resources to Support Health Care System Navigation, such as the Use of Patient Navigators, Systems such as United Us, and Trainings for Agencies Within the Local Public Health System to Increase Awareness of Available Services in the Community and the Utilization of United Us.	Us
Access and Linkage to Health and Human Services – Best Practices and Evidence-Supported Initiatives	
Summary of Changes	107
Community Resources	109
Sustainability of Efforts	124
Tracking Progress	124
Get Involved	125
Annendix A: Palm Reach County Community Health Advisory Council List	126

TABLE OF FIGURES

Figure 1: Palm Beach County CHIP 2017-2022: Mental and Behavioral Health Success Summary	9
Figure 2: Palm Beach County CHIP 2017-2022: Active Living and Health Lifestyles Success Summary	10
Figure 3: Palm Beach County CHIP 2017-2022: Access to Care and Services Success Summary	11
Figure 4: CHA Demographic Data Highlights – Race	13
Figure 5: CHA Demographic Data Highlights – Ethnicity	13
Figure 6: CHA Demographic Data Highlights – Sex	14
Figure 7: CHA Demographic Data Highlights – Age	14
Figure 8: CHA Socioeconomic Data Highlights	15
Figure 9: CHA COVID-19 Data Highlights	16
Figure 10: CHA Maternal Health Data Highlights	17
Figure 11: CHA Morbidity Data Highlights	18
Figure 12: CHA Mortality Data Highlights	19
Figure 13: CHA Mental and Behavioral Health Data Highlights	20
Figure 14: CHA Hospital Utilization Data Highlights	21
Figure 15: CHA Health Care Facility Capacity Data Highlights	21
Figure 16: CHA Health Care Provider Supply Data Highlights	22
Figure 17: CHA Health Insurance Data Highlights	23
Figure 18: CHA Resident Focus Group Highlights	24
Figure 19: CHA Key Informant Interview Highlights	25
Figure 20: Palm Beach County Local Public Health Assessment Results	26
Figure 21: Community Health Improvement Framework	30
Figure 22: Chronic Disease Prevention and Self-Management Priority Area Goals, Strategies, Objectives, and Activities	36
Figure 23: Mental and Behavioral Health Priority Area Goals, Strategies, Objectives, and Activities	61
Figure 24: Access and Linkage to Health and Human Services Priority Area Goals, Strategies, Objectives, and Activities	90

EXECUTIVE SUMMARY

In 2021, the Florida Department of Health in Palm Beach County (DOH-PBC) and the Health Care District of Palm Beach County (HCD) enlisted the Health Council of Southeast Florida (HCSEF) to facilitate a comprehensive Community Health Assessment (CHA) and Community Health Improvement Plan (CHIP). As part of this process, the Palm Beach County Community Health Advisory Council, comprised of a diverse group of local public health system partners and stakeholders, was also engaged to inform and guide CHA and CHIP development.

From January 2022 through June 2022, the Advisory Council convened to: 1) discuss the gaps in services and challenges facing Palm Beach County residents, based on the quantitative and qualitative CHA findings, 2) share their perspectives and experiences as local public health system representatives, and 3) develop a plan to address those needs. The Advisory Council reviewed key health indicators from the CHA, which were stratified by race and ethnicity, to highlight disparities and determine the top health priorities in Palm Beach County. Through a series of meetings facilitated by HCSEF, the Advisory Council crafted goals, objectives, strategies, and activities to address each priority area and, ultimately, developed the CHIP. The Palm Beach County CHIP aims to address public health priorities by identifying which community partners and stakeholders will work on each priority area and how their individual organizations will support improving progress towards activities and health improvement strategies in Palm Beach County. The 2022 – 2027 Palm Beach County CHIP strategic priority areas are as follows:

- Chronic Disease Prevention and Self-Management
- Mental and Behavioral Health
- Access and Linkages to Health and Human Services

The Palm Beach County Community Health Advisory Council will continue to meet biannually to report on efforts, assess progress, and refine the plan as needed to improve the health of Palm Beach County residents. The Health Advisory Council membership will continue to evolve over the implementation of the CHIP to ensure the inclusion of diverse perspectives and engagement among partners with various lived experience and expertise. Continuous outreach is conducted to recruit new members through the partnership, and efforts are made to retain and actively engage existing members.

Thanks to the dedication of the Palm Beach County Community Health Advisory Council, the CHIP is a thorough and executable plan that Palm Beach County partners and stakeholders can use to guide community health planning activities in the coming years. We invite you to review this Plan and consider how you can engage in these efforts to create a healthier Palm Beach County.

ACKNOWLEDGEMENTS

This Community Health Improvement Plan is dedicated in health and wellness to the residents of Palm Beach County.

The Florida Department of Health in Palm Beach County, the Health Care District of Palm Beach County, and the Health Council of Southeast Florida would like to thank the partnering organizations and residents who contributed to this effort. At its core, this plan aims to create a healthier, more equitable Palm Beach County. Without the voices of the local public health system and residents, such change would not be possible.

"You don't make progress by standing on the sidelines...You make progress by implementing ideas."

-Shirley Chisholm

PARTNERING ORGANIZATIONS

211 Palm Beach & Treasure Coast

Aid to Victims of Domestic Abuse, Inc. (AVDA)

Allegany Franciscan Ministries Alpert Jewish Family Services Alzheimer's Community Care

American Association of Caregiving Youth

American Heart Association

Area Agency on Aging of Palm Beach/Treasure Coast

BeWellPBC

Boca Raton's Promise BRIDGES at Belle Glade

Broward Health

CareerSource Palm Beach County

Caridad Center

Caron Treatment Centers

Catholic Charities of the Diocese of Palm Beach

Center for Child Counseling

Chamber of Commerce of Palm Beach

Children's Services Council of Palm Beach County

Chewlin & Associates

C.L. Brumback Primary Care Clinics Citizens for Improved Transit City of West Palm Beach

Community Foundation for Palm Beach and Martin Counties

Community Partners of South Florida Coral Shores Behavioral Health

CROS Ministries
Delray Medical Center

Diabetes Coalition of Palm Beach County

Easter Seals

El Sol, Jupiter's Neighborhood Resource Center

Families First of Palm Beach County

Florida Atlantic University, Community Health Center

Florida Community Health Centers

Florida Department of Health in Palm Beach County Florida Department of Agriculture & Consumer Services

FoundCare, Inc. Friends of Foster Children Genesis Community Health

Glades Initiative Guardians of the Glades The Guatemalan-Maya Center

Hanley Foundation

Health Care District of Palm Beach County Health Council of Southeast Florida

Healthier Boynton Beach Healthier Glades Healthier Jupiter

The Health Insurance Navigation Program through Epilepsy

Alliance Florida The HUB

Hispanic Chamber of Commerce of Palm Beach County

Homeless Coalition of Palm Beach County

Jupiter Medical Center L.O.T. Health Services

Lake Okeechobee Rural Health Network

Lakeside Health Advisory Board Lakeside Medical Center

Legal Aid Society of Palm Beach County Lighthouse for the Blind of the Palm Beaches

Lost Tree Foundation The Lord's Place March of Dimes

Mental Health America of the Palm Beaches

National Alliance on Mental Illness Palm Beach County

New Synagogue of Palm Beach
Pahokee Housing Authority
Palm Beach Atlantic University
Palm Beach Civic Association
Palm Beach Chamber of Commerce

Palm Beach County Behavioral Health Coalition Palm Beach County Board of County Commissioners Palm Beach County Community Services Department

Palm Beach County Fire Rescue
Palm Beach County Housing Authority
The Palm Beach County League of Cities, Inc.

Palm Beach County Medical Society

Palm Beach County Substance Awareness Coalition

Palm Beach County Victims Services

Palm Beach County Youth Services Department

PBC Department of Housing and Economic Development

Palm Beach County School Board

Palm Beach Harvest

Palm Beach North Chamber of Commerce

Palm Beach State College

Palm Beach Transportation Planning Agency

Palm Health Foundation

Palm Tran

Quantum Foundation
Rebel Recovery Florida
Restoration Bridge International
Royal Poinciana Chapel

Ruth & Norman Rales Jewish Family Services

Schmidt College of Medicine at Florida Atlantic University

Sandy Hook Promise

School District of Palm Beach County

Sickle Cell Foundation of Palm Beach County & Treasure

Coast. Inc.

Southeast Florida Behavioral Health Network

St. Mary's Medical Center St. Edward Catholic Church

Sunshine Health

T. Leroy Jefferson Medical Society
Tabernacle Missionary Baptist Church

United Way of Palm Beach County, Hunger Relief Plan

UF/IFAS Extension Family Nutrition Program

Urban League of Palm Beach County

Urban Youth Impact WellCare Health Plans, Inc. YMCA of South Palm Beach County YWCA of Palm Beach County

INTRODUCTION

Community Health Assessment

In 2021, the Florida Department of Health in Palm Beach County (DOH-PBC) and the Health Care District of Palm Beach County (HCD) engaged the Health Council of Southeast Florida (HCSEF) to facilitate a comprehensive Community Health Assessment (CHA) for Palm Beach County. Throughout the CHA process, primary data collection was conducted with residents through focus groups in English, Spanish, and Haitian Creole to understand needs, concerns, and experiences with local public health issues. In addition to resident voices, the CHA captured key stakeholder perspectives from leaders across the county through Key Informant Interviews. The Local Public Health System, which consists of all of the agencies that provide essential public health and social services in Palm Beach County, was also assessed and scored by stakeholders to understand gaps in care and potential areas for improvement.

Additionally, HCSEF gathered and analyzed secondary health data, such as disease trends over time, to assess the county's overall health. HCSEF compiled data related to demographics, socioeconomic status, COVID-19, maternal health, morbidity, mortality, behavioral and mental health, and health resource availability and access. When possible, the secondary CHA data was disaggregated by race, ethnicity, and census county division to highlight disparities and key opportunities for advancing health equity within the county. Once the CHA was compiled, the findings were published for community members and stakeholders to vet the data, review the current health issues in the county, and understand trends. Moreover, the Palm Beach County Community Health Advisory Council members were called upon to be ambassadors of the CHA to further disseminate the findings throughout their networks, organizations, and communities. These CHA ambassador presentations provided an opportunity for additional education and awareness of the CHA process and findings, as well as an opportunity for additional community input.

Community Health Improvement Plan

As part of the next phase, using the findings from the CHA, HCSEF worked with partners throughout the county to facilitate and develop the 2022 – 2027 Palm Beach County Community Health Improvement Plan (CHIP). While the 2022 CHA identified health issues in the community, the 2022 – 2027 CHIP aimed to advance health equity and address the social determinants of health to improve health outcomes throughout Palm Beach County. As a starting point, the Advisory Council reviewed key indicators to determine the areas of greatest need throughout the community. Throughout the CHIP development process, subject-matter experts provided key perspectives and applied the local context to the CHA data by sharing their insights at the development meetings, as a way for partners and stakeholders to understand the "story behind the data."

Next, the Advisory Council determined priority areas based on identified disparities, gaps in care or services, potential impact, currently available community resources, and overall opportunities for improvement. Advisory Council members also considered Healthy People 2030 and the Florida State Health Improvement Plan priorities, ensuring alignment with national and state-level efforts to increase impact at the local level. The strategic priority areas identified for the 2022 – 2027 Palm Beach County CHIP are as follows:

- Chronic Disease Prevention and Self-Management
- Mental and Behavioral Health
- Access and Linkage to Health and Human Services

Once the priority areas were determined, the Advisory Council participated in a root cause analysis to determine the root causes of the priority health issues and developed targeted goals, objectives, and evidence-informed strategies to address the issues. In addition, Advisory Council members assigned key partners and determined action steps to ensure responsible leadership and implementation of community health improvement activities, thereby creating an actionable plan.

Ultimately, the CHIP aims to contribute to the improvement of the health and quality of life of Palm Beach County residents. Partners were adamant about applying both a health equity lens and placing an emphasis on improving the social determinants of health throughout the plan. This plan is a collaborative, iterative process that partners will regularly monitor and evaluate to ensure the needs of residents are being met every step of the way. The Health Advisory Council continues to welcome and engage new members, which offers the opportunity to expand on available resources and knowledge to address the health needs identified in the CHIP, and to ensure diverse perspectives and representation of community members and organizations in the partnership.

HEALTH EQUITY

According to the Centers for Disease Control and Prevention, health equity is achieved when everyone in the community has the same opportunity to attain their optimal health regardless of social position or other socially-determined circumstances. The Palm Beach County Community Health Advisory Council aims to advance health equity by carrying out the activities in the Community Health Improvement Plan (CHIP) to reduce health disparities in the community. As can be seen in the Priority Area workplans, where possible. objectives were disaggregated by race and ethnicity to ensure that this work is not only improving overall health outcomes in the county, but also making progress towards eliminating health disparities.

To further illustrate the application of a health equity lens throughout this entire process, the 2022 Palm Beach County Community Health Assessment (CHA) aimed to shed light on health inequities by stratifying health indicators by race, ethnicity, census county division, and ZIP Code to the extent possible. Additionally, during the primary data collection process, focus group sessions and all associated materials were translated to Spanish and Haitian Creole to ensure the inclusion of perspectives among residents who speak different languages. The Advisory Council also intentionally established health equity as an overarching focus throughout the 2022 – 2027 Palm Beach County CHIP development processes, including during prioritization, goal and objective setting, strategy development, and activity planning.

Moreover, the Palm Beach County Health Equity Plan, which was developed in alignment with the CHIP, will further build upon these community health improvement efforts. The Palm Beach County Community Health Advisory Council strives to provide every Palm Beach County resident with the opportunity to live their healthiest possible life and, as such, will serve as the Palm Beach County Health Equity Coalition to provide guidance and review the Palm Beach County Health Equity Plan on a regular basis.

EQUALITY: Everyone gets the same - regardless if it's needed or right for them.



EQUITY: Everyone gets what they need - understanding the



Image Source: Robert Wood Johnson Foundation. (2023). Retrieved from https://www.rwjf.org/en/insights/blog/2023/01/tools-to-guide-your-2023-health-equityjourney.html

¹ Centers for Disease Control and Prevention (2022). Health Equity. Retrieved from: https://www.cdc.gov/chronicdisease/healthequity/index.htm

SOCIAL DETERMINANTS OF HEALTH

The Palm Beach County Community Health Advisory Council members fundamentally understand that health does not exist in a silo. Various aspects of an individual's life contribute to health outcomes; thus, the local public health system must develop and implement policies, systems, and environmental changes that improve the social determinants of health, or "conditions in which people are born, grow, live, work, and age." Differential distribution of resources and systemic issues lead to differences in these conditions and health inequities that are unfair, unjust, and avoidable. By addressing the social determinants of health to remove systemic barriers inhibiting residents from reaching their optimal health and to mitigate adverse health outcomes at their root cause, communities can work to advance and achieve health equity. As such, in addition to the emphasis placed on health equity throughout the planning and implementation process, the Palm Beach County Community Health Advisory Council integrated upstream approaches and strategies to improve the social determinants of health and address health inequities in the 2022 – 2027 CHIP.

Throughout the 2022 Palm Beach County CHA, HCSEF gathered and analyzed social determinant of health data, including indicators related to education, health care access, economic stability, neighborhood and built environment, and the social and community context. While vetting this data, Advisory Council members drew connections between health conditions and the social determinants of health. To further illustrate, Advisory Council members were challenged to consider the impact of the social determinants of health through exercises such as root cause analysis and group discussions. During these discussions, the Advisory Council's diverse, dedicated members provided first-hand insights into the effects of the social determinants of health on health outcomes.

The Advisory Council consisted of a diverse group of community agencies and partners that address different social determinants of health and serve various segments of the community, including diverse neighborhoods, income levels, racial and ethnic backgrounds, ages, languages, documentation statuses, and insurance statuses, which ensured diverse community representation. These insights were invaluable throughout the development of the Palm Beach County CHIP, in that they ensured the Plan not only considers the social determinants of health, but also addresses these factors as root causes to actively drive change for Palm Beach County residents. As can be seen throughout the Plan, an emphasis is placed on taking upstream approaches and, with the third priority area, Access and Linkage to Health and Human Services, key social determinants of health are directly addressed.

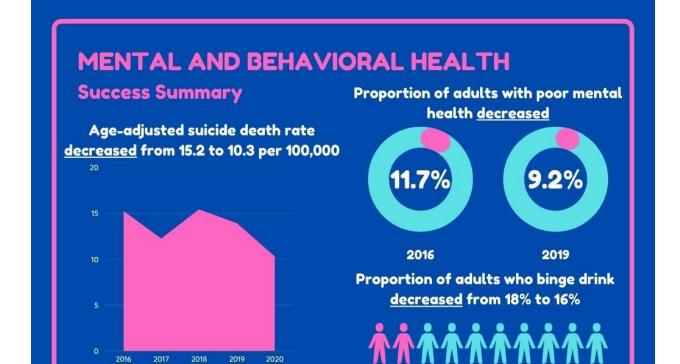
² Centers for Disease Control and Prevention (CDC). 2020. Social Determinants of Health. Retrieved from https://www.cdc.gov/publichealthgateway/sdoh/index.html



 $Image \ Source: Centers \ for \ Disease \ Control \ and \ Prevention \ (CDC). \ 2020. \ Social \ Determinants \ of \ Health. \ Retrieved \ from \ \underline{https://www.cdc.gov/publichealthgateway/sdoh/index.html}$

OUR EFFORTS AND IMPACT: PALM BEACH COUNTY 2017-2022 CHIP HIGHLIGHTS

The 2017 – 2022 Palm Beach County CHIP contributed to improved health outcomes for county residents, increased resources and capacity within the local public health system, and increased engagement among residents in various health activities. This iterative, ongoing process was an important process to understand efforts that improve health. The previous CHIP covered three priority areas: Mental and Behavioral Health, Active Living and Health Lifestyles, and Access to Care and Services. The following section highlights some of the changes seen within the 2017 – 2022 CHIP priority areas. While all of these changes cannot be attributed directly to the CHIP, efforts made within the CHIP contributed to these improvements.



o Partners conducted just under 400 evidence-based mental health trainings with nearly 8,300 participants

o Partners developed a support group directory to serve as a resource for residents

Figure 1: Palm Beach County CHIP 2017-2022: Mental and Behavioral Health Success Summary

o Partners conducted over 4,200 mental health screenings

Figure 2: Palm Beach County CHIP 2017-2022: Active Living and Health Lifestyles Success Summary

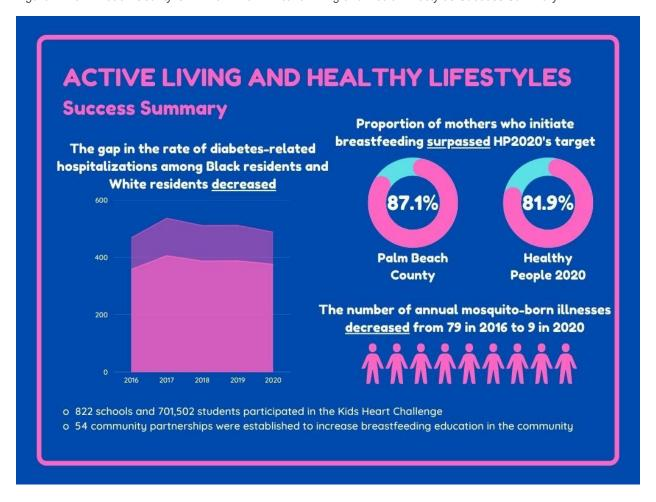
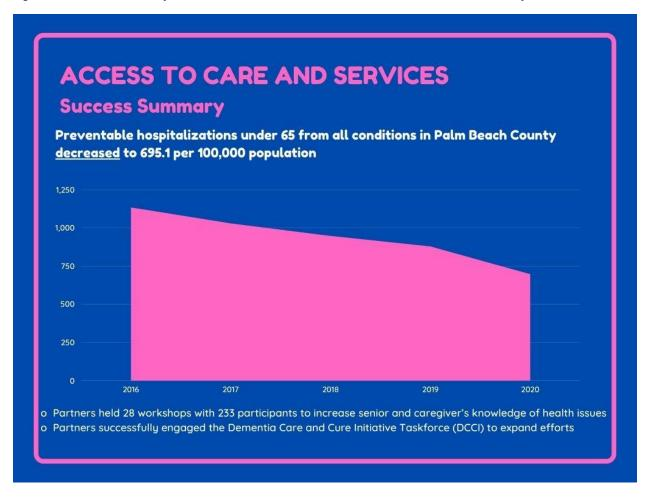


Figure 3: Palm Beach County CHIP 2017-2022: Access to Care and Services Success Summary



ASSESSMENT PHASE: PALM BEACH COUNTY COMMUNITY HEALTH ASSESSMENT SNAPSHOT

The Palm Beach County Community Health Advisory Council frequently referenced the 2022 Community Health Assessment (CHA) findings to inform –the 2022 – 2027 CHIP development. The following section highlights the key areas of the 2022 Palm Beach County Community Health Assessment, including the county's Demographic and Socioeconomic Profile, Health Status Profile, Health Resource Availability and Access Profile, Community Perspective Profile, and the Local Public Health System Assessment Profile. While the following section depicts key CHA highlights, additional indicators and relevant information for these components can be found in the 2022 Palm Beach County Community Health Assessment.

CHA Snapshot: Demographic and Socioeconomic Profile

CHA Demographic Data Highlights

As of 2019, nearly three quarters of all residents in Palm Beach County were White, 18.7% were Black or African American, and 2.7% were Asian. From 2015 to 2019, there was consistency in the racial demographic trends in Palm Beach County; however, there was a slight gradual decrease in the proportion of White residents and a slight gradual increase in the proportion of other races.

Figure 4: CHA Demographic Data Highlights – Race

Race Palm Beach County 2015 - 2019 (CHA Pages 40-41)	2015	2016	2017	2018	2019
White	75.0%	74.5%	74.2%	74.0%	73.5%
Black or African American	18.0%	18.3%	18.5%	18.6%	18.7%
American Indian or Alaskan Native	0.2%	0.1%	0.2%	0.2%	0.2%
Asian	2.5%	2.5%	2.6%	2.7%	2.7%
Some Other Race	2.2%	2.3%	2.4%	2.4%	2.6%
Two or More Races	2.1%	2.2%	2.2%	2.1%	2.3%

Source: U.S. Census Bureau, American Community Survey, 2015-2019

From 2015 to 2019, there was consistency in the ethnic demographic trends, with a consistently growing Hispanic population.

Figure 5: CHA Demographic Data Highlights – Ethnicity

Ethnicity Palm Beach County 2015 - 2019 (CHA Pages 40-41)	2015	2016	2017	2018	2019
Hispanic	20.4%	20.7%	21.3%	21.9%	22.4%
Non-Hispanic	79.6%	79.3%	78.7%	78.1%	77.6%

Source: U.S. Census Bureau, American Community Survey, 2015-2019

From 2015 to 2019, there was consistency in terms of sex, with a slightly higher proportion of females residing in the county.

Figure 6: CHA Demographic Data Highlights – Sex

Sex Palm Beach County 2019 (CHA Page 34)	2015	2016	2017	2018	2019
Male	48.3%	48.4%	48.4%	48.5%	48.5%
Female	51.7%	51.6%	51.6%	51.5%	51.5%

Source: U.S. Census Bureau, American Community Survey, 2015-2019

Palm Beach County has an aging population. From 2015 to 2019, the proportion of residents within higher age groups slightly increased.

Figure 7: CHA Demographic Data Highlights - Age

Age Palm Beach County 2019 (CHA Pages 35-36)	2015	2019
< 5 years	5.2%	5.1%
5-9 years	5.5%	5.3%
10-14 years	5.6%	5.4%
15-19 years	5.8%	5.6%
20-24 years	5.7%	5.4%
25-34 years	11.5%	11.9%
35-44 years	11.9%	11.5%
45-54 years	13.9%	13.0%
55-59 years	6.6%	6.7%
60-64 years	6.0%	6.4%
65-74 years	10.7%	11.5%
75-84 years	7.7%	8.1%
85 + years	4.0%	4.0%

Source: U.S. Census Bureau, American Community Survey, 2015-2019

CHA Socioeconomic Data Highlights

- Higher proportions of Palm Beach County Black or African American and Hispanic or Latino
 residents were living below the poverty level compared to their White and non-Hispanic
 counterparts, the county, and the state.
- A smaller percentage of Black or African American and Hispanic or Latino residents attained a high school diploma or further education compared to their White and non-Hispanic counterparts.
- Palm Beach County has less renter-occupied units compared to the state.

Figure 8: CHA Socioeconomic Data Highlights

	Loca	ation	Ra	ice	Ethnicity	
Indicator (2019)	Florida	Palm Beach County	PBC Black or African American	PBC White	PBC Hispanic or Latino Origin	PBC Non- Hispanic
Below Poverty Level (%) (CHA Pages 66-68)	14.0%	12.2%	19.4%	10.1%	17.6%	7.7%
High School Graduate or Higher (%) (CHA Pages 89-92)	88.2%	88.5%	79.7%	91.1%	74.2%	95.4%
Renter-Occupied Housing Units (CHA Page 107)	34.6%	31.1%	-	-	-	-

Source: U.S. Census Bureau, American Community Survey, 2019

CHA Snapshot: Health Status Profile

CHA COVID-19 Data Highlights

- As of January 1, 2022, Palm Beach County had a higher COVID-19 daily new case rate than the state of Florida overall.
- Significant disparities in the COVID-19 age-adjusted death rate existed among Palm Beach County Black residents and Hispanic residents, compared to their White and non-Hispanic counterparts.

Figure 9: CHA COVID-19 Data Highlights

	Loca	ation	Ra	Race		Ethnicity	
Indicator	Florida	Palm Beach County	PBC Black	PBC White	PBC Hispanic	PBC Non- Hispanic	
Daily New Cases (Rate Per 100,000) (1/1/2022) (CHA Pages 124-125)	217.3	242.6	-	-	-	-	
Age-Adjusted Deaths (Rate Per 100,000) (2020) (CHA Pages 126-128)	57.4	56.7	123.2	48.4	99.2	49.3	
Vaccinations – Initial Series (%) (1/1/2022) (CHA Pages 129-130)	63.4%	63.4%	-	-	-	-	

Source: COVID Act Now, 2021 and Centers for Disease Control and Prevention, 2021; Source: Florida Health CHARTS, Florida Department of Health, Bureau of Vital Statistics, 2021

CHA Maternal Health Data Highlights

- Lower proportions of Black and Hispanic Palm Beach County residents received adequate prenatal care compared to White and non-Hispanic residents.
- Black and Hispanic Palm Beach County residents reported a higher percentage of births to overweight mothers compared to White and non-Hispanic residents.
- Infant mortality was higher among Black and non-Hispanic residents, compared to their White and Hispanic counterparts.

Figure 10: CHA Maternal Health Data Highlights

	Loca	ation	Race		Ethn	nicity
Indicator (2020)	Florida	Palm Beach County	PBC Black	PBC White	PBC Hispanic	PBC Non- Hispanic
Births to Mothers with Adequate Prenatal Care (Proportion) (CHA Page 138)	66.6	68.1	66.4	68.7	60.4	72.1
Births to Overweight Mothers (%) (CHA Pages 140-142)	27.6%	28.8%	29.1%	28.7%	32.7%	26.8%
Infant Mortality (Rate per 1,000 live births) (CHA Pages 166-168)	5.8	3.8	6.3	2.6	2.7	4.1

Source: Florida Health CHARTS, Florida Department of Health, Bureau of Vital Statistics, 2020

CHA Morbidity Data Highlights

- Age-adjusted hospitalization rates of coronary heart disease, stroke, and diabetes were exponentially higher among Black Palm Beach County residents compared to White residents.
- Palm Beach County had lower rates of preventable hospitalizations for residents under the age of 65 from all conditions compared to the state.

Figure 11: CHA Morbidity Data Highlights

	Loca	ation	Race		Ethnicity	
Indicator (Rate Per 100,000)	Florida	Palm Beach County	PBC Black	PBC White	PBC Hispanic	PBC Non- Hispanic
Coronary Heart Disease Age-Adjusted Hospitalization Rate (2019) (CHA Pages 214-217)	274.1	215.6	230.3	190.4	192.1	215.8
Cancer Age-Adjusted Incidence Rate (2018) (CHA Pages 225-227)	454.3	404.4	326.4	405.2	263.9	430.4
Stroke Age-Adjusted Hospitalization Rate (2019) (CHA Pages 251-254)	236.9	189.7	331.2	149.9	139.1	193.2
Diabetes Age-Adjusted Hospitalization Rate (2019) (CHA Pages 264-267)	2,314.2	1,845.8	3,613.3	1,373.1	1,885.6	1,836.8
Preventable Hospitalizations (2019) (CHA Pages 296-297)	928.6	875.4	-	-	-	-

Source: Florida Health CHARTS, University of Miami (FL) Medical School, Florida Cancer Data System, 2018

Source: Florida Health CHARTS, Florida Agency for Health Care Administration (AHCA), 2019

CHA Mortality Data Highlights

- Age-adjusted death rates from coronary heart disease, stroke, cancer, and HIV/AIDS were highest among Black and non-Hispanic Palm Beach County residents.
- Unintentional injury death rates were highest among White and non-Hispanic Palm Beach County residents.

Figure 12: CHA Mortality Data Highlights

Age-Adjusted Deaths	Location		Race		Ethnicity	
(Rate Per 100,000) (2020)	Florida	Palm Beach County	PBC Black	PBC White	PBC Hispanic	PBC Non- Hispanic
Coronary Heart Disease (CHA Pages 315-316)	90.6	93.3	109.1	91.1	79.8	94.3
Stroke (CHA Pages 318-320)	44.4	40.6	62.0	37.8	40.3	40.9
Cancer (CHA Pages 321-324)	138.7	122.0	124.9	122.3	103.1	124.6
HIV/AIDS (CHA Pages 328-331)	2.7	2.9	11.8	0.9	1.1	3.4
Unintentional Injury (CHA Pages 332-335)	67.4	72.4	47.8	82.1	50.3	79.3

Source: Florida Health CHARTS, Florida Department of Health, Bureau of Vital Statistics, 2020

CHA Mental and Behavioral Health Data Highlights

- Palm Beach County exceeded the overall state rates of age-adjusted opioid deaths and age-adjusted drug poisoning deaths in 2020.
- Palm Beach County White and non-Hispanic populations reported the highest rates of ageadjusted suicide deaths and age-adjusted drug poisonings, compared to their Black and Hispanic or Latino counterparts.

Figure 13: CHA Mental and Behavioral Health Data Highlights

	Location		Race		Ethnicity	
Indicator	Florida	Palm Beach County	PBC Black	PBC White	PBC Hispanic or Latino Origin	PBC Non- Hispanic
Adults who had Poor Mental Health on > 14 of the Past 30 Days (%) (2019) (CHA Pages 178-179)	13.8%	9.2%	9.6%	10.7%	5.7%	-
Age-Adjusted Suicide Deaths (Rate Per 100,000) (2019) (CHA Page 181)	14.5	13.9	6.2	16.1	7.2	15.5
Age-Adjusted Opioid Deaths (Rate Per 100,000) (2020) (CHA Page 198)	29.9	47.1	-	-	-	-
Age-Adjusted Drug Poisoning Deaths (Rate Per 100,000) (2020) (CHA Pages 341-343)	34.6	43.0	18.1	53.2	19.6	51.5

Source: Florida Health CHARTS, Florida Behavioral Risk Factor Surveillance System (BRFSS), 2019

Source: Florida Health CHARTS, Opioid Dashboard, 2020

CHA Snapshot: Health Resource Availability and Access Profile

CHA Hospital Utilization Data Highlights

"Liveborn Infants, In Hospital" was the most common principal diagnosis grouping for an inpatient discharge in Palm Beach County facilities in 2020.

Figure 14: CHA Hospital Utilization Data Highlights

Principal Diagnosis Group (2020) CHA Page 348	Discharge Count	Discharge Percent
Liveborn Infants, In Hospital	8,491	4.9%
Sepsis, Unspecified Organism	7,198	4.1%
COVID-19	5,932	3.4%
Liveborn Infant, Outside of Hospital	5,043	2.9%

Source: Florida Health CHARTS, Florida Agency for Health Care Administration (AHCA), 2020

CHA Health Care Facility Capacity Data Highlights

Across all facility types analyzed, Palm Beach County reported lower rates of facility capacity compared to the rates for the state of Florida.

Figure 15: CHA Health Care Facility Capacity Data Highlights

Facility (Rate Per 100,000) (2020)	Florida	Palm Beach County
Hospital Beds (CHA Page 359)	307.6	295.0
Nursing Home Beds (CHA Page 360)	418.9	386.5
Adult Psychiatric Beds (CHA Page 361)	20.6	15.6
Child & Adolescent Psychiatric Beds (CHA Page 362)	3.0	2.7
Adult Substance Abuse Beds (CHA Page 363)	1.7	0.3

Source: Florida Health CHARTS, Florida Agency for Health Care Administration (AHCA), 2020

CHA Health Care Provider Supply Data Highlights

- Palm Beach County had lower rates of Advanced Registered Nurse Practitioners, Certified Nurse Specialists, Licensed Practical Nurses, and Registered Nurses compared to the state of Florida.
- Palm Beach County had higher rates of Physicians, Dentists, Licensed Clinical Social Workers, Licensed Mental Health Counselors, Psychologists, and Licensed Marriage and Family Therapists compared to the state of Florida.

Figure 16: CHA Health Care Provider Supply Data Highlights

Provider Type (Rate Per 100,000)	Florida	Palm Beach County
Physicians (FY 20-21) (CHA Page 369)	314.0	388.7
Dentists (FY 20-21) (CHA Page 370)	56.7	79.3
Advanced Registered Nurse Practitioner (2020) (CHA Page 371)	205.3	193.3
Certified Nurse Specialist (2020) (CHA Page 372)	1.3	1.1
Licensed Practical Nurse (2020) (CHA Page 372)	279.7	224.7
Registered Nurse (2020) (CHA Page 373)	1,334.5	1,261.5
Licensed Clinical Social Workers (2020) (CHA Page 374)	49.7	81.9
Licensed Mental Health Counselor (2020) (CHA Page 374)	57.3	77.1
Psychologists (2020) (CHA Page 375)	23.4	36.9
Licensed Marriage and Family Therapist (2020) (CHA Page 375)	10.1	15.6

Source: Florida Department of Health, Division of Medical Quality Assurance, 2021

CHA Health Insurance Data Highlights

In 2019, nearly one quarter of Palm Beach County Hispanic or Latino residents (24.1%) and 17.2% of Black Palm Beach County residents were uninsured, with proportions much higher than their non-Hispanic (7.1%) and White (11.3%) counterparts.

Figure 17: CHA Health Insurance Data Highlights

Percent of Population (2019)	Location		Race		Ethnicity	
	Florida	Palm Beach County	PBC Black	PBC White	PBC Hispanic or Latino	PBC Non- Hispanic
Uninsured Individuals (CHA Pages 384-385)	12.8%	13.0%	17.2%	11.3%	24.1%	7.1%

Source: U.S. Census Bureau, American Community Survey, 2019

CHA Snapshot: Community Perspective Profile

CHA Resident Focus Group Highlights

Seventeen Resident Focus Groups were conducted with 299 Palm Beach County residents. These sessions allowed residents to voice their opinions, experiences, and needs related to health in Palm Beach County in a discussion-based format.

Figure 18: CHA Resident Focus Group Highlights

Areas of Emphasis

- Health issues: substance use, diabetes, cancer, mental health, high blood pressure, and obesity
- Causes: stress, life events, homelessness, high costs of medical services, lifestyle and habits, environmental triggers/factors, a lack of education or awareness
- Most affected groups: adolescents and teens, elders, low-income and rural communities, minorities

Healthcare and Health Education

- Sources of health care: free or low-cost clinics, hospitals and urgent cares, primary care physicians, telehealth, pharmacies
- Sources of health information: technology-based resources, health care-based resources, health department, friends/family, and community health workers

COVID-19 Impacts

- Changes to daily life and family dynamics
- Financial hardship
- Deteriorating mental health and increased substance use
- Decreased access to traditional medical and social services and increased telehealth and virtual options

Current Community Strengths

- Programs and services for seniors, caregivers, immigrants, re-entry population
- Access to care
- A sense of community

Opportunities

- Services for seniors, caregivers, immigrants, re-entry population
- Culturally-diverse mental health practitioners, sexual health specialists, dental, vision, surgical providers, pediatricians, gynecologists, rehabilitation centers, emergency response units
- Social support services, such as transportation, affordable housing, and medication assistance

Needed Support

- Education
- Additional health and social resources
- Employment opportunities
- Inclusive policies

CHA Key Informant Interview Highlights

Fifteen Key Informant Interviews were conducted with key community stakeholders and members. The individuals selected for the interviews included leaders, representatives, or members of medically underserved, low-income residents and communities of color. Participants also included public health funders, members of local law enforcement, and leaders of community-based and non-profit organizations.

Figure 19: CHA Key Informant Interview Highlights

Suggestions for	
Improvement	

- Shifting existing power structures
- Building trust
- Representation in the healthcare system
- More mobile clinics and services
- Increasing hope in our communities

Populations with Unmet Needs

- Black and African American residents
- Haitian residents
- Hispanic residents
- Seniors
- Single parents
- Children born in areas with less opportunity

Populations with Unmet Needs

- Migrant farmworkers
- Low-income families
- Immigrant residents
- Individuals who face segregation and income inequality
- Glades regionand Riviera Beach residents

COVID-19 Impacts

- Exacerbated health disparities
- Increased strain on families
- Education and social development of children
- Burden on fractured healthcare system
- Unmet health needs
- Increased lack of trust
- Increased behavioral health issues
- Political challenges

Key Health Issues

- Chronic health conditions
- Mental and behavioral health
- Generational trauma among American-born Black residents
- Social determinants of health and the built environment

Current Community Strengths

- Foundations, grants, and taxing districts
- Faith-based organizations
- Low-to-no cost services available
- School District
- Good weather

Challenges and Barriers in Maintaining Health

- Lack of economic mobility
- Access to care (awareness and availability)
- High medical costs
- Lived Environment
- Poor health behaviors

Opportunities

- Engaging the community in decision-making and leadership, especially diverse groups
- Cross-sector collaboration
- Affordable housing and living wages

CHA Snapshot: Local Public Health System Assessment (LPHSA)

The Local Public Health System Assessment is a tool that is used to determine how well the local public health system addresses the components of the 10 Essential Public Health Services and accompanying Model Standards, answering questions such as "What are the components, activities, competencies, and capacities of our public health system?" and "How well are the 10 Essential Public Health Services being provided in our system?" In addition to the standard Local Public Health System Assessment Performance Score Assessment, a Local Health Department (LHD) Contribution Questionnaire and a Priority of Model Standards Questionnaire were completed for Palm Beach County in January 2022. These additional questionnaires served as supplementary indicators of the local public health system's performance in each Essential Service area and provided deeper analysis of the local public health system in Palm Beach County. As depicted in the table below, the average overall performance score was 78.3 and the average overall priority rating was 8.9. The average overall agency (local health department) contribution score was 88.5 among all assessed Essential Service areas.

Figure 20: Palm Beach County Local Public Health Assessment Results

Model Standards by Essential Services	Performance Scores	Priority Rating	Agency Contribution Scores
ES 1: Monitor Health Status	97.2	9.0	100.0
ES 2: Diagnose and Investigate	97.9	9.3	91.7
ES 3: Educate/Empower	61.1	9.0	100.0
ES 4: Mobilize Partnerships	64.6	9.0	100.0
ES 5: Develop Policies/Plans	100.0	9.0	100.0
ES 6: Enforce Laws	94.4	8.7	75.0
ES 7: Link to Health Services	59.4	9.5	87.5
ES 8: Assure Workforce	61.3	9.0	81.3
ES 9: Evaluate Services	62.1	9.0	75.0
ES 10: Research/Innovations	85.4	7.7	75.0
Average Overall Score	78.3	8.9	88.5
Median Score	75.0	9.0	89.6

Source: Palm Beach County Local Public Health System Report, 2022

Aggregated by: National Public Health Performance Standards Tool and Score Sheet, Version 3.0

Compiled by: Health Council of Southeast Florida, 2022

PLANNING PHASE: COMMUNITY HEALTH IMPROVEMENT PLAN DEVELOPMENT

Thoughtful and strategic planning is a vital component of the Community Health Improvement Plan (CHIP) development process. The following section highlights the purpose of the CHIP, the methods used to develop the CHIP, the Community Health Improvement Model Framework used, and how the CHIP should be used throughout the community.

Purpose

The Palm Beach County CHIP is a five-year systematic plan to address health issues based on the results of the Palm Beach County Community Health Assessment (CHA). The CHIP was developed by a variety of community partners, stakeholders, and advocates within the local public health system who will continue the work of implementing, monitoring, and evaluating the goals, objectives, strategies, and activities outlined in the plan for each priority area. Community collaboration is a vital component of effectively executing the plan and driving community change within the priority areas. This plan will coordinate and target resources to address the identified health priorities throughout the local public health system and the county at large. As a "living" document, the Advisory Council will update and revise the CHIP to continue to meet the needs of the community.

Methods

The CHIP focuses on the top three priorities that were determined by the Advisory Council based on the data available in the CHA, prioritization activities, and insights from the community, stakeholders, and partnering agencies. There were several other health indicators that emerged throughout this process, and though they are not addressed in this plan, they remain critical and should be considered for future health planning activities in Palm Beach County. In addition to the three selected priority areas, the Palm Beach County Community Health Advisory Council emphasized the importance of addressing health equity throughout the CHIP. Overall, the Palm Beach County CHIP was designed to complement and build upon current county efforts, resources, plans, and initiatives already in place to improve the health of Palm Beach County. To the extent possible, Advisory Council members strategically identified partners and resources to leverage and enhance potential impact and ensure no duplication or conflict in recommendations or actions occur between the plan and current community efforts.

Community Health Improvement Model Framework

The Florida Department of Health in Palm Beach County, Health Care District of Palm Beach County, Health Council of Southeast Florida, and the Palm Beach County Community Health Advisory Council collaborated from October 2021 to June 2022 to conduct a thorough CHA and develop a comprehensive, data-driven CHIP. The Advisory Council worked to ensure adequate representation and consideration of health equity principles and the social determinants of health at each stage. The following section outlines this process.

Developing Partnerships

Beginning in Fall 2021, the Florida Department of Health in Palm Beach County and the Health Care District of Palm Beach County engaged the Health Council of Southeast Florida (HCSEF) to inform and facilitate the countywide CHA and CHIP processes. The previously established Palm Beach County Community Health Advisory Council was engaged to provide diverse representation of the local public health system and residents, and steer the community health improvement process. Throughout the subsequent process, contacts were updated and added to the Advisory Council regularly to ensure broad representation and engagement. The Advisory Council is comprised of diverse, multi-sector and multi-disciplinary partners who are representative of the communities they serve and are active contributors to the local public health system in Palm Beach County.

Problem Identification and Prioritization

From October 2021 to January 2022, HCSEF began collecting and analyzing secondary quantitative data and primary qualitative data. HCSEF compiled and analyzed secondary quantitative data from trusted sources, such as Florida Health CHARTS, the Florida Department of Health Bureau of Vital Statistics, and the U.S. Census Bureau, to paint the picture of health and living conditions in Palm Beach County. HCSEF also disaggregated key demographic and socioeconomic data, health status data, and health resource availability and access data by Census County Division (CCD), ZIP Code, race, and ethnicity when possible to highlight disparities.

Primary qualitative data was collected through seventeen resident focus groups, fifteen key informant interviews, and the National Public Health Performance Standards (NPHPS) Local Public Health System Assessment (LPHSA) process, which included the supplementary Local Health Department (LHD) Contribution Questionnaire and the Priority of Model Standards questionnaire. The Local Public Health System Assessment (LPHSA) took place in January 2022 over the course of two meetings. The first meeting was the internal LPHSA, which was attended by Florida Department of Health in Palm Beach County and Health Care District of Palm Beach County staff members. At the next meeting, various community leaders and stakeholders convened to complete the second and final portion of the LPHSA.

The Palm Beach County Community Health Advisory Council convened in January 2022 to prepare for the new CHIP cycle, reviewing the CHA and CHIP framework, timeline, and best practices. The CHA was finalized in January 2022 and, in February 2022, the group convened for to review the CHA findings.

In March 2022, the Advisory Council met to begin the 2022 – 2027 CHIP development process. After reviewing the CHA findings and participating in a thorough group discussion, the Advisory Council formally voted on three CHIP priority areas through a multi-voting technique. HCSEF provided members with information related to the CHA key findings, Healthy People 2030, and the Florida State Health Improvement Plan prior to the meeting to provide additional information to inform decision making. While a number of priorities were discussed, the group ultimately voted to focus on the following strategic health priorities:

- Chronic Disease Prevention and Self-Management
- Mental and Behavioral Health
- Access and Linkage to Health and Human Services

Notably, members considered health equity as a priority area, but ultimately decided to incorporate health equity as a cross-cutting theme throughout the CHIP to ensure that efforts in all areas contributed towards

creating a more equitable Palm Beach County. HCSEF also called on members to become ambassadors of the 2022 Palm Beach County CHA during the month of March 2022. To do so, HCSEF developed and shared a condensed data presentation with the Advisory Council to disseminate the CHA findings widely with professional networks and community members throughout the county in an effort to increase community awareness and engagement, and glean additional perspectives.

Developing Goals, Objectives, Strategies, Activities, Action Steps, and Key Partners

In April 2022, the Advisory Council convened to review key data from the CHA related to the selected priority areas, conduct a root cause analysis, and draft goals. The Advisory Council used the root cause analysis findings to develop goals, objectives, and strategies that address the specific conditions that lead to the prioritized health issues. To conduct the root cause analysis, the Advisory Council broke into three groups and rotated between breakout rooms, completing the 5 Why's activity for each priority area, so that each member had the opportunity to provide input on all three priorities. HCSEF crafted the proposed goals based on these discussions, bringing them to the Advisory Council for a formal vote of approval during the next meeting. At that time, Advisory Council members provided input and refined the goals.

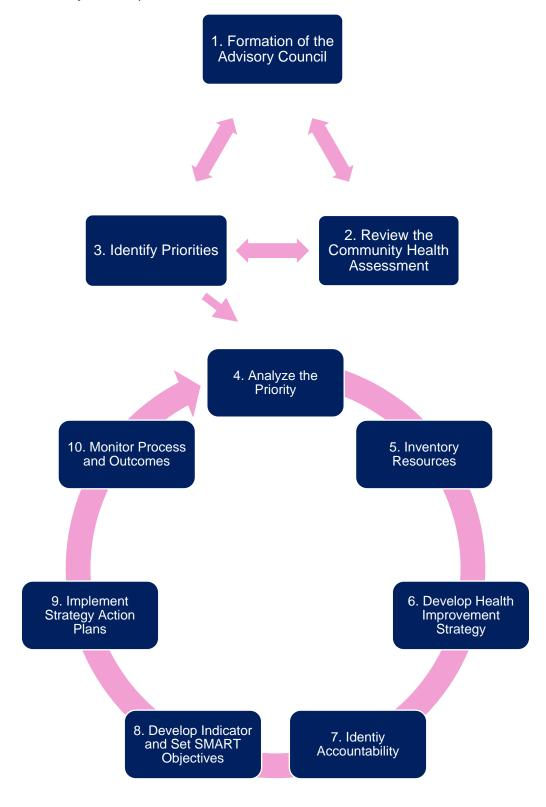
In May 2022, HCSEF compiled notes from all previous Advisory Council meetings, CHA data, and notes from the root cause analysis activity to finalize the goals and draft associated S.M.A.R.T. (Specific, Measurable, Attainable, Relevant/Realistic, Time-bound) objectives for each goal. HCSEF researched Healthy People 2030 and Florida State Health Improvement Plan objectives to ensure alignment between national, state, and local efforts. After the goals and objectives were solidified, the Advisory Council worked together to brainstorm strategies, which HCSEF refined based on the group discussion and presented at the following meeting. To the extent possible, the Advisory Council adopted evidence-based strategies into the workplan to ensure that efforts will be effective.

In early June 2022, the Advisory Council convened again to determine key partners, activities, and action steps for each strategy. This final Advisory Council meeting served to complete the CHIP workplans. Advisory Council members utilized current efforts, public health trends, and community knowledge to inform and enhance the plan throughout this process.

Action Cycle

The Palm Beach County Community Health Advisory Council will implement the CHIP and monitor the outcomes and activities beginning in July 2022. The Advisory Council will carry out these efforts throughout the CHIP's five-year term, from July 2022 to June 2027. The Advisory Council will meet on a bi-annual basis to monitor activities, evaluate outcomes, and update the plan to increase effectiveness as needed.

Figure 21: Community Health Improvement Framework



Adapted from Institute of Medicine's Community Health Improvement Plan Process

Community Health Assessment (CHA) and Community Health Improvement Plan (CHIP) Timeline

Fall 2021

- November 2021: Secondary Quantitative Data Analysis is conducted to depict the demographic and socioeconomic profile of the county, the health status profile, and health resource availability and access in the county.
- November 2021 January 2022: Primary Qualitative Data Collection and Analysis is conducted through 17 resident focus groups facilitated in English, Spanish, and Haitian Creole and 15 Key Informant Interviews are conducted with key community stakeholders and community members

Winter 2021

- January 2022: A Local Public Health System Assessment is conducted, including the Local Health Department Contribution Questionnaire and the Priority of Model Standards Questionnaire.
- January 2022: The 2022 Palm Beach County Community Health Assessment is published.
- January 2022: First Palm Beach County Community Health Advisory Council Meeting is held to review 2017-2022 CHIP progress and review the CHA data.
- February 2022: Second Palm Beach County Community Health Advisory Council meeting is held to vet the 2022 CHA data.

- March 2022: Palm Beach County Community Health Advisory Council members are called upon to be "Ambassadors of the CHA." A condensed data presentation is distributed to partners so they can share the CHA findings widely with their networks.
- March 2022: Third Palm Beach County Community Health Advisory Council Meeting is held
 to select the 2022-2027 Palm Beach County CHIP Priority Areas through multi-voting. Prior to
 the meeting, participants are provided with a document that contains potential priority areas
 based on the CHA data, Healthy People 2030, and the Florida State Health Improvement
 Plan (SHIP).
- April 2022: Fourth Palm Beach County Community Health Advisory Committee Meeting is held to conduct a root cause analysis of each priority area and develop the goals for each priority area.
- May 2022: Fifth Palm Beach County Community Health Advisory Committee Meeting is held to develop the CHIP objectives and strategies.

Summer 2022

Spring 2022

- June 2022: Sixth Palm Beach County Community Health Advisory Committee Meeting is held
 to determine the CHIP key activities, action steps, and responsible partners. The CHIP
 workplan is finalized.
- July 2022: The 2022-2027 Palm Beach County Community Health Improvement Plan enters the Implementation Phase. Implementation will take place between July 2022 and June 2027.

ACTION PHASE: STRATEGIC HEALTH PRIORITY AND ACTION PLANS

The Palm Beach County Community Health Improvement Plan (CHIP) is a five-year systematic plan to address health priorities identified based on the Community Health Assessment (CHA) findings. The plan focuses on the top three priorities identified by the Advisory Council and defines specific goals, strategies, objectives, activities and measures related to each priority.

This section of the report presents the culmination of the perspective, input, and effort of community members and stakeholders in this improvement planning process. Further, it includes each of the three priority area goals, objectives, strategies, action steps, and evaluation methods.

A **goal** is a broad, general statement about a desired outcome. It represents the destination the community hopes to reach within each priority area.

The <u>objectives</u> are more specific and detail what the community hopes to achieve and by when. Whenever feasible, this plan's objectives are S.M.A.R.T., meaning they are specific, measurable, achievable, relevant/realistic, and time-bound. Each of the objectives are <u>aligned with national and/or state</u> <u>priorities</u>, such as those found in Healthy People 2030 and the Florida State Health Improvement Plan.

The <u>strategies</u> detailed in the plan are the ways in which the Advisory Council will achieve the objectives. Examples of <u>evidence-based interventions and programs</u> are outlined for each priority area to guide how the detailed CHIP strategies are modeled. The <u>action steps</u> in each strategy provide more detail on how the strategies will be implemented.

The strategies in the CHIP aim to:

- Address the structural issues and root causes of the identified health priorities
- Address health disparities through the application of a health equity lens
- Utilize data to measure disparities and to monitor the impact of interventions
- Outline approaches that are relevant and realistic given the available time, resources, and competing priorities
- Devise an action plan that can have a wide-reaching community-wide impact
- Detail measurable objectives to evaluate progress
- Engage a broad range of community stakeholders
- Support ongoing and existing efforts in the community, leveraging partnerships and increasing collaboration
- Implement evidence-based interventions and models for community health improvement
- Include interventions that encourage healthy behavior changes, while also addressing structural and systemic barriers
- Focus on improving conditions and health outcomes in the community

While the Palm Beach County Community Health Advisory Council will collaborate and leverage existing community resources to implement the CHIP, **key partners** are listed in the action plan for each activity. These key partners were identified by the group to have relevant experience and expertise related to the priority area activities. Serving as lead agencies, these key partners will oversee implementation efforts for each of the strategies within each priority area and report progress during the Palm Beach County Community Health Advisory Council meetings. As additional partners are identified throughout the CHIP

implementation process, updates will be made to these areas of the plan to comprehensively depict community efforts.

The information in this plan aims to lay the foundation and provide direction for the community health improvement planning efforts in Palm Beach County over the course of five years. Ongoing evaluation of specific goals, activities, and outcomes will ensure that the Advisory Council is making a meaningful impact with CHIP efforts. As this ongoing monitoring and evaluation is conducted, it is important to note that this CHIP is a "living" document and can be adapted throughout the action cycle to continuously meet the community's evolving needs. Evaluation throughout the course of this plan will also help guide future planning activities in Palm Beach County, as the success of strategies and activities will be assessed regularly.

How to Use The CHIP

The implementation of the CHIP aims to strengthen the public health infrastructure, aid and guide countywide planning, foster collaboration and capacity-building and, ultimately, promote the well-being and quality of life for Palm Beach County residents. Because health improvement occurs at all levels of the community, including in homes, schools, workplaces, and faith-based spaces, the CHIP provides goals and actions that the community-at-large can work together to achieve. The Palm Beach County CHIP, created by community stakeholders and driven by resident input, broadens and builds upon successful local initiatives taking place in our community. We encourage community partners to review the priorities and goals, reflect on the suggested strategies, and consider how to participate in the CHIP process or specific priority area subcommittees to help improve the health of Palm Beach County. Below are some suggested strategies you may consider to play a role in achieving a healthier community.

- Promote the CHIP health priorities in the community
- Support programs, policies, initiatives and campaigns aimed at addressing the health priorities
- Be an advocate in the community for healthy behaviors, policies, systems, and environments
- Lead by example and practice healthy behaviors in your home, workplace, and social circles
- Share your resources whether it be time, support, funding, or expertise to strengthen health improvement efforts

Priority Area: Chronic Disease Prevention and Self-Management

Chronic Disease Prevention and Self-Management – Why Address It?

Chronic diseases are conditions that last at least one year and require ongoing medical attention and/or limit daily activities. According to the Centers for Disease Control and Prevention (CDC), approximately six in ten adults in the United States (US) have a chronic disease, and four in ten US adults have two or more chronic diseases. Major chronic diseases include heart disease and stroke, cancer, and diabetes, among others. Chronic disease greatly reduces the health-related quality of life of those impacted, which often results in comorbidity, adverse health behaviors, depression, insomnia, lower life expectancy, and cognitive challenges. The primary risk factors and underlying causes of chronic disease include, but are not limited to, tobacco use and exposure to secondhand smoke, poor nutrition, physical inactivity, and excessive alcohol use, but also key social determinants of health, such as economic stability and the neighborhood and built environment. Many of these conditions can be prevented or mitigated through access to healthy foods, access to proper care and treatment, and behavior and lifestyle changes.

In Palm Beach County in 2020, three of the top five leading causes of death were chronic diseases: heart disease, cancer, and stroke.⁵ Available vital statistic and hospitalization data demonstrated stark racial and ethnic chronic disease-related disparities, as age-adjusted hospitalization and death rates attributed to chronic disease were exponentially higher among Black Palm Beach County residents compared to White residents. For instance, in 2019, both the age-adjusted hospitalization and death rate attributed to coronary heart disease were approximately 1.2 times higher among Black residents, compared to their White counterparts. Moreover, Black residents experienced an age-adjusted diabetes hospitalization rate that was 2.6 times higher than the rate among White residents, while Hispanic residents experienced a rate 1.02 times higher than their non-Hispanic counterparts. Lastly, the age-adjusted stroke hospitalization rate was 2.2 times higher and the age-adjusted stroke death rate was 1.6 times higher among Black residents, compared to White residents.⁶ 7

These stark differences depict major chronic disease disparities in our community. As such, this data reveals a need to implement upstream approaches to improve chronic disease prevention and self-management in Palm Beach County. The following table shows the goals, objectives, strategies, and activities that will provide direction for the community health improvement planning efforts for this priority area. The Plan also includes best practices, evidence-supported initiatives, and current community resources specific to this priority area.

³ Megari, K. (2013). Quality of life in chronic disease patients. *Health Psychol Res.* 1(3): e27.

⁴ Centers for Disease Control and Prevention. (2022). About Chronic Diseases. Retrieved from https://www.cdc.gov/chronicdisease/about/index.htm

⁵ Florida Health CHARTS, Florida Department of Health, Office of Health Statistics and Assessment, 2021

⁶ Florida Health CHARTS, Florida Agency for Health Care Administration (AHCA), 2019

⁷ Florida Health CHARTS, Florida Department of Health, Bureau of Vital Statistics, 2020

Figure 22: Chronic Disease Prevention and Self-Management Priority Area Goals, Strategies, Objectives, and Activities

Goal 1: Support healthy lifestyle Strategy: Engage and promote of Food insecurity disproportionately processed foods with low nutritions	Prevention and Self-Management es through promotion of nutrition, physical activity, and discommunity-based systems that support healthy eating. affects low-income families. Food insecurity is associated with all value, which contributes to the prevalence of obesity and of of residents who experience food insecurity from 10.6% in 20	h the consumption of highly ther chronic diseases.	National/state priorities alignment: Florida SHIP: CD6.1, SEC3.3 Healthy People 2030: NWS-01, AH-04, AH-R03
Activities	Key action steps	Measures	Key partners
Increase access to affordable, healthy fruits and vegetables	Promote the Palm Beach County/United Way Hunger Relief Plan to connect the community and residents with food resources	# initiatives	 School District of Palm Beach County Florida Department of Health in Palm Beach County United Way of Palm Beach County/Hunger Relief Plan Palm Beach County and Palm Beach County Commission Florida Department of Agriculture and Community Services
	Promote the UF/IFAS Extension Program resources and services	# residents learning about services	UF/IFAS Extension Program
	Promote the school district expanded food programs by identifying and meeting the schools' needs for existing weekend backpack and pantry programs, High School reengineering initiatives, middle and elementary school Re-Think Campaigns, food pantries, and Community Eligibility Provisions (CEP)	# of sites served by Palm Beach County School Food Services Department for High School Reengineering initiative and the Re-Think Campaign for middle and elementary schools	 United Way of Palm Beach County/Hunger Relief Plan School District of Palm Beach County

Activities	Key action steps	Measures	Key partners
Increase access to affordable, healthy fruits and vegetables	Identify areas of need and funding opportunities to increase senior home-delivery meals/Congregate meals through the use of volunteers	# meals serviced to seniors (age 60+) in a congregate setting # senior citizens participating in congregate meals/soup kitchens # of unduplicated senior citizens participating in home delivered meals/Meals on Wheels # home-delivered/Meals on Wheels meals # unduplicated senior hunger volunteers	
	Monitor food bank progress with kitchen expansion and food processing facilities and ability to deliver meals to seniors (year-round) and students (summer and after school)	processing facilities # of meals delivered	 United Way of Palm Beach County/Hunger Relief Plan Palm Beach County Food Bank
	Consider opportunities to partner with ride-share service providers to deliver meals	# agencies offering and implementing a pantry grocery delivery program	 United Way of Palm Beach County/Hunger Relief Plan

Activities	Key action steps	Measures	Key partners
Increase access to affordable, healthy fruits and vegetables	Promote food access programs to increase the number of facilities participating in food access programs and farmer's markets and outlets that accept SNAP (SNAP, WIC, childcare food programs) by distributing user-friendly guides, identifying barriers to participation in the Special Supplemental Nutrition Program for Women, Infants, and Children (WIC) and conducting relevant outreach, and by conducting targeted SNAP outreach efforts	# user-friendly guides shared with partners to distribute to residents for navigating	 Florida Department of Health in Palm Beach County Women, Infant, and Children (WIC) Program Fresh Access Bucks Program American Heart Association
	Promote federal meal programs that serve at risk communities in their communities and neighborhoods	# sites participating in CCFP and After-School Meal Program # meals served in the Mobile Summer BreakSpot Program and Summer BreakSpot	Relief Plan Palm Beach County and the Palm Beach County Commission Florida Department of Health in Palm Beach County
	Support local food pantries through the implementation of healthy procurement/donation policies .	# policies implemented	 American Heart Association United Way of Palm Beach County/Hunger Relief Plan

Strategy: Increase community-based activities, such as Let's Move, to increase options for physical activity in the community.

Increasing the proportion of residents who are physically active will reduce the risk for obesity, chronic disease, and other poor health outcomes.

National/state priorities alignment:

Florida SHIP: CD6.2

Objective: Reduce the proportion of adults who are sedentary from 25.6% in 2019 to 24.4% in 2027 (among Black residents:

Healthy People 2030: PA-01, PA-05, PA-06, PA-

09

31.4% in 2019 to 25% in 2027; among Hispanic residents: 28.6% in 2019 to 24% in 2027).

Objective: Increase the proportion of students who were physically active for at least 60 minutes on all 7 of the past 7 days (middle and high school students) from 18.1% in 2020 to 19.5% in 2027(among Black students: from 14.4% in 2020 to 16.5%; among Hispanic students: from 16% to 17.5%).

s 5%:

Activities	Key action steps	Measures	Key partners
Expand existing community campaigns promoting activity and exercise using programs such as Let's Move	Increase Let's Move activities from one month of activities (March) to a 12-month campaign	# participants	 Digital Vibez Palm Health Foundation Florida Department of Health in Palm Beach County
Promote exercise programs, especially for those who have arthritis or are at-risk for falls	Promote the YMCA exercise program Increase partnerships to implement programs at different sites and locations	# participants # participants with arthritis or at risk for falls # sites and locations	 YMCA of South Palm Beach County Area Agency on Aging Florida Department of Health in Palm Beach County Ruth and Norman Rales Jewish Family Services
	Promote the Area Agency on Aging Tai Chi Moving for Better Balance and Tai Chi for Arthritis programs Promote the Silver Sneakers exercise program for older adults	r# participants # participants	Services
	Identify and train additional volunteers to implement programs in the community	# participants	
Promote the American Heart Association Kids Heart Challenge to engage students in physical activity and educate students about keeping their hearts and	Increase participation in the challenge among elementary, middle, and high school youth	# schools participating in the challenge # students registered online	 American Heart Association School District of Palm Beach County
brains healthy and helping others		# students who were instructed in CPR/ Warning Signs of Stroke	

	of Palm Beach County adults with a personal doctor from 75 s: from 72.7% in 2019 to 78% in 2027; among Hispanic adults		National/state priorities alignment: Florida SHIP: CD3.1
2027).			Healthy People 2030: AHS-07, AHS-9, AH-01
Activities	Key action steps	Measures	Key partners
Create a social marketing campaign to promote awareness that "every resident has access to a medical home." Including information sharing related to low-to-no cost services Conduct a campaign on metabolic	Share educational materials related to low-to-no cost services	# materials shared # residents reached # events attended	 Federally Qualified Health Centers Florida Department of Health in Palm Beach County American Heart Association Palm Beach County Medical Society (Project
	Conduct seminars to improve medical-home education # seminars # residents educated # residents educated Palm Bea Committe Pediatric		, , ,
	Encourage and educate residents on seeking and obtaining primary care	# materials shared # residents reached	Pediatric Society of Palm Beach County Florida Department of Health in Palm Beach County County
Strategy: Support community-baresidents.	pronic diseases by improving quality of life, minimizing system interventions to effectively prevent and manage chronic contents to effectively prevent and manage chronic companies to be the practices.	onic diseases, such as Chronic	Disease Self-Management programs for
If individuals living with chronic dis see a decrease in the rate of prevenues. Objective: Reduce hospitalizations	ease have access to the food, treatment, and self-managementable hospitalizations from or associated with chronic diseases from diabetes or with diabetes from 1,713 per 100,000 (202 n 2027; Hispanic: 1,768.2 in 2020 to 1673.8 in 2027).	ses.	National/state priorities alignment: Florida SHIP: CD2.4, CD4.2 Healthy People 2030: 0A-05; HDS-09; HDS-02; 7.HDS-03

Objective: Reduce age-adjusted <u>coronary heart disease</u> hospitalizations from 175.1 per 100,000 (2020) to 122.1 per 100,000 in 2027. (Black: 171.7 in 2020 to 139.6 in 2027; Hispanic: 146.4 in 2020 to 108.4 in 2027; NH: 176.9 in 2020 to 128.3 in 2027).

Objective: Reduce hospitalizations from <u>stroke</u> from 176.0 per 100,000 (2020) to 160.5 per 100,000 in 2027. (Black: 305.0 in 2020 to 227.5 in 2027; Hispanic: 121.2 in 2020 to 95.1 in 2027; NH: 181.5 in 2020 to 146.9 in 2027).

If individuals living with chronic disease engage in chronic disease self-management, their quality of life and health outcomes will improve.

Objective: Increase the proportion of adults with diabetes who have ever had diabetes self-management education from 69.7% in 2019 to 76.4% in 2027.

National/state priorities alignment:

Florida SHIP: CD 4.1

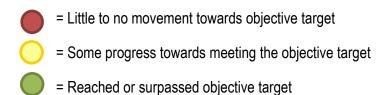
Healthy People 2030: D-06

		1	
Activities	Key action steps	Measures	Key partners
Provide Chronic Disease Self-	3 1 3	# trained	 Lake Okeechobee Rural Health Network
Management programs for	among residents living with chronic disease and family		 Diabetes Coalition of Palm Beach County
residents that include educational	caregivers	# trainings	 Area Agency on Aging
opportunities and			 Area hospitals
guides/resources			Caridad Center
			 YMCA of South Palm Beach County
			Florida Department of Health in Palm Beach
			County
			Health Council of Southeast Florida
Increase chronic disease	Promote the Diabetes Coalition chronic disease screening,	# trained	Diabetes Coalition of Palm Beach County
screenings county-wide	prevention and self-management education services among		Florida Department of Health in Palm Beach
	residents with chronic disease and family caregivers	# trainings	County
			 Area hospitals
			Caridad Center
5 5	Promote the blood pressure self-monitoring program	# programs conducted	 YMCA of South Palm Beach County
pressure self-monitoring program			 Florida Department of Health in Palm Beach
		# residents engaged	County
			 Area hospitals
			Caridad Center

Activities	Key action steps	Measures	Key partners
Increase trainers for Chronic Disease Prevention and Self- Management programs and other related programs	Conduct Train the Trainers for programs such as Chronic Disease Self-Management and Prevention American Heart Association's Healthy for Life 20 by	# trainers trained	Area Agency on AgingAmerican Heart AssociationCaridad Center
	Provide culturally adapted health care trainings for providers to increase cultural competency and understanding	# trained	 Federally Qualified Health Centers/Free clinics Area hospitals Palm Beach County Medical Society Health Care District of Palm Beach County Florida Department of Health in Palm Beach County Caridad Center Florida Department of Health in Palm Beach County
	Provide education and information to providers related to chronic disease management best practices	# providers engaged	 Florida Department of Health in Palm Beach County American Heart Association
	Promote and assist in implementing provider policy, system, and environment changes focused on ensuring chronic disease management best practices are followed	# clinical PSEs achieved	 Federally Qualified Health Centers Caridad Center Community Health Center of West Palm Beach

Priority Area 1: Chronic Disease Self-Management- Objectives and Activities Progress Tracking

The following sections of this report highlight progress toward achieving priority area objectives. Status indicators are as follows:

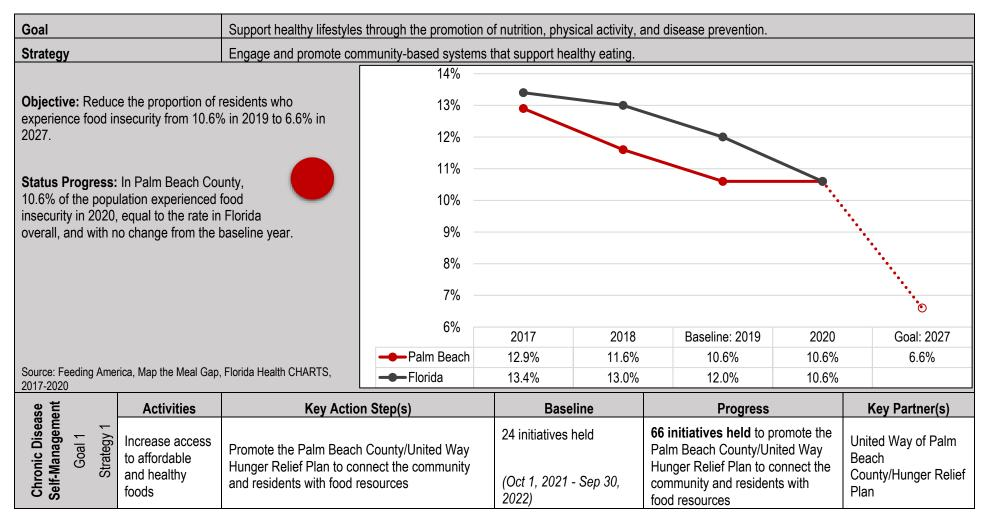


Goal 1: Support Healthy Lifestyles through the Promotion of Nutrition, Physical Activity, and Disease Prevention

Strategy 1: Engage and Promote Community-Based Systems That Support Healthy Eating

The table below shows the Palm Beach County Community Health Advisory Council's progress toward implementing Chronic Disease Self-Management activities under the first strategy of Goal One. The activities and key action steps are listed, along with the baseline and updated process measures to track implementation progress.

Table 1: Priority Area 1 - Goal 1 - Strategy 1



		Activities	Key Action Step(s)	Baseline	Progress	Key Partner(s)
			Promote the UF/IFAS Extension Program resources and services	21,221 residents	16,684 residents learned about UF/IFAS services	UF/IFAS Extension Program
			Promote the school district expanded food programs by identifying and meeting the schools' needs for existing weekend backpack and pantry programs, High School reengineering initiatives, middle and elementary school Re-Think Campaigns, food pantries, and Community Eligibility Provisions (CEP)	18 sites served	18 sites served by Palm Beach County School Food Services Department for High School Reengineering initiative and the Re-Think Campaign for middle and elementary schools	School District of Palm Beach County
Management	_			62,220 meals (Oct 1, 2021 - Sep 30, 2022)	148,981 meals were served to seniors (age 60+) in a congregate setting	
Chronic Disease Self-Management	Goal 1 Strategy 1	Increase access to affordable and healthy foods (Cont'd)	able hy ont'd)	1,048 senior participants (Oct 1, 2021 - Sep 30, 2022)	3,483 senior citizens participated in congregate meals/soup kitchens	United Way of Palm
			Identify areas of need and funding opportunities to increase senior home-delivery meals/Congregate meals through the use of volunteers	4,198 senior participants (Oct 1, 2021 - Sep 30, 2022)	5,490 unduplicated senior citizens participated in homedelivered meals/Meals on Wheels	Beach County/Hunger Relief Plan
				802,935 home-delivered/Meals on Wheels meals were delivered		
				305 volunteers	404 unduplicated senior hunger volunteers	

		Activities	Key Action Step(s)	Baseline	Progress	Key Partner(s)
Chronic Disease Self-Management			Monitor food bank progress with kitchen expansion and food processing facilities and ability to deliver meals to seniors (year-round)	5 kitchens and processing facilities	5 kitchens and processing facilities	
				0 meals delivered	The kitchen processing facility is under construction to begin tracking meals delivered to seniors (year-round) and students (summer and after-school) from kitchen expansions	United Way of Palm Beach County/Hunger Relief Plan
			Consider opportunities to partner with ride-share service providers to deliver meals	14 agencies (Oct 1, 2021 - Sep 30, 2022)	14 agencies offered and implemented a pantry grocery delivery program	United Way of Palm Beach County/Hunger Relief Plan
	Goal 1 Strategy 1	Increase access to affordable and healthy foods (Cont'd)	ordable and althy foods	25 partner agencies, 0 events	3 partner agencies were provided with user-friendly guides to distribute to residents for navigating SNAP/EBT and Fresh Access Bucks Programs, and guides were handed out at 3 events	American Heart Association (AHA)
			number of facilities participating in food access programs and farmer's markets and outlets that accept SNAP (SNAP, WIC, childcare food programs) by distributing user-friendly guides, identifying barriers to participation in the Special Supplemental Nutrition Program for Women, Infants, and Children (WIC) and conducting	3 farmer's markets	7 farmer's markets, 781 SNAP retailers, & 5 FAB retailers that accept SNAP and Fresh Access Bucks (FAB)	American Heart Association (AHA) United Way of Palm Beach County/Hunger Relief Plan
			relevant outreach, and by conducting targeted SNAP outreach efforts		86 WIC outreach events and efforts held related to promoting food access programs to increase the number of facilities practicing in food access programs and farmers markets and outlets that accept SNAP	Women, Infant, and Children (WIC) Program

			Activities	Key Action Step(s)	Baseline	Progress	Key Partner(s)
	Onronne Disease Sen-Management	Goal 1 Strategy 1	Increase access to affordable and healthy foods (Cont'd)	Promote federal meal programs that serve atrisk communities in their communities and neighborhoods	283 sites participated in CCFP, and 214 sites participated in AMP (Oct 1, 2021 - Sep 30, 2022)	178 sites participated in the Child Care Food Program (CCFP), and 189 sites participated in the After- School Meal Program (AMP)	United Way of Palm Beach County/Hunger Relief Plan
Chronie				Support local food pantries through the implementation of healthy procurement/donation policies.	734,922 meals served	796,566 meals served in the Mobile Summer BreakSpot and Summer BreakSpot	American Heart Association (AHA)

Goal 1: Support Healthy Lifestyles through the Promotion of Nutrition, Physical Activity, and Disease Prevention

Strategy 2: Increase Community-Based Activities, Such as Let's Move, to Increase Options for Physical Activity in the Community

The table below shows the Palm Beach County Community Health Advisory Council's progress toward implementing Chronic Disease Self-Management activities under the second strategy of goal one. The activities and key action steps are listed, along with the baseline and updated process measures to track implementation progress.

Table 2: Priority Area 1 - Goal 1 - Strategy 2

Goal	Support healthy lifestyles through the promotion of nutrition, physical activity, and disease prevention
Strategy	Increase community-based activities, such as Let's Move, to increase options for physical activity in the community

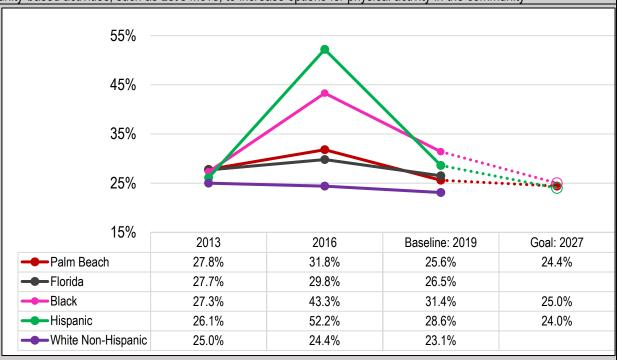
Objective: Reduce the proportion of adults who are sedentary from 25.6% in 2019 to 24.4% in 2027.

Among Black residents: from 31.4% in 2019 to 25% in 2027.

Among Hispanic residents: from 28.6% in 2019 to 24% in 2027.

Status Progress: In Palm Beach County, the proportion of adults who were sedentary decreased from 2016 to 2019, though the proportion was 1.4 times higher among Black residents. At the time of report publication, new data was not yet available for this indicator.

Source: Florida Behavioral Risk Factor Surveillance System telephone survey conducted by the Centers for Disease Control and Prevention (CDC) and Florida Department of Health Division of Community Health Promotion, 2013-2019



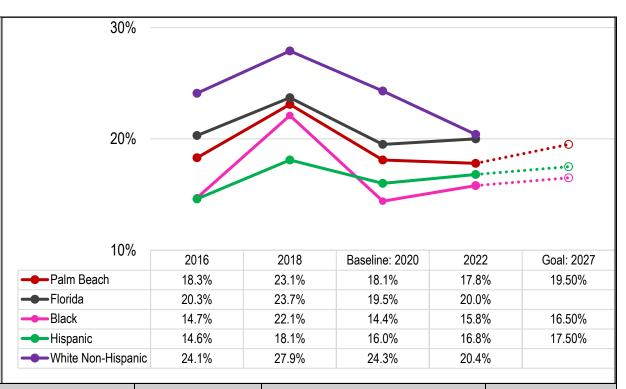
Objective: Increase the proportion of students who were physically active for at least 60 minutes on all 7 of the past 7 days (middle and high school students) from 18.1% in 2020 to 19.5% in 2027.

Among Black students: from 14.4% in 2020 to 16.5% in 2027.

Among Hispanic students: from 16% to 17.5% in 2027

Status Progress: In 2022, the proportion of Palm Beach County students overall who met this level of physical activity decreased to 17.8%, increased to 15.8% among Black students, and increased to 16.8% among Hispanic students.

Source: Florida Department of Health, Division of Community Health Promotion, Florida Youth Tobacco Survey (FYTS), 2016-2021



			Activities	Key Action Steps	Baseline	Progress	Key Partners
If-Management	_	, y 2	Expand existing community campaigns promoting activity and exercise using programs such as Let's Move	Increase Let's Move activities from one month of activities (March) to a 12-month campaign	Not applicable	31 events hosted with more than 30,000 individuals served, and over 103,487,227 minutes of activity logged	Palm Health Foundation
Chronic Disease Self-Management	Goal 1	Strategy	Promote exercise programs, especially for	Promote the YMCA exercise program	40 participants	86 participants (46 with Arthritis) in the YMCA exercise programs	YMCA of South Palm Beach County
			those who have arthritis or are at-risk for falls	Increase partnerships to implement programs at different sites and locations	3 sites	5 YMCA sites and locations that implement community health programs	,

				Activities	Key Action Steps	Baseline	Progress	Key Partners	
			Strategy 2	Promote exercise programs, especially for those who have arthritis or are at-risk for falls (Cont'd)	Promote the Area Agency on Aging Tai Chi Moving for Better Balance and Tai Chi for Arthritis programs	32 participants	61 participants in the Area Agency on Aging Tai Chi Moving for Better Balance and Tai Chi for Arthritis programs	Area Agency on Aging	
	anagement				Promote the Silver Sneakers exercise program for older adults	1614 participants	518 unduplicated participants in the Silver Sneakers Exercise program for older adults	Ruth and Norman Rales Jewish Family Services	
	Chronic Disease Self-Management	Goal 1			Identify and train additional volunteers to implement programs in the community	8 volunteers	205 volunteers implementing programs in the community	Area Agency on Aging	
	Chronic D			H	Promote the American Heart Association Kids Heart Challenge to		104 schools participating	105 schools participating in the challenge	
				engage students in physical activity and educate students about	Increase participation in the challenge among elementary, middle, and high school youth	5,510 students registered	5,879 students registered to participate in the challenge	American Heart Association	
				keeping their hearts and brains healthy and helping others		357 students instructed	567 students instructed in CPR/Warning Signs of Stroke		

Goal 1: Support Healthy Lifestyles through the Promotion of Nutrition, Physical Activity, and Disease Prevention

survey conducted by the Centers for Disease Control and Prevention (CDC) and Florida Department of Health Division of Community Health Promotion., 2013-2019

Strategy 3: Promote Awareness of Low-to-No Cost Services

The table below shows the Palm Beach County Community Health Advisory Council's progress toward implementing Chronic Disease Self-Management activities under the third strategy of goal one. The activities and key action steps are listed, along with the baseline and updated process measures to track implementation progress.

Table 3: Priority Area 1 - Goal 1 - Strategy 3

Goal	Support healthy lifestyles through the promotion of nutrition, physical activity, and disease prevention						
Strategy	Promote awareness of low-to-no cos	Promote awareness of low-to-no cost services					
Objective: Increase the proportion of Palm adults with a personal doctor from 75.6% in 2027. Among Non-Hispanic Black adults: from 78% in 2027 Among Hispanic adults: from 61.3% in 20 2027	Beach County 2019 to 80% in 72.7% in 2019 to	85% 75% 65%			······••••••••••••••••••••••••••••••••		
Status Progress: In 2019, 75.6% of adults of Palm Beach County had a personal doctor.	in O	45%					
Hispanic adults were 1.3 times less likely to	have a personal	2013	2016	Baseline: 2019	Goal: 2027		
doctor than non-Hispanic White adults. At th		n 77.4%	74.0%	75.6%	80.0%		
oublication, new data is not yet available for	this indicator. ——Florida	73.2%	72.0%	72.0%			
	── Black	69.5%	76.7%	72.7%	78.0%		
	Hispanic	66.1%	54.3%	61.3%	73.0%		
	White Non-	Hispanic 84.6%	80.2%	81.8%			

				Activities	Key Action Steps	Baseline	Progress	Key Partners
						4 materials, 45 events attended	5 materials shared related to low-to-no cost services, 19 events attended	Caridad Center Palm Beach Civic
				Create a social marketing campaign to	Share educational materials related to low-to-no cost services	9,249 residents	6,632 residents who were provided	Assoc Health Committee
				promote awareness that "every resident has access to a medical		reached	with educational materials related to low-to-no-cost services	Palm Beach County Medical Society
	gement			home." Including information sharing related to low-to-no cost	Conduct seminars to improve medical-	0 seminars held	1 seminar held to improve medical- home education	Palm Beach Civic
	Self-Manaç	Goal 1	Strategy 3	services	home education	0 residents educated	130 live guests educated through seminars intended to improve medical-home education	Assoc Health Committee
Chronic Disease Self-Management	Chronic Disease	ÖÖ		Conduct a campaign on metabolic syndrome,		3 materials shared	5 materials shared related to metabolic syndrome to encourage and educate residents on seeking and obtaining primary care	Caridad Center
			which includes encouraging people to seek primary care and attend visits	ch includes Encourage and educate residents on seeking and obtaining primary care sprimary care	8,649 residents reached	6,894 residents reached with materials related to metabolic syndrome	Palm Beach Civic Assoc Health Committee	

Goal 2: Reduce the Burden of Chronic Diseases by Improving Quality of Life, Minimizing Symptoms, and Preventing Unnecessary Hospitalizations

Strategy 1: Support Community-Based Interventions to Effectively Prevent and Manage Chronic Diseases, such as Chronic Disease Self-Management Programs for Residents, and Strategy 2: Support System-Level Interventions to Effectively Prevent and Manage Chronic Diseases, such as Culturally Adapted Health Care and Federally Qualified Health Center (FQHC) Chronic Disease Management Best Practices

The table below shows the Palm Beach County Community Health Advisory Council's progress toward implementing the Chronic Disease Self-Management strategies under goal two. The activities and key action steps are listed, along with the baseline and updated process measures to track implementation progress.

Table 4: Priority Area 1 - Goal 2 - Strategies 1 and 2

Goal	hospitalizations.								
Chrotonica	Support community-based interventions to effectively prevent and manage chronic diseases, such as Chronic Disease Self-Management programs for residents.								
Strategies		Support system-level interventions to effectively prevent and manage chronic diseases, such as culturally adapted health care and Federally Qualified Health Center (FQHC) chronic disease management best practices.							
Objective: Reduce hospitalizations from diab	etes or with	4,000 —							
diabetes from a rate of 1,713 per 100,000 (20 1,695.0 per 100,000 by 2027.	20) to a rate of	3,500 —					******		
Among Black residents: from 3,287.4 in 2020 to 3214.8 in 2027		3,000 —							
Among Hispanic residents: from 1,768.2 in 2020 to 1673.8 in 2027		2,500 —	•	-		—			
		2,000 —	•				•••••		
Status Update: In 2021, the age-adjusted rat		1,500 —							
of hospitalizations from diabetes was 1,807.0 in Palm Beach County. Glaring disparities we		1,000 —							
seen by race, with Black residents hospitalize		1,000	2018	2019	Baseline: 2020	2021	Goal: 2027		
the rate of White residents. Data was not reported for		Palm Beach	1,813.9	1,845.8	1,713.0	1,807.0	1,695.0		
Hispanic residents in 2021.		Florida	2,310.2	2,314.2	2,160.3	2,258.3			
	Black	3,444.2	3,613.3	3,287.4	3,473.4	3,214.8			
Source: Florida Agency for Health Care Administration ((AHCA), 2018-2021	Hispanic	1,855.0	1,885.6	1,768.2		1,673.8		
		White Non-Hispanic	1,372.4	1,373.1	1,247.7	1,297.3			

Objective: Reduce the age-adjusted coronary heart disease hospitalization rate from 175.1 per 100,000 (2020) to 122.1 per 100,000 in 2027.

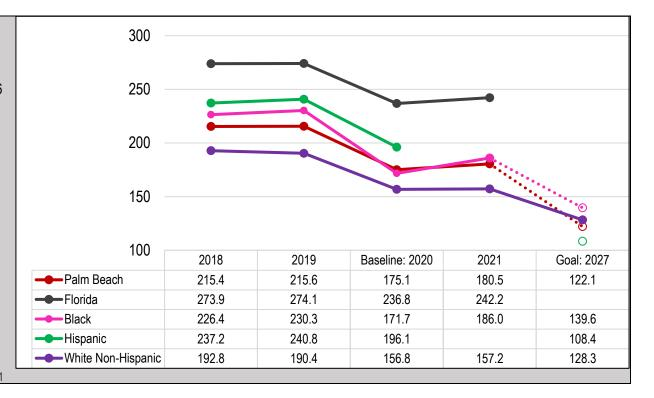
Among Black residents: from 171.7 in 2020 to 139.6 in 2027

Among Hispanic residents: from 146.4 in 2020 to 108.4 in 2027

Among Non-Hispanic residents: from 176.9 in 2020 to 128.3 in 2027

Status Update: In 2021, the age-adjusted rate of hospitalizations from coronary heart disease increased to 180.5 per 100,000 population in Palm Beach County. Among Black residents the rate increased to 186.0 and Among Non-Hispanic residents the rate decreased to 157.2 per 100,000 population. Data was not reported for Hispanic residents in 2021.

Source: Florida Agency for Health Care Administration (AHCA), 2018-2021



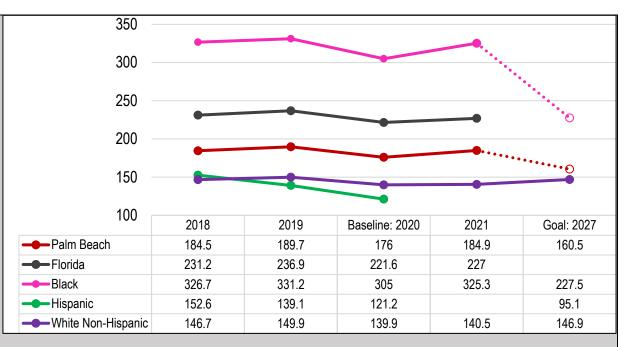
Objective: Reduce hospitalizations from stroke from 176.0 per 100,000 (2020) to 160.5 per 100,000 in 2027.

Among Black residents from 305.0 in 2020 to 227.5 in 2027

Among Hispanic residents from 121.2 in 2020 to 95.1 in 2027

Among Non-Hispanic residents: from 181.5 in 2020 to 146.9 in 2027

Status Update: In 2021, the age-adjusted rate of hospitalizations from stroke increased to 184.9 in Palm Beach County. A 6.7% increase in hospitalizations was reported for Black residents, and a 19.1% decrease was reported for non-Hispanic residents from 2020 to 2021. Data was not reported for Hispanic residents in 2021.

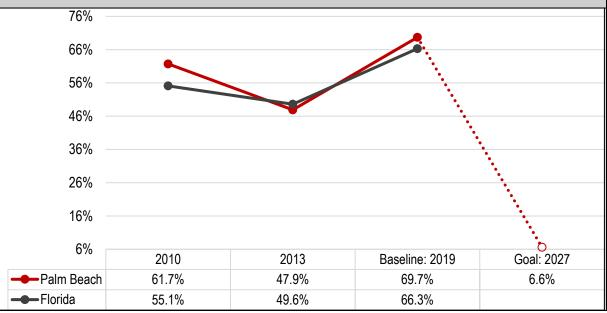


Source: Florida Agency for Health Care Administration (AHCA), 2018-2021

Objective: Increase the proportion of adults with diabetes who have ever had diabetes self-management education from 69.7% in 2019 to 76.4% in 2027.

Status Update: In 2019, 69.7% of adults with diabetes in Palm Beach County had diabetes self-management education, slightly higher than in Florida overall. At the time of report publication, new data is not yet available for this indicator.

Source: Florida Behavioral Risk Factor Surveillance System telephone survey conducted by the Centers for Disease Control and Prevention (CDC) and Florida Department of Health Division of Community Health Promotion., 2010-2019



		Activities	Key Action Steps	Baseline	Progress	Key Partners
		Provide Chronic Disease Self-Management	Promote Chronic Disease Self-	3,321 participants trained	4,052 participants trained in Chronic Disease Self-Management	Area Agency on Aging (AAA) Caridad Center
		programs for residents that include educational	Management programs among residents living with chronic disease			Diabetes Coalition
		opportunities and guides/resources	and family caregivers	1,263 trainings held	2,375 trainings held for Chronic Disease Self-Management	Lake Okeechobee Rural Health Network (LORHN)
ement		Increase chronic disease screenings county-wide	Promote the Diabetes Coalition chronic disease screening, prevention and self-management education services among residents with chronic disease and family caregivers	3,328 participants trained	1,059 participants trained through Diabetes Coalition chronic disease screening, prevention and self- management education	Diabetes Coalition
Chronic Disease Self-Management	Strategies 1-2			1,263 trainings	394 trainings through the Diabetes Coalition chronic disease screening, prevention and self-management education	
ic Diseas	Strat	i wiin ninnn niaeeilla eall- i	Promote the blood pressure self- monitoring program	7 programs	13 programs conducted for blood pressure self-monitoring	YMCA of South Palm Beach County
Chron				150 residents engaged	375 residents engaged in blood pressure self-monitoring programs	Caridad Center
		Increase trainers for Chronic Disease Prevention and Self- Management programs and other related programs	Conduct Train the Trainers for programs such as Chronic Disease Self-Management and Prevention American Heart Association's Healthy for Life 20 by 20	37 new trainers	41 new trainers trained for Chronic Disease Prevention and Self-Management programs and other related programs through Train-the-Trainer programs	Area Agency on Aging (AAA) American Heart Association (AHA)
		Conduct culturally adapted health care training for providers	Provide culturally adapted health care trainings for providers to increase cultural competency and understanding	144 providers trained	34 providers trained in culturally adapted health care trainings to increase cultural competency and understanding	Caridad Center Palm Beach County Medical Society (PBCMS)

nent			Activities	Key Action Steps	Baseline	Progress	Key Partners
Self-Managen	Goal 2	ies 1-2	Engage providers, including Federally Qualified Health Centers	Provide education and information to providers related to chronic disease management best practices	63+ providers engaged	140 providers were engaged in education related to chronic disease management best practices	Caridad Center
Chronic Disease	හි	Strategies	and free clinics, to meet chronic disease management best practices	Promote and assist in implementing provider policy, system, and environment changes focused on ensuring chronic disease management best practices are followed	3 clinical PSEs	2 clinical PSEs achieved to promote and assist in implementing provider policy, system, and environmental changes focused on ensuring chronic disease management best practices are followed	American Heart Association (AHA)

Culturally Adapted Health Care

Culturally Adapted Health Care is a scientifically supported evidence-based strategy that is proven to lead to improved health outcomes, mental health, health-related knowledge, chronic disease management, and cancer screening. Other beneficial outcomes from this strategy include increased patient satisfaction, reduced hospital utilization, improved quality of life, improved adherence to treatment, increased tobacco cessation, improved dietary habits, improved weight status, improved patient-provider communication, improved prenatal care, and reduced drug and alcohol use. Culturally adapted care can include culturally appropriate health education programs, culturally tailored life style interventions, and culturally competent and bilingual health workers. These strategies are tailored to patients' norms, beliefs, values, language, and literacy skills. Such efforts may include matching specialists to patients by race or ethnicity, adapting patient materials to reflect culture, language, or literacy skills, offering education via community health advocates, incorporating norms about faith, food, family, or self-image into patient care, and implementing patient improvement strategies. Finally, and of high importance, this strategy is also proven to decrease disparities.⁸

Chronic Disease Self-Management Programs

Chronic Disease Self-Management (CDSM) program implementation is a scientifically supported evidence-based strategy proven to lead to improved health outcomes and quality of life, as well as increased healthy behaviors and self-efficacy for patients with chronic conditions. Other beneficial outcomes include improved mental health, chronic disease management, and care for chronic conditions, as well as reduced hospital utilization. Such programs allow patients to proactively manage health conditions and can improve patients' communication with physicians, ultimately enhancing their system of care. Educational and behavioral interventions are used to provide patients the tools and knowledge needed to actively manage their conditions. These strategies often focus on self-monitoring and medical management, decision-making, and/or adoption and maintenance of health-promoting behaviors.⁹

⁸ County Health Rankings and Roadmaps. (2020). Culturally adapted health care. Retrieved from https://www.countyhealthrankings.org/take-action-to-improve-health/what-works-for-health/strategies/culturally-adapted-health-care

⁹ County Health Rankings and Roadmaps. (2018). Chronic disease self-management (CDSM) programs. Retrieved from https://www.countyhealthrankings.org/take-action-to-improve-health/what-works-for-health/strategies/chronic-disease-self-management-cdsm-programs

Priority Area: Mental and Behavioral Health

Mental and Behavioral Health – Why Address It?

Mental health encompasses emotional, psychological, and social well-being. ¹⁰ According to the Centers for Disease Control and Prevention (CDC), 11.3% of adults report regular feelings of worry, nervousness, or anxiety and 4.5% report experiencing depression. Poor mental health is associated with a variety of negative health outcomes, including reductions in life expectancy, quality of life, and financial stability, as well as an increased risk for intentional and unintentional injury, substance misuse and other behavioral health issues. ¹¹ ¹²

In 2019, approximately 9.2% of adults in Palm Beach County reported having poor mental health on over 14 days of the past 30 days, and this proportion was higher among White (10.7%) and Black (9.6%) residents. Turthermore, the rate of age-adjusted suicide deaths in the county was 13.9 per 100,000 population. This rate was 2.6 times higher among White residents compared to their Black counterparts, and 2.2 times higher among non-Hispanic residents compared to their Hispanic counterparts.

As previously mentioned, poor mental health increases one's risk for engaging in substance misuse. According to the CDC, drug overdoses continue to increase in the United States, with over 70,000 drug overdose deaths in 2019. Of those deaths, over 70% involved opioids. Opioids may include prescription opioids (i.e. oxycodone, hydrocodone, morphine, and methadone) or illicit opioids (i.e. fentanyl, heroin). While opioids are classified as painkillers, illicit use of prescription or synthetic opioids has led to worrisome trends across the country and in Palm Beach County. Locally, a stark disparity in substance use outcomes exists between the state of Florida and Palm Beach County. For instance, in Palm Beach County, the rate of age-adjusted drug poisoning deaths was 1.2 times higher and the rate of age-adjusted opioid deaths was 1.6 times higher compared to Florida in 2020.

Moreover, poor mental health and heavy substance use increases the risk of an individual engaging in abusive behaviors, but the cycle does not end there. Evidence shows that the mental anguish that domestic and intimate partner violence survivors experience causes some to cope through substance use. Widely, research has found that substance use plays a pivotal role in violent and abusive behaviors, and always worsens patterns of abuse. ¹⁸ In Palm Beach County, the rate of domestic violence offenses was 296.5 per

¹⁰ Centers for Disease Control and Prevention. (2022). Mental Health. Retrieved from https://www.cdc.gov/mentalhealth/index.htm

¹¹ SAMHSA. (2019). The National Survey on Drug Use and Health: 2019. Retrieved from https://www.samhsa.gov/data/sites/default/files/reports/rpt29392/Assistant-Secretary-nsduh2019 presentation/Assistant-Secretary-nsduh2019 presentation/Assistant-Secretary-nsduh2019

¹² Tulane University School of Public Health And Tropical Medicine. (2021). Understanding Mental Health As a Public Health Issue. Retrieved from https://publichealth.tulane.edu/blog/mental-health-public-health/

¹³ Florida Health CHARTS. Florida Behavioral Risk Factor Surveillance System (BRFSS), 2019

¹⁴ Florida Health CHARTS. Florida Behavioral Risk Factor Surveillance System (BRFSS), 2019

¹⁵ Florida Health CHARTS. Florida Behavioral Risk Factor Surveillance System (BRFSS), 2019

¹⁶ Centers for Disease Control and Prevention. (2022). Opioids. Retrieved from https://www.cdc.gov/opioids/index.html

¹⁷ Centers for Disease Control and Prevention. (2022). Opioid Basics. Retrieved from https://www.cdc.gov/opioids/basics/index.html

¹⁸ American Psychological Association (2022). Intimate Partner Violence. Retrieved from: https://www.apa.org/topics/physical-abuse-violence/intimate-partner

100,000 population in 2020. Of growing concern, human trafficking, which intersects in many ways with domestic violence, poor mental health, and substance use, has also exponentially increased.¹⁹

Thus, the Advisory Council selected Mental and Behavioral Health as a top priority due to the great impact on the overall wellbeing of an individual and their community. The following table shows the goals, objectives, strategies, and activities that will provide direction for the community health improvement planning efforts in the community for this priority area. The Plan also includes best practices, evidence-supported initiatives, and currently available community resources specific to this priority area.

¹⁹ UNICEF USA (2022). Domestic Violence and Human Trafficking. Retrieved from: https://www.unicefusa.org/stories/domestic-violence-and-human-trafficking/33601

Figure 23: Mental and Behavioral Health Priority Area Goals, Strategies, Objectives, and Activities

9	iguro 20. Montar ana Bonaviorar rioditi i monty rirod Godio, Gratogios, Giologios, ana riodividos							
	Priority Area: Mental and Behavioral Health Goal 1: Reduce the prevalence of mental and emotional disorders.							
community newsletters.	Strategy: Promote and offer resources to enhance education and awareness of mental and emotional disorders, such as MHFA training, support groups, and							
Objective : Decrease the perdays from 9.2% in 2019 to 8.	Objective: Decrease the percentage of adult residents who had poor mental health on 14 or more of the past 30 days from 9.2% in 2019 to 8.1% in 2027. (10.7% NH White in 2019 to 6.2% in 2027; 9.6% NH Black in 2019 to 5.6%; 5.7% Hispanic in 2019 to 2.9% in 2027) National/state priorities alignment: Florida SHIP: MW1.2 Heathy People 2030: Goal – Improve mental health							
	to counseling and mental health services for uninsured or undeess treatment by 5% from 12,985 in FY 2020/2021 to 13,634 in		National/state priorities alignment: Florida SHIP: Goal MW1 Heathy People 2030: MHMD-04; MHMD-05; MHMD-R01					
	centage of children receiving mental health treatment services to 7.0 per 1,000 population aged 1-5 in 2027.		National/state priorities alignment: Florida SHIP: MW2.3 Heathy People 2030: MHMD03; EMC-D06					
Activities	Key action steps	Measures	Key partners					
Increase the number of evidence-based mental health centered trainings offered to the community (i.e. Mental Health First Aid, Trauma-Informed Care, PACEs, etc.)	Promote available trainings such as: • Mental Health First Aid (MHFA) trainings via "Mental Health Minis" trainings • Youth MHFA mini-trainings led by youth for youth • Positive and Adverse Childhood Experiences (PACEs) • Trauma-Informed Care • Mental Health workshops for parents, teachers, and childcare staff	# trainings # trained	 Florida Department of Health in Palm Beach County Alpert Jewish Family Services (MHFA) Catholic Charities (MHFA) National Alliance on Mental Illness in Palm Beach County (MFA – Integrated Resiliency Training) Palm Beach County Behavioral Health Coalition (mini MHFA courses) Center for Child Counseling (PACEs, TIC, Mental Health Workshops) BeWellPBC (youth mini MHFA trainings) Palm Beach County Youth Services Palm Beach County Medical Society 					

Activities	Key action steps	Measures	Key partners
Develop and promote more messaging focused on mental and behavioral health resources		# people reached through each item	 Florida Department of Health in Palm Beach County BeWellPBC National Alliance on Mental Illness in Palm Beach County Palm Beach County Behavioral Health Coalition Palm Health Foundation Health Care District of Palm Beach County Boca Raton's Promise Mental Health America of the Palm Beaches Birth to 22 Provider Network Center for Child Counseling 211 Palm Beach Treasure Coast
Enhance support for family and care-givers	Promote mental health support groups, such as those offered by the National Alliance on Mental Illness in Palm Beach County Promote Area Agency on Aging senior and caregiver support groups, as well as free counseling for seniors Increase engagement in the AACY Caregiving Youth Project to support children by expanding to additional schools Promote the Children's Services Council Psychoeducational support groups for children, teens, and families	# of support groups held	 National Alliance on Mental Illness in Palm Beach County Palm Beach County Youth Services Area Agency on Aging Center for Child Counseling Healthier Boynton Beach 211 Palm Beach and Treasure Coast Children's Services Council BeWellPBC Healthier Boynton Beach Florida Department of Health in Palm Beach County
	Promote support for caregivers through the Countywide Caregiver's Club, the 211 Palm Beach County Treasure Coast Caregiver Support project for caregivers over the age of 18 years, and the 211 Palm Beach County Treasure Coast Sunshine Calls program	# participants # caregivers # residents receiving a daily Sunshine call	Caridad Center

Activities	Key action steps	Measures	Key partners
Promote resources for physicians related to mental health and substance use disorders Expand the integration of behavioral health through	Promote SBIRT and other screening tools such as MAST Engage additional providers and practices in the Palm Beach County Community Health Advisory Council Raise awareness related to integration of behavioral health into primary care settings among providers through the promotion of universal mental health screenings followed by linkages to needed care/resources at primary care appointments. Focus efforts on Pediatric Integrated Care policy work and training/resource opportunities Promote pediatric integration by providing mental health	# trained # providers and practices engaged in the Advisory Council # policies developed related to pediatric integrated care # screened for mental	 Palm Beach County Behavioral Health Coalition Palm Health Foundation BeWell PBC Mental Health America of the Palm Beaches Palm Beach County Medical Society Palm Beach Pediatrics Center for Child Counseling 211 Palm Beach County Treasure Coast Center for Child Counseling Florida Department of Health in Palm Beach County
	education, crisis intervention, support groups, and therapy that is integrated into pediatric offices and concurrent with school and community support of mental and emotional disorders.	# mental health consultations	

Strategy: Develop and distribute resources for the medical community to encourage and enhance early diagnosis and linkages to care.

While we understand that hospitalizations are an important entry point for care, we recognize that appropriate and timely interventions can reduce hospitalization rates from crisis situations and enhance quality of life for residents	National/state priorities alignment: Florida SHIP: MW1.1
in need of care.	Healthy People 2030: Goal – Improve mental health
Objective : Decrease the age-adjusted rate of hospitalizations from mental disorders from 999.2 per 100,000 in 2020 to 985.0 in 2027.	
Objective : Decrease the age-adjusted rate of emergency department visits from mental disorders from 975.8 per 100,00 population in 20202 to 965.0 in 2027.	
Objective : Reduce non-fatal intentional self-harm injury hospitalizations from 29.9 per 100,000 in 2020 to 22.5 in 2027.	National/state priorities alignment: Florida SHIP: MW4.1 Healthy People 2030: IVP-19
	National/state priorities alignment: Florida SHIP: MW 4.2, MW 4.3, ISV 1.4 Healthy People 2030: MHMD-01

Activities	Key action steps	Measures	Key partners
Provide educational	Develop and disseminate provider resources, such as	# providers who	Palm Beach County Medical Society
materials for providers	decision trees	receive resources	Florida Department of Health in Palm Beach County
community members		# funding opportunities identified	Ruth & Norman Rales Jewish Family Services, Inc.
Promote initiatives to reduce suicide	Promote the Zero Suicide initiative among providers	# providers who receive information	 Florida Department of Health in Palm Beach County Southeast Florida Behavioral Health Network
	''	# suicide related calls in Palm Beach County	 Primary Care and Emergency Medical Providers 211 Palm Beach County Treasure Coast
Goal 3: Reduce the prevale	ence of substance use disorders and drug overdoses.		
	es for support system members, community members, and residents to needed resources.	d those engaging in su	abstance use to enhance community conversations around
Objective: Reduce the prop 2027.	ortion of residents who engage in illicit drug use from 11.77% in	2020 to 11.00% in	National/state priorities alignment: Florida SHIP: MW3.5 Healthy People 2030: SU-01, SU-05, SU-07
	, , , , , , , , , , , , , , , , , , ,	Measures	Key partners
Promote training to increase education and understanding among family members, caregivers, and support networks	Promote CRAFT (Community Reinforcement and Family Training)	# trainings # trained	 Palm Beach County Behavioral Health Coalition Palm Beach County Community Services Substance Use Steering Committee

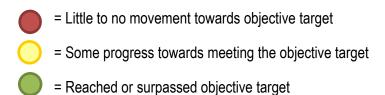
Increase PACE's training opportunities to build resiliency in the community	Provide PACEs training to increase protective factors and social supports	# trainings # trained	 Center for Child Counseling Palm Beach County Youth Services Palm Beach County Community Services Behavioral Health and Substance Use Disorder Steering Committee
Engage the community in mental health conversation and action	Provide residents with education and information in the form of: Newsletters Birth to 22 "Community Conversations" Conversations in community settings, such as faith-based groups	# newsletters # promotional materials/resources distributed # group meetings	 Palm Health Foundation BeWellPBC Palm Beach County Community Services Behavioral Health and Substance Use Disorder Steering Committee Birth to 22 Provider Network 211 Palm Beach County Treasure Coast Florida Department of Health in Palm Beach County
Increase awareness of supportive services	 Promote accessible services, including: The Hub Rebel Recovery National Alliance on Mental Illness in Palm Beach County support groups BeWellPBC AA meetings Drop-in programs peer recovery support specialists Congregate meals for seniors with Area Agency on Aging Center for Child Counseling Psychoeducational Support Groups for children, teens, parents, and Caregivers 	# reached with promotion efforts	 Southeast Florida Behavioral Health Network Area Agency on Aging Palm Health Foundation Healthier Together National Alliance on Mental Illness in PBC PBC Behavioral Health Coalition BeWellPBC The Hub Rebel Recovery Mental Health America of the Palm Beaches PBC Community Services Behavioral Health and Substance Use Disorder Steering Committee Center for Child Counseling Florida Department of Health in Palm Beach County Caridad Center

Goal 4: Reduce the burder	of substance use disorders and drug overdoses					
Strategy: Increase partnerships and training related to drug misuse across the community and healthcare system						
	sponses to drug overdoses among Palm Beach County reside	National/state priorities alignment: Florida SHIP: MW3.4 Healthy People 2030: SU-03				
Objective: Reduce non-fata 3,141 in 2020 to 2,950 in 20	I <u>overdose emergency department visits</u> among Palm Beach 27.	National/state priorities alignment: Florida SHIP: MW3.4 Healthy People 2030: SU-03; MPS-02; SU-D04				
Objective: Reduce non-fata 1,736.1 in 2027.	I <u>overdose hospitalizations</u> among Palm Beach County reside	National/state priorities alignment: Florida SHIP: MW3.4 Healthy People 2030: SU-03				
	adjusted rate of drug <u>overdose deaths</u> among Palm Beach Co 0.1 per 100,000 population in 2027.	National/state priorities alignment: Florida SHIP: MW3.4 Healthy People 2030: SU-03				
Objective: Reduce the age-100,000 population in 2020	adjusted death rate from <u>opioid overdoses</u> in Palm Beach Co to 39.0 in 2027.	National/state priorities alignment: Florida SHIP: MW3.4 Healthy People 2030: IVP-20				
Activities	Key action steps	Measures	Key partners			
Increase entity collaboration to conduct trainings for healthcare providers on key drug issues	Increase:	# partners # trainings	 Florida Department of Health in Palm Beach County Health Council of Southeast Florida Palm Beach County Community Services Behavioral Health and Substance Use Disorder Steering Committee Rebel Recovery T. Leroy Jefferson Medical Society 			
Increase education related to drug misuse for school age youth and their parents	Conduct youth school-based education for drug misuse	# of trainings # children and adults trained	 Florida Department of Health in Palm Beach County Living Skills in the Schools Palm Beach County Behavioral Health Coalition Rebel Recovery Hanley Center Southeast Florida Behavioral Health Network School District of Palm Beach County 			
Narcan distribution events	Promote Narcan distribution events within the county	# Narcan kits distributed	 Hanley Center Health Care District of Palm Beach County Federally Qualified Health Centers Rebel Recovery 			

Cool E. Doduco the consul	anne of demonstrational and burners trafficking the second	out Dalm Danah Caum	4.
	ence of domestic violence and human trafficking throughor participation on coalitions involved in addressing human		
	. ,	J J	
Objective: Join State efforts 1,981 in 2027.	s to increase the number of victims identified in Florida by 5% f	National/state priorities alignment: Florida SHIP: ISV3.1, ISV3.2 Healthy People 2030: IVP-D05; IVP-18; IVP-17	
Objective: Join State efforts 2027.	s to reduce the number of sex trafficking cases in Florida from 8	896 in 2019 to 800 in	
Activities	Key Action Steps	Measures	Key Partners
	Increase engagement on South Florida Human Trafficking Taskforce Increase engagement on Human Trafficking Coalition of the Palm Beaches	# partners newly engaged	 Florida Department of Health in Palm Beach County South Florida Human Trafficking Taskforce Human Trafficking Coalition of the Palm Beaches Palm Beach Human Trafficking Taskforce
Strategy: Increase partner	Increase engagement on Palm Beach HT Task Force r engagement coalitions involved in addressing domestic a	and intimate partner v	iolence in Palm Beach County.
Objective: By 2027, reduce 270 per 100,000 population	the rate of domestic violence offenses from 296.5 per 100,000 .	National/state priorities alignment: Florida SHIP: ISV 3.5 Healthy People 2030: IVP-D05; IVP-18; IVP-17	
Activities	Key Action Steps	Measures	Key Partners
Increase awareness of services available to all persons affected by	Promote the availability of community-based services available to all residents affected by domestic violence	# reached with promotional efforts	 Florida Department of Health in Palm Beach County Palm Beach County Victim Services Palm Beach County Domestic Violence Coordinate
domestic and family violence	Promote the National Domestic Violence Hotline Increase partner participation on Annual Domestic Violence	# partners participating	 Community Response Palm Beach County Sherriff's Office Aid to Victims of Abuse (AVDA)
	Days of Action		, ,
Increase the provision of social support available to survivors	Promote Palm Beach County Domestic Violence Coordinate Community Response Sexual Assault Support Groups	# reached with promotional efforts # participants	

Priority Area 2: Mental and Behavioral Health- Objective and Activity Progress Tracking

The following sections of this report highlight progress toward achieving priority area objectives. Status indicators are as follows:



Goal 1: Reduce the Prevalence of Mental and Emotional Disorders

Strategy 1: Promote and Offer Resources to Enhance Education and Awareness of Mental and Emotional Disorders, such as MHFA Training, Support Groups, and Community Newsletters, and Strategy 2: Promote Behavioral Health Integration into Primary Care

The table below shows the Palm Beach County Community Health Advisory Council's progress toward implementing Mental and Behavioral Health Priority Area activities under the first and second strategy of goal one. The activities and key action steps are listed, along with the baseline and updated process measures to track implementation progress.

Table 5: Priority Area 2 - Goal 1 - Strategies 1 and 2

Goal	Reduce the preval	ence of mental and emot	ional disorders			
Strategies	support groups, ar	resources to enhance en and community newsletters al health integration into p	S.	ness of mental and emo	tional disorders, such a	s MHFA training,
Objective: Decrease the percentage of mental health on 14 or more of the pass the population overall in 2019 to 8.1% i residents from 9.6% in 2019 to 5.6% in among Hispanic residents: from 5.7% 2 and among non-Hispanic residents from to 6.2% in 2027	f adults who had poor t 30 days from 9.2% in n 2027, among Black 2027, 2019 to 2.9% in 2027,	16% — 14% — 12% — 10% — 8% —				····•
Status Progress: At the time of report publication, new data is not yet available this indicator.		6% — 4% — 2% —				······································
Source: Florida Behavioral Risk Factor Surveilla		0%	2013	2016	Baseline: 2019	Goal: 2027
survey conducted by the Centers for Disease Co (CDC) and Florida Department of Health Divisio		Palm Beach	9.6%	11.7%	9.2%	8.1%
Promotion, 2013-2019		Florida	12.7%	11.4%	13.8%	
		Black	13.4%	1.0%	9.6%	5.6%
		Hispanic	8.7%	10.8%	5.7%	2.9%
		Non-Hispanic	9.8%	13.9%	10.7%	6.2%

Objective: Increase access to counseling and mental health 13,800 services for uninsured or underinsured residents who have no other means to access treatment by 5% from 12,985 in FY 2020/2021 to 13,634 in FY 2026/2027. 13,500 Status Progress: At the time of report publication, new data is not yet available for this indicator. 13,200 Source: Southeast Florida Behavioral Health Network, 2022 12,900 12,600 Baseline: FY20/21 Goal: FY26/27 ─ Palm Beach 12.985 13,634

8.0 Objective: Increase the rate of children receiving mental health treatment services from 5.3 per 1,000 population aged 7.0 1-5 in 2020 to 7.0 per 1,000 population aged 1-5 in 2027. 6.0 Status Progress: In 2021, the rate of children 5.0 receiving mental health treatment services decreased to 2.2 per 1,000 population. 4.0 3.0 2.0 Source: Florida Department of Children and Families, 2018 - 2021 1.0 0.0 2018 Baseline: 2020 2019 2021 Goal: 2027 -Palm Beach 4.9 4.6 5.3 2.6 7.0 28 3.5 2.2 ----Florida 2.4 **Activities Key Action Step(s)** Baseline **Progress Key Partner(s)** Mental and Behavioral Health Alpert Jewish Family Promote available trainings, such as: Services Increase the number of Mental Health First Aid trainings via Strategy 1-2 evidence-based mental **BeWellPBC** "Mental Health Minis" trainings; Youth Goal 1 **505** evidence-based mental health health centered trainings MHFA mini-trainings led by youth for 286 trainings held Center for Child offered to the community centered trainings offered to the vouth; Positive and Adverse Childhood with 6,160 trained Counseling (CFCC) (i.e., Mental Health First community held with 15,447 trained Experiences; Trauma-Informed Care; Aid, Trauma-Informed PBC Youth Services Mental Health workshops for parents, Care, PACEs, etc.) teachers, and childcare staff. **PBC Medical Society**

	Activities	Key Action Step(s)	Baseline	Progress	Key Partner(s)
Mental and Behavioral Health Goal 1 Strategy 1-2	Develop and promote more messaging focused on mental and behavioral health services	Promote: Newsletters/ Podcasts The Well of PBC Magazine Get Your Green On Campaign Social media quick facts on mental health Mental Health Awareness Month Newspaper Op-Eds to increase awareness to broad audiences A Way of Being with Children messaging Tip sheets, videos, and workshops for parents and caregivers - Ways to Talk to Children, focusing on tough topics like suicide, war, school shootings, etc. 211 media mentions	People reached through each item: 58,763 - newsletters 0 - community events 5,124 - constant contact 1,5,33,092 - campaigns 145,678 - social media	35,414 people were reached through newsletters 2,887 people reached through Get Your Green On Campaign 5,200 people reached through community events 10,041 people reached through Constant Contact 10,800 people reached via Radio 600 people reached via materials 1,100 reached through presentations 65,000 people reached via campaigns 3,620 Social media reach	BeWellPBC NAMI PBC Beh Health Coalition Palm Health Foundation Mental Health America PBC Birth to 22 Center for Child Counseling 211 Rebel Recovery
Mental and		Promote mental health support groups, such as those offered by the National Alliance on Mental Illness in Palm Beach County	3,348 participants	2,585 participants in mental health support groups	BeWellPBC Caridad Center NAMI
	Enhance support for	Promote Area Agency on Aging senior and caregiver support groups, as well as free counseling for seniors	81 participants 50 support groups held	128 participants who received free counseling services 21 Caregiver Support Group sessions held	Area Agency on Aging
	family and care givers	Increase engagement in the AACY Caregiving Youth Project to support children by expanding to additional schools	501 participants	979 participants in AACY Caregiving Youth Project	American Association of Caregiving Youth
		Promote the Children's Services Council Psychoeducational support groups for children, teens, and families	2,150 participants	1,845 participants in the CSC Psychoeducational support groups	Children's Services Council

	Activities	Key Action Step(s)	Baseline	Progress	Key Partner(s)
Mental and Behavioral Health Goal 1 Strategy 1-2	Enhance support for family and care givers (Cont'd)	Promote support for caregivers through the Countywide Caregiver's Club, the 211 Palm Beach County Treasure Coast Caregiver Support project for caregivers over the age of 18 years, and the 211 Palm Beach County Treasure Coast Sunshine Calls program	547 residents	1,022 residents* received daily Sunshine Calls *Contains duplicate counts	211
	Promote resources for physicians related to	Promote screening tools, such as SBIRT and MAST	277 trained	55 trained in screening tools, such as SBIRT and MAST	PBC Behavioral Health Coalition HCSEF CHIP Meeting Poll Center for Child Counseling
	mental health and substance use disorders	Engage additional providers and practices in the Palm Beach County Community Health Advisory Council	0 providers or practices	18 providers or practices engaged in the PBC Community Health Advisory Council	
	Expand the integration of behavioral health through collaboration	Raise awareness related to integrating behavioral health into primary care settings among providers through the promotion of universal mental health screenings followed by linkages to needed care/resources at primary care appointments. Focus efforts on Pediatric Integrated Care policy work and training/resource opportunities	10 policies	7 policies were developed related to pediatric integrated care	
	among providers	Promote pediatric integration by providing mental health education, crisis intervention, support groups, and therapy that is integrated into pediatric offices and concurrent with school and community support	639 screened; 673 consultations held	256 were screened for mental health concerns and 302 mental health consultations were held to promote pediatric integration by providing mental health education, crisis intervention, support groups, and therapy that is integrated into pediatric offices and concurrent with school and community support	Center for Child Counseling

Goal 2: Reduce the Burden of Mental and Emotional Disorders

Strategy 1: Develop and Distribute Resources for the Medical Community to Encourage and Enhance Early Diagnosis and Linkages to Care

The table below shows the Palm Beach County Community Health Advisory Council's progress toward implementing Mental and Behavioral Health Priority Area activities under the first strategy of goal two. The activities and key action steps are listed, along with the baseline and updated process measures to track implementation progress.

Table 6: Priority Area 2 - Goal 2 - Strategy 1

Goal	Reduce the burden of r	mental and e	motional disorde	ers			
Strategy	Develop and distribute	resources fo	r the medical co	mmunity to encou	rage and enhance ea	arly diagnosis and	I linkages to care
Objective: Decrease the age-adjusted rate of hospitalizations from mental disorders from 999.2		,200.0					
100,000 in 2020 to 985.0 in 2027.		,150.0 —					
Status Progress: Age-adjusted hospitalizations from mental disorders have	1	,100.0					
decreased in Palm Beach County, falling below the overall state rate in 2021.	1	,050.0					
	1	,000.0					O
Source: Florida Agency for Health Care Administration (AHCA 2021	s), 2018 –	950.0					•••
		900.0					
		850.0					
			2018	2019	Baseline: 2020	2021	Goal: 2027
	→ Pa	alm Beach	1,072.30	1,139.20	975.8	952.3	985.0
	→ Flo	orida	1,022.10	1,026.60	956.1	976.3	

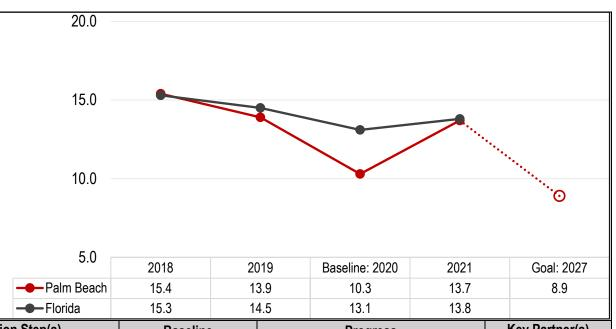
1,250.0 **Objective:** Decrease the age-adjusted rate of emergency department visits from mental disorders from 975.8 per 100,000 population in 2020 to 965.0 in 2027. Status Progress: The age-adjusted rate of 1,100.0 Emergency Department visits from mental disorders increased from 2020 to 2021 in Palm Beach County, continuing to exceed the state's rate overall. 950.0 Source: Florida Agency for Health Care Administration, 2018-2021 0.008 2018 2019 Baseline: 2020 2021 Goal: 2027 1.066.70 1.139.00 1.130.20 999.2 965.0 Palm Beach 1.050.90 994.7 **—**Florida 1.068.10 930.6 Objective: Reduce non-fatal intentional self-harm injury 50.0 hospitalizations from 29.9 per 100,000 in 2020 to 22.5 in 2027. Status Progress: In Palm Beach County, the rate of non-fatal intentional self-harm injury 40.0 hospitalizations decreased to 27.4 per 100,000 in 2021. Source: Florida Agency for Health Care Administration, 2018-2021 30.0 20.0 2018 2019 Baseline: 2020 2021 Goal: 2027 Palm Beach 35.0 34.3 29.9 27.4 22.5 Florida 40.8 38.5 35.5 34.9

Objective: Reduce age-adjusted deaths from suicide from 10.3 per 100,000 population in 2020 to 8.9 per 100,000 in 2027.

Status Progress: The rate of age-adjusted deaths from suicide in Palm Beach County spiked in 2021.



Source: Florida Agency for Health Care Administration, 2018-2021



		Activities	Key Action Step(s)	Baseline	Progress	Key Partner(s)
		Provide educational materials for providers	Develop and disseminate provider resources, such as decision trees	22 providers	8,554 providers received resources	PBC Medical Society
£	£		Identify partnering agencies to collaborate in funding efforts			
Behavioral Health Goal 2 trategy 1	Build workforce capacity in an effort to increase access and affordability	Mobilize a grant writing team to seek and obtain funding to build workforce capacity for low-cost and sliding-fee- scale services	0 funding opportunities	1 funding opportunity identified	Ruth and Normal Rales Jewish Family Services	
and	Mental and Behavi Goal 2 Strategy	for community members	Secure funding to build workforce capacity increase the availability of providers for low-cost and sliding-scale-fee services			Services
2	Promote the Zero Suicide initiative among providers		56 providers	63 providers received information	Southeast Florida Behavioral Health Network	
r		reduce suicide	Increase the utilization of crisis support resources, such as suicide crisis lines	801 suicide-related calls	757 suicide-related calls in Palm Beach County	211

Goal 3: Reduce the Prevalence of Substance Use Disorders and Drug Overdoses

Strategy 1: Promote Resources for Support System Members, Community Members, and Those Engaging in Substance Use to Enhance Community Conversations Around Behavioral Health and Link Residents to Needed Resources

The table below shows the Palm Beach County Community Health Advisory Council's progress toward implementing Mental and Behavioral Health Priority Area activities under the first strategy of goal three. The activities and key action steps are listed, along with the baseline and updated process measures to track implementation progress.

Table 7: Priority Area 2 - Goal 3 - Strategy 1

Goal	Reduce the prevalence of substance use disorders and drug overdoses									
Strategy		Promote resources for support system members, community members, and those engaging in substance use to enhance community conversations around behavioral health and link residents to needed resources								
	educe the proportion of residents who engage se from 11.77% in 2020 to 11.00% in 2027.	12.0%								
		11.8%	●.							
available from methodologica	ess: Substate estimates are no longer the data source, SAMHSA, due to al concerns with combining 2020 data with data	11.6%	***************************************							
from 2018 and objective furth	d 2019. The Advisory Council is exploring this er.	11.4%	*****	· · · · · · · · · · · · · · · · · · ·						
Source: SAMHSA	4	11.2%		**************************************						
		11.0%		···.·						
		10.8%								
		10.6%	Baseline: 2020	Goal: 2027						
		····· Palm Beach	11.8%	11.0%						

	Activities	Key Action Step(s)	Baseline	Progress	Key Partner(s)
	Promote training to increase education and understanding among family members, caregivers, and support networks	Promote CRAFT (Community Reinforcement and Family Training)	15 trainings; 240 participants	9 CRAFT trainings held with 169 participants	PBC Behavioral Health Coalition
ral Health	Increase PACE's training opportunities to build resiliency in the community	Provide PACEs training to increase protective factors and social supports	31 trainings; 1,261 participants	17 PACES trainings held with 844 participants	Center for Child Counseling PBC Youth Services
Mental and Behavioral Health Goal 3 Strategy 1	Increase awareness of supportive services	Promote accessible services, including: The Hub Rebel Recovery National Alliance on Mental Illness in Palm Beach County support groups BeWellPBC AA meetings Drop-in programs Peer recovery support specialists Congregate meals for seniors with Area Agency on Aging Center for Child Counseling Psychoeducational Support Groups for children, teens, parents, and Caregivers	35 Newsletters 384 Promotional materials/ resources 343 Group meetings	43 Newsletters 306 Promotional materials/Resources distributed 350 Group meetings in community settings, such as faith-based groups or community events	211 Area Agency on Aging BeWellPBC Birth to 22 Caridad Center Center for Child Counseling The HUB Mental Health American of the Palm Beaches Palm Health Foundation PBC Behavioral Health Coalition PBC Youth Services

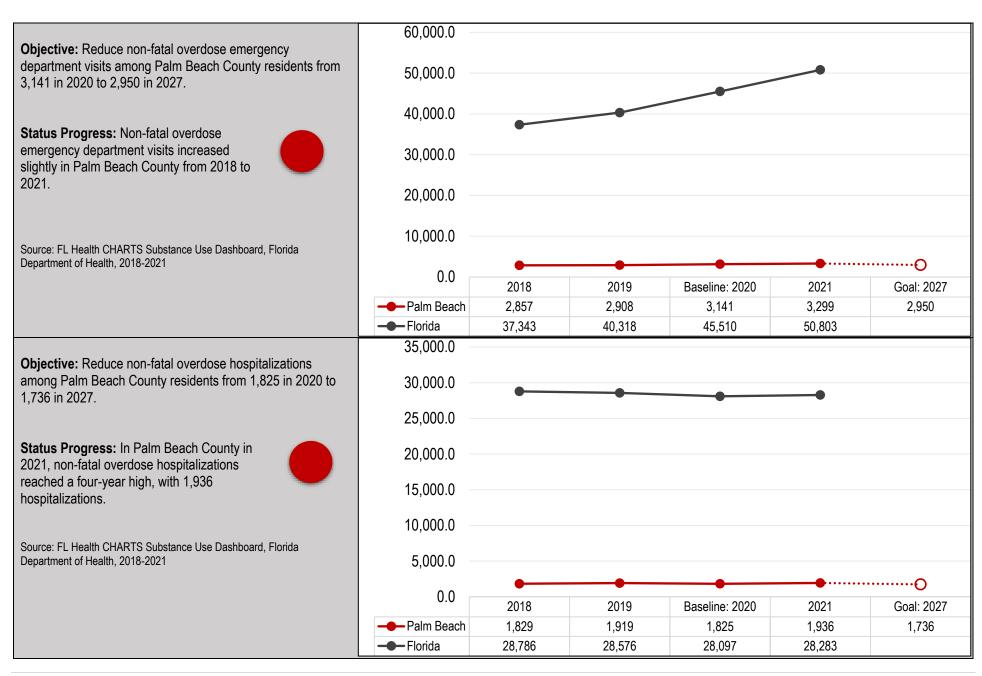
Goal 4: Reduce the Burden of Substance Use Disorders and Drug Overdoses

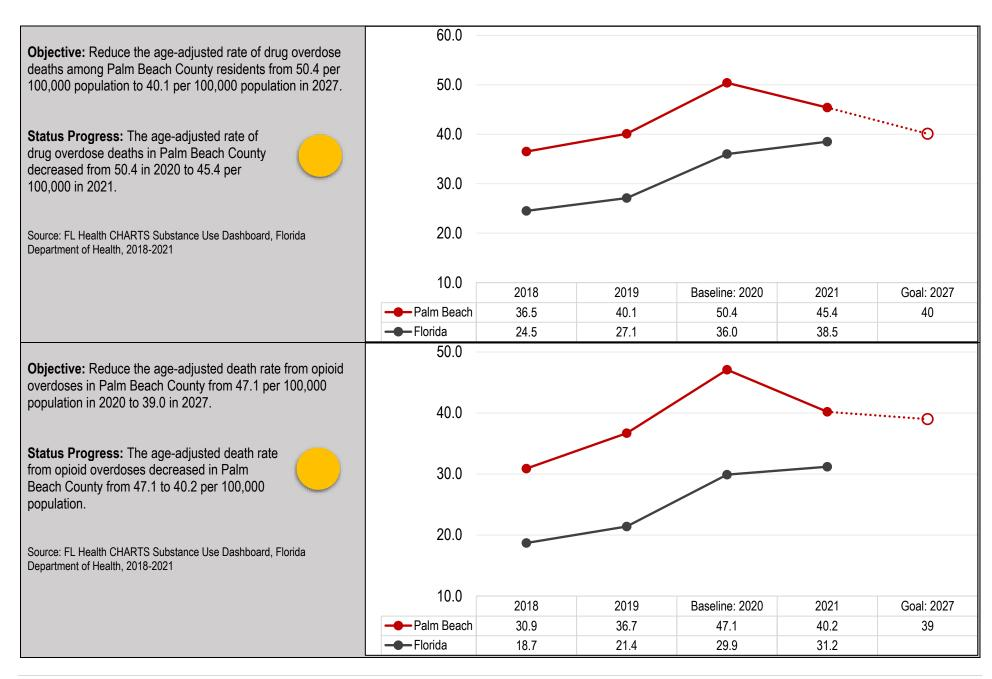
Strategy 1: Increase Partnerships and Training Related to Drug Misuse Across the Community and Healthcare System

The table below shows the Palm Beach County Community Health Advisory Council's progress toward implementing Mental and Behavioral Health Priority Area activities under the first strategy of goal four. The activities and key action steps are listed, along with the baseline and updated process measures to track implementation progress.

Table 8: Priority Area 2 - Goal 4 - Strategy 1

Goal	Reduce the burden of substance use disorder	s and drug overdoses					
Strategy	Increase partnerships and training related to o	lrug misuse across the	community and	I healthcare system			
among Palm Bea	Objective: Reduce EMS responses to drug overdoses among Palm Beach County residents from 5,973 in 2020 to 5,728 in 2027.					•	
Status Progress: EMS overdose responses steadily increased from 2019 to 2021 in Palm Beach County. Most recently, in 2022, the count of responses decreased to 5,606. Source: FL Health CHARTS Substance Use Dashboard, Florida Department of Health, 2019-2022		100,000.0 — 80,000.0 —					
		60,000.0 — 40,000.0 —					
		20,000.0	_				O
		0.0	2010	Pagalina: 2020	2021		
		A Dolm Doooh	2019	Baseline: 2020	2021	2022	Goal: 2027
		Palm Beach	3,815	5,973	6,112	5,606	5,728
		─ Florida	38,927	91,009	106,891	105,490	





	Activities	Key Action Step(s)	Baseline	Progress	Key Partner(s)
	Increase entity collaboration to conduct	Increase: • Partnerships with new agencies	11 partners	11 partners who conduct trainings for healthcare providers on key drug issues	Rebel Recovery
navioral Health	trainings for healthcare providers on key drug issues • Narcan trainings emailings (with CME's)		19 trainings	23 trainings held on Overdose Response/Naloxone and Harm Reduction	T. Leroy Jefferson Medical Society
Mental and Behavioral Goal 4 Strategy 1	Increase education related to drug misuse for school age youth and their parents Conduct youth school-based education for drug misuse		211 trainings; 11,576 trained	206 drug prevention trainings held with 11,828 children and adults trained	Rebel Recovery PBC Behavioral Health Coalition PBC School District
W	Narcan Distribution events	Promote Narcan distribution events within the county	7,176 Narcan kits	9,910 Narcan kits distributed within the county	Rebel Recovery Health Care District PBC

Goal 5: Reduce the Prevalence of Domestic Violence and Human Trafficking Throughout Palm Beach County

Strategy 1: Increase Partner Participation in Coalitions Involved in Addressing Human Trafficking in Palm Beach County

The table below shows the Palm Beach County Community Health Advisory Council's progress toward implementing Mental and Behavioral Health Priority Area activities under the first strategy of goal five. The activities and key action steps are listed, along with the baseline and updated process measures to track implementation progress.

Table 9: Priority Area 2 - Goal 5 - Strategy 1

Goal	Reduce the prevalence of domestic violence and human trafficking throughout Palm Beach County							
Strategy	Increase partner participation in coalitions invo	lved in addressing	human traffickin	g in Palm Beach Cou	inty			
[human trafficki	State efforts to increase the number of ng] victims identified in Florida by 5% from 1,981 in 2027.	2,500.0						
missing, the nur	ss: Although 2020 data is mber of human trafficking d in Florida has decreased 021.	2,000.0						
Source: National H	uman Trafficking Hotline, 2018-2021	1,500.0					·*	
		1,000.0	2018	Baseline: 2019	2020	2021	Goal: 2027	
		Florida	1,771	1,887		1,253	1,981	

1,000.0 **Objective:** Join State efforts to reduce the number of sex trafficking cases in Florida from 896 in 2019 to 800 in 2027. 900.0 Status Progress: In Florida, the number of sex trafficking cases reported has decreased since the implementation of the CHIP. 800.0 **...**..... Source: National Human Trafficking Hotline, 2018-2021 700.0 600.0 2018 Baseline: 2019 2020 Goal: 2027 2021 -----Florida 767 896 738 781 800 **Activities Key Action Step(s) Baseline Progress Key Partner(s)** Mental and Behavioral Health Catholic Charities Increase engagement on South Florida **Human Trafficking** Human Trafficking Taskforce Promote broad Coalition of the Palm Strategy 1 engagement among Increase engagement on Human 21 community partners involved with Beaches community partners on Baseline data Trafficking Coalition of the Palm the Catholic Charities Bakhita **Human Trafficking** human trafficking pending Beaches **Empowerment Program** Taskforce of South coalitions and taskforces Florida Increase engagement on Palm Beach throughout the county PBC Human HT Task Force Trafficking Taskforce

Goal 5: Reduce the Prevalence of Domestic Violence and Human Trafficking Throughout Palm Beach County

Strategy 2: Increase Partner Engagement in Coalitions Involved in Addressing Domestic and Intimate Partner Violence in Palm Beach County

The table below shows the Palm Beach County Community Health Advisory Council's progress toward implementing Mental and Behavioral Health Priority Area activities under the second strategy of goal five. The activities and key action steps are listed, along with the baseline and updated process measures to track implementation progress.

Table 10: Priority Area 2 - Goal 5 - Strategy 2

Goal	Reduce the prevalence of domestic violence and human trafficking throughout Palm Beach County							
Strategy	Increase partner engagement in coalitions involved	ved in addressing dome	stic and intimate	e partner violence i	n Palm Beach Co	ounty		
	2027, reduce the rate of domestic violence 296.5 per 100,000 population in 2020 to 270	550						
per 100,000 po	per 100,000 population.		•	-		•		
2020, the propo	Status Progress: In Palm Beach County in 2020, the proportion of domestic violence							
offenses decrea	ased from previous years.	400						
Source: Florida De	partment of Law Enforcement, 2017-2020	350 —	•					
							······································	
		250	2017	2018	2019	Baseline: 2020	Goal: 2027	
		Palm Beach	339.6	319.8	317.6	296.5	270	
		Florida	495.1	500.6	495.1	492.2	210	

	Activities ²⁰	Key Action Step(s)	Baseline	Progress	Key Partner(s)
id Behavioral Health Goal 5 Strategy 2	Increase awareness of services available to all persons affected by domestic and family violence	Promote the availability of community- based services available to all residents affected by domestic violence	Baseline data is not yet available	Progress data is not yet available	AVDA PBC Victim's Services Ruth and Norman Rales Jewish Family Services
Mental ar	Increase the provision of social support available to survivors	Promote the Domestic Violence Council of Palm Beach County Weekly Sexual Assault Support Groups	Baseline data is not yet available	Progress data is not yet available	AVDA

²⁰ The Palm Beach County CHIP Advisory Council meets biannually to review the CHIP to determine if modifications or revisions are needed to reflect changing priorities, resources, and opportunities. Activities under this goal/strategy are being revised by the Advisory Council to better capture the work being done and increase impact. As such, the progress measures are not currently applicable.

Behavioral Health Primary Care Integration

Behavioral Health Primary Care Integration is a scientifically supported evidence-based strategy that has been found to improve mental health and quality of life, as well as increase adherence to treatment, patient engagement, and patient satisfaction. Other potential beneficial outcomes include reduced drug and alcohol use. This strategy focuses on bringing mental and substance use screenings and treatments into primary care settings, ultimately increasing linkages to care and detecting and addressing issues in early stages. Such efforts may include care coordination between providers, case managers, and specialists, as systems integration is vital in creating cohesive networks and increasing effective connections as needed. Integrated and coordinated care approaches can improve response to treatment, increase satisfaction, and improve mental health outcomes across the lifespan.²¹

Mental Health Benefits Legislation

Mental Health Benefits Legislation is a scientifically supported evidence-based strategy that is proven to increase access to mental health services and to increase the provision of substance use disorder treatment. Other potential beneficial outcomes include improved mental health and reduced deaths by suicide. Such legislation works to regulate health insurance to ultimately increase access to mental health services, including substance use disorder treatment. Legislation that includes parity requirements has also been shown to be effective in increasing appropriate utilization of mental health services and substance use disorder treatment. Reduced prevalence of poor mental health and increased diagnosis of mental health conditions have also been seen with such efforts. Parity ensures that health insurance plans do not impose greater restrictions for mental health coverage as compared to physical health coverage, which works to address stigma and create an upstream approach to addressing mental health and substance use.²²

Extracurricular Activities for Social Engagement

Increasing extracurricular activities for social engagement is a scientifically supported evidence-based strategy rated to increase self-esteem and improve youth behavior. Other potential beneficial outcomes include increasing self-confidence and improving social skills and social networks. As the Palm Beach County Community Health Advisory Council identified social isolation as a key factor in mental and behavioral health issues throughout the county, this strategy offers an effective intervention for increasing protective factors that promote positive mental and behavioral health in residents. Extracurricular activities may include any organized social, art, or physical activities for school-aged youth outside of regular school time. School, community, or religious organizations may host clubs, music groups, student councils, debate teams, theater programs, volunteer programs, sports, and youth groups to foster social cohesion and enhance positive social behaviors. Supportive environments, age-appropriate structures, positive

²¹ County Health Rankings and Roadmaps. (2018). *Behavioral health primary care integration*. Retrieved from https://www.countyhealthrankings.org/take-action-to-improve-health/what-works-for-health/strategies/behavioral-health-primary-care-integration

²² County Health Rankings and Roadmaps. (2018). *Mental health benefits legislation*. Retrieved from https://www.countyhealthrankings.org/take-action-to-improve-health/what-works-for-health/strategies/mental-health-benefits-legislation

relationships between participants and staff, and diverse activities can lead to enhanced outcomes, such as improved student outcomes.²³

Mental Health First Aid

Mental Health First Aid is an evidence-based training course that is likely to decrease mental health related disparities and teaches community members how to help individuals who are experiencing mental and behavioral health issues, such as anxiety, depression, and substance misuse. The curriculum includes strategies for identifying mental health related signs and symptoms and guidance on how to appropriately respond. These trainings help people assess the risk for self-inflicted injury, provide judgement-free care, provide assistance and resources, and encourage both self-help and the seeking of needed professional services. MHFA has been adapted for different communities to aid in the provision of culturally appropriate care.²⁴

Trauma-Informed Health Care

Trauma-Informed Care (TIC) is an evidence-based strategy that requires a shift in organizational culture and policies. TIC posits that traumatic experiences impact paths for recovery and providers should take client-centered approaches, screen for a history of trauma, provide safe clinical environments, involve clients in decision-making, and take extra care to avoid re-traumatization.²⁵

²³ County Health Rankings and Roadmaps. (2016). Extracurricular activities for social engagement. Retrieved from https://www.countyhealthrankings.org/take-action-to-improve-health/what-works-for-health/strategies/extracurricular-activities-for-social-engagement

²⁴ County Health Rankings and Roadmaps (2019). Mental Health First Aid. Retrieved from https://www.countyhealthrankings.org/take-action-to-improve-health/what-works-for-health/strategies/mental-health-first-aid

²⁵ County Health Rankings and Roadmaps (2017). Trauma Informed Health Care. Retrieved from https://www.countyhealthrankings.org/take-action-to-improve-health/what-works-for-health/strategies/trauma-informed-health-care

Priority Area: Access and Linkage to Health and Human Services

Access and Linkage to Health and Human Services - Why Address It?

Addressing the social determinants of health improves both access to health and human services and health outcomes. As an example, increasing one's economic stability increases their ability to afford healthy food and adequate health care. ²⁶ Inversely, barriers to health care, such as limited transportation access, low health literacy, and financial instability, may lead to residents delaying necessary care, increased financial burden associated with costlier emergency care, preventable disease progression, and premature death. ²⁷ Thus, increasing health insurance coverage, transportation options, and access to health and human services plays a pivotal role in reducing health disparities. ²⁸ In Palm Beach County, approximately 13% of residents are uninsured, with much higher proportions reported among Black residents (17.2%) and Hispanic residents (24.1%). ²⁹ Additionally, in 2019, 15.8% of Palm Beach County residents could not see a primary care doctor due to cost, with the rate of preventable hospitalizations at 875.4 per 100,000 population. ³⁰

Still, once residents gain the ability to access care, navigating the healthcare system can pose additional challenges. To further illustrate, residents who face barriers and struggle to identify appropriate providers, schedule appointments, submit documentation, and understand insurance claims, experience undue stress and confusion, also leading to delayed or missed care. However, implementing a Community Health Worker model to support residents with navigating the health care system can facilitate successful entry points of care. Research shows that Community Health Workers and/or Patient Navigators improve health literacy and adherence to screening recommendations, diagnosis follow-ups, and treatment. These navigators are also shown to improve overall quality of life for patients, to eliminate barriers to care, and to be effective in decreasing disparities for historically marginalized populations, including Black residents, Native American residents, Latino residents, and residents with limited English proficiency.³¹

Due to the barriers that persist in the county, the Advisory Council selected Access and Linkage to Health and Human Services as a top priority to increase the provision and receipt of timely and adequate care throughout the lifespan, from birth through adulthood, and improve disparate health outcomes. The following table shows the goals, objectives, strategies, and activities that will provide direction for the community health improvement planning efforts in the community for this priority area. The Plan also includes best practices, evidence-supported initiatives, and currently available community resources specific to this priority area.

²⁶ US Department of Health and Human Services (2022). Healthy People 2030. Retrieved from https://www.cdc.gov/socialdeterminants/about.html

²⁷ Allegheny County Health Department. (2018). Health Equity Brief. Retrieved from https://www.alleghenycounty.us/uploadedFiles/Allegheny Home/Health Department/Resources/Data and Reporting/Chronic Disease Epidemiology/HEB-ACCESS.pdf

²⁸ Buchmueller, T. C., and Levy, H. G. (2020). The ACAs impact on racial and ethnic disparities in health insurance coverage and access to care. *HealthAffairs*. 39(3). https://doi.org/10.1377/hlthaff.2019.01394

²⁹ U.S. Census Bureau, American Community Survey, 2019

³⁰ Florida Health CHARTS, 2019

³¹ Krok-Schoen, J. L., Oliveri, J. M., and Paskett, E. D. (2016). Cancer care delivery and women's health: the role of patient navigators. *Frontiers in Oncology*. 6(2). https://doi.org/10.3389/fonc.2016.00002

Figure 24: Access and Linkage to Health and Human Services Priority Area Goals, Strategies, Objectives, and Activities

Priority Area: Access and Linkage to Health and Human Services Goal 1: Improve access to services, including the supporting of the social determinants of health.							
Strategy: Increase awareness of available resources and services through social marketing and awareness campaigns.							
Objective: Increase the livability improve transportation convenies	National/state priorities alignment: Florida SHIP: SEC3.1 Healthy People 2030: PA-10, PA-11, EH-02						
Objective: Increase the livability affordability, availability, and according to the control of	/100 in 2027 through initiatives that promote	National/state priorities alignment: Florida SHIP: SEC 4.2 Healthy People 2030: SDOH-04					
	Objective: Reduce the unemployment rate from 6.1% in 2020 to 4.5% in 2027 (among Black residents from 9.2% in 2020 to 6% in 2027; among Hispanic residents from 6.2% in 2020 to 5.0% in 2027).						
Activities	Key action steps	Measures	Key partners				
561 Plan	Promote the 561 Plan	# goals met within the 561 Plan	 Palm Beach Transportation Planning Agency Palm Tran Career Source Palm Beach County Federally Qualified Health Centers 				
Increase awareness and provide education related to resources	rovide education related to and share educational resources with residents dissemination						
Promote community engagement in identifying and addressing local issues	Promote community-led responses and advocacy, such as walk and bike audits	# responses/audits completed	County				

Goal 2: Ensure the utilization of quality services and care at the appropriate time. Strategy: Promote early maternal and child health initiatives, such as the Children's Services Council Healthy Beginnings System of Care. Strategy: Provide cultural competence trainings for health care professionals and health literacy interventions for residents to enhance understanding and tailored approaches to care. Adequate prenatal care significantly reduces both the risk of maternal morbidity (e.g., unhealthy gestational weight gain, prenatal National/state priorities alignment: smoking, premature membrane ruptures, and premature labor) and the risk for neonatal, infant and under-five mortality decreases Florida SHIP: MCH2; MCH3 significantly. The Palm Beach County Community Health Advisory Council is committed to improving maternal and infant health Healthy People 2030: MICH-02, MICH-04, outcomes through increasing access to adequate prenatal care, but also other services, such as genetic counseling and inter-MICH-08 conception care. Objective: Increase the proportion of births with adequate prenatal care based on the Kotelchuck Index from 68.1% in 2020 to 69.1% in 2027 (among Black residents: from 66.4% in 2020 to 68%; among Hispanic residents: 60.4% in 2020 to 65% in 2027). Objective: Reduce the rate of severe maternal morbidity from 23.3 per 1,000 delivery hospitalizations in 2020 to 18.0 per 1,000 delivery hospitalizations in 2027. **Objective**: Reduce infant mortality from 3.8 per 1,000 live births in 2020 to 3.0 per 1,000 live births in 2027 (among Black infants: from 6.3 per 1,000 live births in 2020 to 4.0 per 1,000 live births in 2027) It is important to increase the proportion of residents who regularly attend primary care visits. National/state priorities alignment: **Objective**: Increase the proportion of adults who had an annual medical checkup from 79.8% in 2019 to 82.7% in 2027. Florida SHIP: SEC2.2 Healthy People 2030: AHS-07 Objective: Reduce the rate of preventable hospitalizations from 875.4 per 100,000 population in 2019 to 790.0 per 100,000 National/state priorities alignment: Healthy People 2030: Goal – Prevent hospital population in 2027. visits Objective: Reduce the proportion of adults who could not see a doctor in the last year due to cost from 15.8% in 2019 to 12.3% in National/state priorities alignment: 2027. Florida SHIP: SEC2 Healthy People 2030: AHS-04 Key partners Activities Key action steps Measures Engage families in early Promote early childhood interventions such # engaged in programs Florida Department of Health in Palm Beach childhood interventions County Children's Services Council Healthy Children's Services Council Beginnings Center for Child Counseling Center for Child Counseling Infant Mental Health Program/Infant Mental Health

training

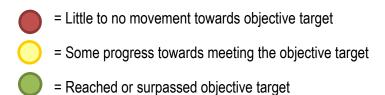
Activities	Key action steps	Measures	Key partners
childhood interventions	Conduct outreach related to support programs, such as the 211 Palm Beach County Treasure Coast Help ME Grow program	# of pediatric offices connected to the program	211 Palm Beach County Treasure Coast
trainings for providers (including but not limited to frontline workers, allied healthcare professionals, community health workers, and physicians)	not limited to nursing and medical schools, social work majors, and other relevant programs) Promote available trainings and collaborate within the advisory group to identify and take	# academic institutions engaged in the Palm Beach County Community Health Advisory Council # trainings # trained	 Florida Department of Health in Palm Beach County Unite Us Palm Beach County Health Care District of Palm Beach County Health Council of Southeast Florida Palm Beach County Medical Society Academic institutions Caridad Center Florida Atlantic University School of Medicine
representation in the healthcare	Increase number of providers who speak multiple languages and are representative of communities served	# providers	 T. LeRoy Jefferson Medical Society Florida Association for Infant Mental Health (Cultural Humility training)
for residents	accessing appropriate and timely care, and	# trainings # trained # educational materials distributed	 Health Council of Southeast Florida Area Hospitals Federally Qualified Health Centers Caridad Center Florida Department of Health in Palm Beach County

Goal 3: Support health care system navigation. Strategy: Promote tools, trainings, and resources to support health care system navigation, such as the use of patient navigators, systems such as Unite Us, and trainings for agencies within the local public health system to increase awareness of available services in the community and the utilization of Unite Us. **Objective:** Reduce the proportion of residents who are uninsured from 13.48% in 2020 to 10% in 2027 (among Black residents: National/state priorities alignment: 9.9% in 2020 to 7% in 2027; Hispanic or Latino: 17.7% in 2020 to 14% in 2027). Florida SHIP: SEC2 Healthy People 2030: AHS-01 Activities Key action steps Measures Key partners Provide trainings for community Conduct linkage to care and Unite Us trainings # trained Southeast Florida Behavioral Health Network health workers and providers to for Community Health Workers Health Care District of Palm Beach County link residents to care using Unite Us Palm Beach County Unite Us and the No Wrong Florida Department of Health in Palm Beach Door Framework County Health Council of Southeast Florida Engage providers to increase Promote the Unite Us platform and engage # unique organizations utilizing Unite Us platform Health Care District of Palm Beach County engagement in Unite Us providers in utilizing the platform Unite Us Palm Beach County Florida Department of Health in Palm Beach County Health Council of Southeast Florida Educate priority populations on Distribute resources and educational materials # residents educated Area Agency on Aging insurance benefits and lowrelated to insurance benefits and low-income Florida Department of Health in Palm Beach income subsidies subsidies County Health Council of Southeast Florida Increase the proportion of Link residents to support services using the # residents linked Unite Us Palm Beach County residents receiving linkages to Unite Us platform Florida Department of Health in Palm Beach support services County Health Council of Southeast Florida Palm Beach County Advisory Council

Members

Priority Area 3: Access and Linkage to Health and Human Services-Objectives and Activities Progress Tracking

The following section of this report highlights progress toward achieving priority area objectives and activities. Status indicators are as follows:



Goal 1: Improve Access to Services, Including the Supporting of the Social Determinants of Health

Strategy 1: Increase Awareness of Available Resources and Services Through Social Marketing Awareness Campaigns

The table below shows the Palm Beach County Community Health Advisory Council's progress toward implementing Access and Linkage to Health and Human Services Priority Area activities under the first strategy of goal one. The activities and key action steps are listed, along with the baseline and updated process measures to track implementation progress.

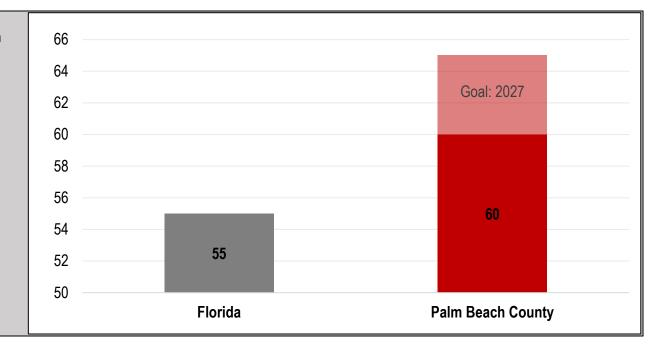
Table 11: Priority Area 3 - Goal 1 - Strategy 1

Goal	Improve access to services, including the suppo	rting of the social determ	ninants of health	
Strategy	Increase awareness of available resources and	services through social r	marketing and awareness ca	ampaigns
from 42/100	ncrease the livability index transportation score in 2022 to 48/100 in 2027 through the 561 Plan	50		
to improve tr	Status Progress: In 2022, transportation metrics and policies focused on convenience, safety, and options scored better in the state of Florida than in Palm Beach County. At the time of report publication, new data is			
metrics and				Goal: 2027
better in the Beach Coun			49	30di. 2021
not yet avail	able for this indicator.	42		
Source: AARP	Livability Index, 2022	40		42
		38 ———		
			Florida	Palm Beach County

Objective: Increase the livability index housing score from 60/100 in 2022 to 65/100 in 2027 through initiatives that promote affordability, availability, and accessibility.

Status Progress: Housing metrics, such as affordability, access, availability, costs, and more scored better in Palm Beach County compared to the state of Florida overall in 2022. At the time of report publication, new data is not yet available for this indicator.

Source: AARP Livability Index, 2022



Objective: Reduce the unemployment rate from 6.1% in 2020 to 4.5% in 2027.

Among Black residents from 9.2% in 2020 to 6% in 2027 Among Hispanic residents from 6.2% in 2020 to 5.0% in 2027

Status Progress: In Palm Beach County, the unemployment rate decreased from 2018 - 2021, though the proportion was 1.4 times higher among Black residents.



Source: U.S. Census, 5-Year ACS Table S2301 (Employment Status), 2021

11%					
1170					
10%					
9%			\		
8%					
7%				•	•••
6%					•••
5%					\circ
4%					•••
3%	2018	2019	Baseline: 2020	2021	Goal: 2027
Palm Beach	6.5%	5.9%	6.1%	6.1%	4.5%
— Florida	6.3%	5.6%	5.4%	5.3%	
Black	10.8%	9.9%	8.8%	8.7%	6.0%
Hispanic	6.9%	5.9%	6.2%	6.1%	5.0%
White Non-Hispanic	5.5%	4.5%	5.0%	5.2%	

	Activities	Key Action Step(s)	Baseline	Progress	Key Partner(s)
Human	561 Plan	Promote the 561 Plan	0 goals met	1 goal in progress within the 561 plan	Palm Beach Transportation Agency
cage to Health and Services Goal 1 Strategy 1	Increase awareness and provide education related to resources	Conduct Community Health Worker outreach and share educational resources with residents at appointments, meetings, events, and more.	3,135 residents reached	5,452 residents reached with outreach and information dissemination	Health Council of Southeast Florida
Access and Linkage Serv Go	Promote community engagement in identifying and addressing local issues	Promote community-led responses and advocacy, such as walk and bike audits	0 audits completed, 1 report developed	8 audits completed by TPA on pedestrian and bicycle issues. 1 report was developed through initiatives to engage / partner with community members	Community Partners of South Florida Palm Beach Transportation Agency

Goal 2: Ensure the Utilization of Quality Services and Care at the Appropriate Time

Strategy 1: Promote Early Maternal and Child Health Initiatives, such as the Children's Services Council Healthy Beginnings System of Care, and Strategy 2: Provide Cultural Competence Trainings for Health Care Professionals and Health Literacy Interventions for Residents to Enhance Understanding and Tailored Approaches to Care

The table below shows the Palm Beach County Community Health Advisory Council's progress toward implementing Access and Linkage to Health and Human Services Priority Area activities under the first and second strategies of goal two. The activities and key action steps are listed, along with the baseline and updated process measures to track implementation progress.

Table 12: Priority Area 3 - Goal 2 - Strategies 1 and 2

Goal	Ensure the utilization of quality services and care at the appropriate time				
	Promote early maternal and child health initiatives, such as the Children's Services Council Healthy Beginnings System of Care				
Strategies	Provide cultural competence trainings for health care professionals and health literacy interventions for residents to enhance understanding and tailored approaches to care				
Objective: Incre	ease the proportion of births with adequate				

Objective: Increase the proportion of births with adequate prenatal care based on the Kotelchuck Index from 68.1% in 2020 to 69.1% in 2027.

Among Black residents: from 66.4% in 2020 to 68% in 2027

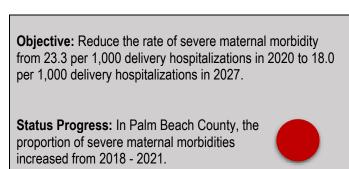
Among Hispanic residents: from 60.4% in 2020 to 65% in 2027

Status Progress: In Palm Beach County, the proportion of births with adequate prenatal care decreased from 2018 - 2021, though the proportion was lowest among Hispanic residents.



Source: FL Health CHARTS, Florida Department of Health, Bureau of Vital Statistics. 2017-2021

80%					
70% —				=	<u>.</u>
60% —					
50%					
0070	2018	2019	Baseline: 2020	2021	Goal: 2027
Palm Beach	2018 70.1%	2019 71.2%	Baseline: 2020 68.1%	2021 67.6%	Goal: 2027 69.1%
Palm Beach	70.1%	71.2%	68.1%	67.6%	
Palm Beach Florida	70.1% 70.6%	71.2% 70.4%	68.1% 66.6%	67.6% 63.0%	69.1%



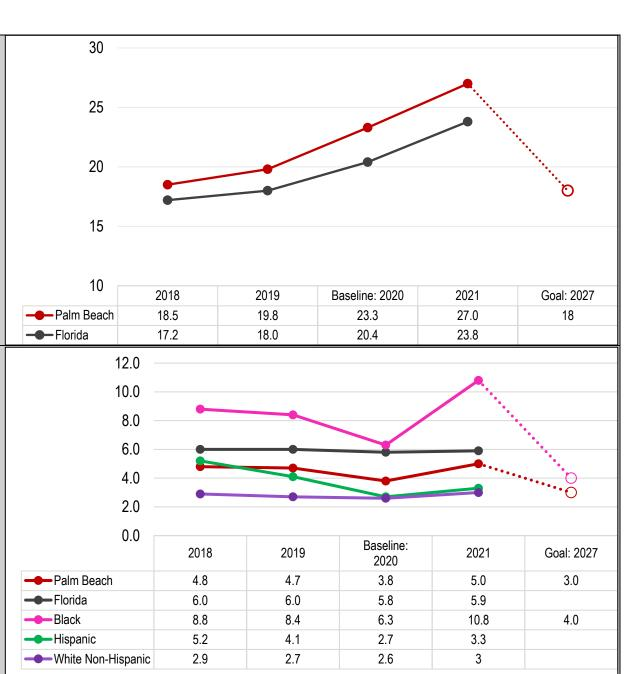
Source: Florida Agency for Health Care Administration, 2018-2021

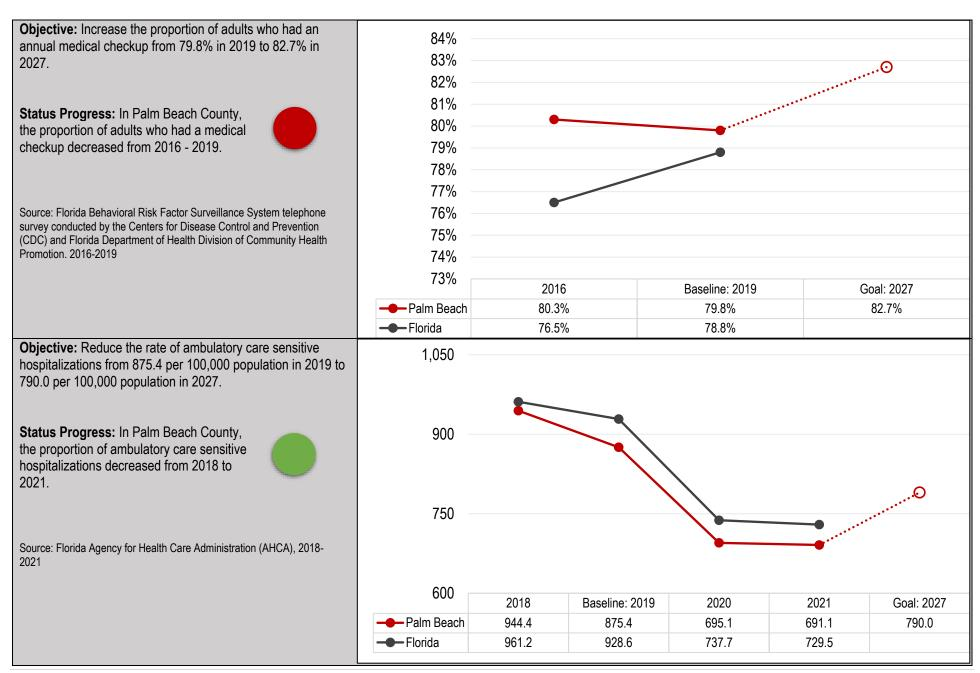
Objective: Reduce infant mortality from 3.8 per 1,000 live births in 2020 to 3.0 per 1,000 live births in 2027
Among Black infants: from 6.3 per 1,000 live births in 2020 to 4.0 per 1,000 live births in 2027

Status Progress: In Palm Beach County, the infant mortality rate increased from 2018 - 2021, while the rate was 2.2 times higher among Black residents.



Source: FL Health CHARTS, Florida Department of Health, Bureau of Vital Statistics, 2018-2021



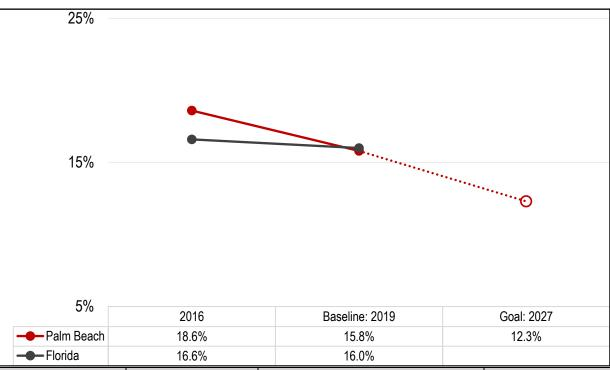


Objective: Reduce the proportion of adults who could not see a doctor in the last year due to cost from 15.8% in 2019 to 12.3% in 2027.

Status Progress: At the time of report publication, new data is not yet available for this indicator.



Source: Florida Behavioral Risk Factor Surveillance System telephone survey conducted by the Centers for Disease Control and Prevention (CDC) and Florida Department of Health Division of Community Health Promotion. 2016-2019



	Activities	Key Action Step(s)	Baseline	Progress	Key Partner(s)
Access and Linkage to Health and Human Services Goal 2 Strategy 1-2	Engage families in early childhood interventions Engage families in early childhood interventions	Promote early childhood interventions such as: Children's Services Council Healthy Beginnings Center for Child Counseling Infant	16,572 participants *Reporting period: October 1 through September 30, 2020- 2021, 2021-2022	17,224 participants engaged in CSC's program	Children's Services Council
		Mental Health training	185 families	349 families engaged in CFCC's program/training	Center for Child Counseling
		Conduct outreach related to support programs, such as the 211 Palm Beach County Treasure Coast Help ME Grow program	Not applicable	131 pediatric offices were connected to the program	211

	Activities	Key Action Step(s)	Baseline	Progress	Key Partner(s)
	Provide Cultural Competence trainings for providers (including but not limited to frontline workers.	Engage academic institutions (including but not limited to nursing and medical schools, social work majors, and other relevant programs)	0 academic institutions	2 academic institutions engaged in the Palm Beach County Community Health Advisory Council	Health Council of Southeast Florida T. Leroy Jefferson Medical Society
ervices	allied healthcare professionals, community health workers, and physicians)	Promote available trainings and collaborate within the advisory group to identify and take part in trainings, such as health equity workshops and Race Equity Institutional trainings	5 trainings; 144 trained	2 trainings held with 94 trainees	Caridad Center PBC Medical Society
Ith and Human S 2 71-2	Ensure adequate representation in the healthcare service sector	Increase number of providers who speak multiple languages and are representative of communities served	39 providers	39 providers who speak multiple languages and are representatives of communities served	
Access and Linkage to Health and Human Services Goal 2 Strategy 1-2	Provide health literacy training for residents	Increase awareness around services and resources (including but not limited to alternatives to emergency departments, accessing appropriate and timely care, and more)	0 trainings; 0 trained	1 training was held to increase awareness around services and resources (including but not limited to alternatives to emergency departments, accessing appropriate and timely care, and more), with 43 residents trained	Caridad Center
			24 staff	9 new staff trained to become patient advocates (33 total)	
		Increase staff capacity to become patient advocates	112 educational materials	45 educational materials distributed to increase health literacy for residents	

Goal 3: Support Health Care System Navigation

Strategy 1: Promote Tools, Trainings, and Resources to Support Health Care System Navigation, such as the Use of Patient Navigators, Systems such as Unite Us, and Trainings for Agencies Within the Local Public Health System to Increase Awareness of Available Services in the Community and the Utilization of Unite Us

The table below shows the Palm Beach County Community Health Advisory Council's progress toward implementing Access and Linkage to Health and Human Services Priority Area activities under the first strategy of goal three. The activities and key action steps are listed, along with the baseline and updated process measures to track implementation progress.

Table 13: Priority Area 3 - Goal 3 - Strategy 1

Goal	Support health care system navigation						
Strategy	Promote tools, trainings, and resources to suppor agencies within the local public health system to i						, and trainings for
	Reduce the proportion of residents who are	30% —		•			
Among I	om 13.5% in 2020 to 10% in 2027. Black residents: 9.9% in 2020 to 7% in 2027 Hispanic or Latino residents: 17.7% in 2020 to 2027	25% —				•	
		20% —				•	••.
the proportion from 2017 - 2	gress: In Palm Beach County, on of uninsured adults decreased 2021, though the proportion was eater among Hispanic residents.	15% —					····
···· timoo girt	sator among mopanie residente.	10% —					
Source: US Ce 2021	ensus, American Community Survey, Table S2701, 2017-	5% —				—	•••
		0%	2018	2019	Baseline: 2020	2021	Goal: 2027
		Palm Beach	13.6%	13.0%	13.5%	13.8%	10.0%
		Florida	13.5%	12.8%	12.7%	12.6%	
		Black	18.5%	17.2%	17.3%	16.0%	7.0%
		Hispanic	25.2%	24.1%	24.8%	24.0%	14.0%
		→ White Non-Hispanic	7.4%	7.1%	7.7%	6.8%	

တ္	Activities	Key Action Step(s)	Baseline	Progress	Key Partner(s)
and Human Services	Provide trainings for community health workers and providers to link residents to care using Unite Us and the No Wrong Door Framework	Conduct linkage to care and Unite Us trainings for Community Health Workers	56 providers	63 providers trained to link residents to care using Unite Us	Southeast Florida Behavioral Health Network
Health Soal 3 ategy 1	Engage providers to increase engagement in Unite Us	Promote the Unite Us platform and engage providers in utilizing the platform	Not applicable	94 unique organizations utilizing the Unite Us platform	Health Care District
Linkage	Educate priority populations on insurance benefits and low-income subsidies Educate priority Distribute resources materials related to and low-income subsidies		2,755 residents	5,487 residents educated on insurance benefits and/ or low-income subsidies	Area Agency on Aging
Access and	Increase the proportion of residents receiving linkages to support services	Link residents to support services using the Unite Us platform	1,162 residents linked	3,706 residents linked through Unite Us	Health Care District

Health Literacy Interventions

Health literacy interventions are effective in improving health-related knowledge and adherence to treatment. Other potential beneficial outcomes include improved patient-provider communication, improved mental health, and increased patient satisfaction. Further research is needed to confirm effects of this strategy, but this strategy has been tested more than once and results have trended positively. Overall, low levels of health literacy are associated with limited health-related knowledge, poor health outcomes, and poor health behaviors such as limited use of preventative care. This strategy is likely to decrease disparities, as racial and ethnic minority groups, elderly individuals, and residents with low levels of income and education are at higher risk of having low health literacy.³² This strategy provides an opportunity to address both disparities and prevention, which are two key components of the Access and Linkage to Health and Human Services priority area.

Patient Navigators

The deployment of Patient Navigators is a scientifically supported evidence-based strategy rated to increase screening and care, prenatal care, and increase overall access to care. These systems navigators provide culturally sensitive assistance and care coordination to help determine and address individual barriers for residents seeking care. These navigators guide patients through available medical, insurance, and social support systems. By assisting in eliminating barriers, this strategy can be effective for disadvantaged and minority populations, such as Black, Native American, and Latino residents, as well as non-English speakers and those with limited English proficiency. Strategies including patient navigators are shown to be likely to decrease disparities, making it an effective model for many goals within the CHIP, especially those related to the Access and Linkage to Health and Human Services priority area.³³

Cultural Competence Training for Health Care Professionals

Cultural competence training for health care professionals is a scientifically supported evidence-based strategy rated to increased cultural understanding and skills. Other potential beneficial outcomes include increased patient satisfaction and improved health outcomes. These strategies focus on enhancing and developing skills and knowledge for health care professionals around diversity, understanding and responding to cultural differences, and increasing awareness of cultural norms. These strategies are likely to decrease disparities.³⁴

³² County Health Rankings and Roadmaps. (2019). Health literacy interventions. Retrieved from https://www.countyhealthrankings.org/take-action-to-improve-health/what-works-for-health/strategies/health-literacy-interventions

³³ County Health Rankings and Roadmaps. (2016). *Patient navigators*. Retrieved from https://www.countyhealthrankings.org/take-action-to-improve-health/what-works-for-health/strategies/patient-navigators

³⁴ County Health Rankings and Roadmaps. (2020). Cultural competence training for health care professionals. Retrieved from https://www.countyhealthrankings.org/take-action-to-improve-health/what-works-for-health/strategies/cultural-competence-training-for-health-care-professionals

Protocol for Responding to and Addressing Patients' Assets, Risks & Experience (PRAPARE)

PRAPARE is an evidence-based toolkit to engage patients in assessing and addressing social determinants of health. Screening for and addressing the social determinants of health has the potential to greatly reduce health disparities. An effective way to instill an upstream approach to care, this tool can be implemented within health care settings to assess and improve lived conditions and, ultimately, improve health outcomes.³⁵

³⁵ National Association of Community Health Centers Inc. and Association of Asian Pacific Community Health Organizations (2022). PRAPARE. Retrieved from https://prapare.org/what-is-prapare/

Summary of Changes

Throughout the first year of the 2022 – 2027 Palm Beach County CHIP implementation, the Palm Beach County Community Health Advisory Council made updates to the CHIP plan to enhance the accuracy of activity reporting, and to increase their impact in the strategies that were outlined in the original version of the CHIP. As needed, partners proposed changes as a vote for the group's approval. These votes were conducted via polls during the Advisory Council meetings and were discussed and approved by the group. The following table outlines the voted changes that took place during the first year of the Plan's implementation.

July 2022 - June 2023 Updates

The following general updates were made to the report for accuracy and clarity purposes:

- The Executive Summary was updated to include more information on Advisory Council partner recruitment and community outreach (p.1).
- The list of partnering organizations was updated to reflect new partners (p. 3).
- A graphic was revised to include an updated description of the difference between equity and equality (p. 6).
- The Introduction was updated to include information on community engagement in the CHA and CHIP processes (p. 4-5).

Data was updated to observe and track progress towards meeting the objectives under the Chronic Disease Prevention and Self-Management Priority Area, under indicators where a data update was available (p. 43-57).

The Chronic Disease Prevention and Self-Management Goals, Strategies, Objectives, and Activities for Priority Area #1 Table was updated to include additional Lead Community Partners.

- Ruth and Norman Rales Jewish Family Services added as a key partner for the Silver Sneakers program
 under activity "Promote exercise programs, especially for those who have arthritis or are at-risk for falls"
 (p. 39).
- Caridad Center added as a key partner under activity "Increase trainers for Chronic Disease Prevention and Self-Management programs and other related programs" (p. 42).

The Chronic Disease Prevention and Self-Management Goals, Strategies, Objectives, and Activities for Priority Area #2 Table was updated as follows:

- Under activity "Increase access to affordable, healthy fruits and vegetables," measure "user-friendly guides distributed to residents for navigating SNAP/EBT and Fresh Access Bucks Programs" was updated to reflect the number of "partners that the resources were shared with" to track partner outreach (p. 38).
- Under activity "Promote exercise programs, especially for those who have arthritis or are at-risk for falls," measure "The number of participants in the YMCA Exercise Program" was expanded to include "the number of participants who have arthritis or are at-risk for falls" (p. 39).
- Under activity "Promote the American Heart Association Kids Heart Challenge to engage students in physical activity and educate students about keeping their hearts and brains healthy and helping others,"
 - o Measure "students participating" was updated to "students who registered online" (p. 39).
 - Measure "lesson plan downloads" was modified to capture the "number of students who were instructed in CPR/Warning Signs of Stroke" (p. 39).
- Within key activity "Share educational materials related to low-to-no cost services," measure "events attended" was added to capture the number of events where this information was shared (p. 40).
- Within activities "Provide Chronic Disease Self-Management programs for residents that include educational opportunities and guides/resources" and "Increase chronic disease screenings county-wide,"

measures "residents trained" and "family caregivers trained" were updated to capture "number of participants trained" overall (p. 41).

Data was updated to observe and track progress towards meeting the objectives under the Mental Health and Substance Use Priority Area, under indicators where a data update was available (p. 68-86).

The Mental Health and Substance Use Goals, Strategies, Objectives, and Activities for Priority Area #2 Table was updated to include additional Lead Community Partners:

- Palm Beach County Medical Society was added to activity "Increase the number of evidence-based mental health centered trainings offered to the community" (p. 61).
- Caridad Center added as a key partner under activities "Enhance support for family and care-givers" (p. 62) and "Increase awareness of supportive services" (p. 65).
- Rebel Recovery added as a key partner under activities "Increase entity collaboration to conduct trainings for healthcare providers on key drug issues" (p. 66) and "Narcan distribution events" (p. 66).
- The "Domestic Violence Council" was updated to "The Palm Beach County Domestic Violence Coordinated Community Response (DV CCR)" (p. 67).
- Aid to Victims of Domestic Abuse (AVDA) was added to activities, "Increase awareness of services available to all persons affected by domestic and family violence" and "Increase the provision of social support available to survivors" (p. 67).
- T. Leroy Jefferson Medical Society added to activity "Increase entity collaboration to conduct trainings for healthcare providers on key drug issues" (p. 66).

The Mental Health and Substance Use Goals, Strategies, Objectives, and Activities for Priority Area #2 Table was updated as follows:

- Within key activity "Promote Area Agency on Aging senior and caregiver support groups, as well as free counseling for seniors," an additional measure was added "support group meetings held" (p. 62).
- Under activity "Promote resources for physicians related to mental health and substance use disorders," the key action step "Promote SBIRT" was expanded to include "other screening tools, such as MAST" (p. 63).
- Under activity "Narcan distribution events", measure was modified to reflect "Number of Narcan kits distributed" instead of events attended (p. 66).

Data was updated to observe and track progress towards meeting the objectives under the Access and Linkage to Health and Human Services Priority Area objectives, under indicators where a data update was available (p. 94-104).

The Access and Linkage to Health and Human Services Goals, Strategies, Objectives, and Activities for Priority Area #3 Table was updated as follows:

- Under activity "Provide trainings for community health workers and providers to link residents to care using Unite Us and the No Wrong Door Framework" measure "informational materials distributed" was removed (p. 93).
- Under activity "Engage providers to increase engagement in Unite Us," measure was modified to capture the number of "unique organizations" utilizing the platform instead of providers (p. 93).

COMMUNITY RESOURCES

Partner/Agency	Relevant Services
211 Palm Beach Treasure Coast	211 Palm Beach Treasure Coast offers resources, information, and programs for residents, including initiatives related to suicide prevention, services for youth, seniors, caregivers, and veterans, as well as hurricane/disaster education and resources. Residents can dial 211 to access the confidential community helpline and crisis hotline to receive immediate guidance and support. More information can be found here: https://211palmbeach.org/
Allegany Franciscan Ministries	Allegany Franciscan Ministries offers support, grants, resources, and initiatives such as the Common Good Initiative to assist residents with priorities related to employment, youth development, local policy, and more. More information can be found here: https://afmfl.org/
Alpert Jewish Family Services	Alpert Jewish Family Services offers services for children, teens, adults, seniors, and those with disabilities, including Mental Health First Aid programs, education loans, and much more. More information can be found here: https://www.alpertifs.org/
Alzheimer's Community Care	Alzheimer's Community Care offers services such as family nurse navigators, a 24-hour crisis line, case management, disaster preparedness, and caregiver support groups. Education and resources are also available. More information can be found here: https://www.alzcare.org/
American Association of Caregiving Youth – Caregiving Youth Project	The Caregiving Youth Project from the American Association of Caregiving Youth provides skill-building classes and lunch and learn series in school settings, as well as social worker home visits to help link families with resources, school supplies, food, laptops, respite, tutoring, counseling, and more. College prep, family holiday celebrations, and other programs and events are also available. More information can be found here: https://aacy.org/
American Heart Association (Palm Beach County)	The American Heart Association (Palm Beach County) collaborates with local clinical and community organizations to implement policies, systems, and environmental changes to improve the heart and stroke health of community members. More information can be found here: https://www.heart.org/en/affiliates/florida/palm-beach-county

Area Agency on Aging of Palm Beach/Treasure Coast	Area Agency on Aging of Palm Beach/Treasure Coast offers a helpline, as well as programs and services such as caregiver training, congregate meals, counseling, Diabetes Self-Management courses, home delivered meals, nutrition counseling, and much more. More information can be found here: https://www.aaapbtc.org/
BeWellPBC	BeWellPBC is a behavioral health and wellness collective impact initiative.
	More information can be found here: https://www.bewellpbc.org/
Birth to 22 Provider Network	Birth to 22 is an alliance of over 300 Palm Beach County community partners that work to engage and align existing coalitions, networks, systems, and youth-serving organizations. Birth to 22 also connects families, community members, and young people with services directly. More information can be found here: http://pbcbirthto22.com/
Boca Raton's Promise	Boca Raton's Promise works to identify, prioritize, and act to promote and support education, early identification, and access to mental health services. More information can be found here: https://www.bocaratonspromise.org/
BRIDGES at Belle Glade	BRIDGES at Belle Glade offers gathering places that connect local families to community resources in an effort to help improve child health, school preparedness, and access to quality afterschool and summer programs. More information can be found here: https://bridgesofpbc.org/belle-glade/
	<u>910007</u>
CareerSource Palm Beach County	CareerSource Palm Beach County offers hiring events, training opportunities, career counseling, job search and placement services, workshops, and much more.
	More information can be found here: https://www.careersourcepbc.com/
Caridad Center	Caridad Center offers medical, vision, and dental services for uninsured and underserved residents in Palm Beach County. Caridad Center also offers educational and social services for residents. More information can be found here: https://caridad.org/
Catholic Charities of the Diocese of Palm Beach	Catholic Charities of the Diocese of Palm Beach offers social service programs and resources, including counseling services, disaster

	recovery, elder affairs, housing stability services, transitional housing, and much more. More information can be found here: https://www.ccdpb.org/
Center for Child Counseling	Center for Child Counseling offers prevention, early intervention, and mental health services for children, families, and their caregivers, including infant and early childhood mental health programs, play therapy, childhood trauma services, and general mental health services for an array of behavioral health concerns. More information can be found here: https://www.centerforchildcounseling.org/
Child Care Food Program (CCFP)	The Child Care Food Program (CCFP) helps child care facilities implement best practices to ensure children have access to a variety of nutritious foods for healthy growth and obesity reduction. More information can be found here: childcarefoodprogram/index.html
Children's Services Council of Palm Beach County	Children's Services Council of Palm Beach County offers programs and services for pregnant women and families with infants and children under the age of 6. Children's Services Council of Palm Beach County also offers afterschool and summer programs for school-age children, mentoring, and other programs. More information can be found here: https://www.cscpbc.org/
Citizens for Improved Transit	Citizens for Improved Transit works to encourage the development of communities that support pedestrian, bike, and quality public transportation systems. Citizens for Improved Transit offers resources and educational information for various transportation modalities in Palm Beach, Martin, St. Lucie, Broward, and Miami-Dade Counties, as well as a Transportation Survey and an Annual Transportation Disadvantaged Trip. More information can be found here: http://www.citizens4transit.org/
City of West Palm Beach	The City of West Palm Beach offers programs, services, and resources related to public safety, libraries, parks and recreation, economic development, community events, and more. More information can be found here: https://www.wpb.org/
Community Partners of South Florida	Community Partners of South Florida offers resources and services for residents related to behavioral and mental health, housing, and community services. More information can be found here: https://www.cp-cto.org/

Community Recovery HUB of Palm Beach County (The Hub)	Community Recovery HUB of Palm Beach County (The Hub) provides support, resources, and solutions for those living with substance use disorders.
	More information can be found here: https://pbchub.org/
Coral Shores Behavioral Health	Coral Shores Behavioral Health offers behavioral health treatment services for adults, children, and adolescents.
	More information can be found here: https://coralshoresbehavioral.com/
CROS Ministries	CROS ministries offers food resources for residents, including food pantries, gleaning, the Caring Kitchen program, and the children's CROS Camp.
	More information can be found here: https://www.crosministries.org/
Delray Medical Center	Delray Medical Center offers services related to the Emergency Room, Bariatric Surgery, Cardiovascular health, Neurosciences, Orthopedics, Oncology, Rehabilitation, and more.
	More information can be found here: https://www.delraymedicalctr.com/
Diabetes Coalition of Palm Beach County	The Diabetes Coalition of Palm Beach County is an alliance of partners that work together to prevent diabetes and improve the lives of people living with diabetes through awareness, education, advocacy, and access to care.
	More information can be found here: https://diabetescoalitionpbc.org/
El Sol, Jupiter's Neighborhood Resource Center	El Sol, Jupiter's Neighborhood Resource Center, offers services such as a farmer's market, labor center, adult education programming, community gardens, food resources, health resources, and programming for children and families to increase literacy and create community connections.
	More information can be found here: https://friendsofelsol.org/
Families First of Palm Beach County	Families First of Palm Beach County offers programs such as Family Strengthening, Behavioral Health Services, Housing/Bridges to Success, and resources for parents.
	More information can be found here: https://familiesfirstpbc.org/
Federally Qualified Health Centers	Federally Qualified Health Centers (FQHC) are federally funded nonprofit health centers or clinics that serve medically underserved areas and populations. These centers provide primary care services regardless of a patient's ability to pay.

	More information can be found here: https://findahealthcenter.hrsa.gov/
Florida Community Health Centers, Inc.	Florida Community Health Centers, Inc. is a Federally Qualified Health Center that focuses on providing accessible, cost-effective, high-quality, and comprehensive health care to all residents. Services include telehealth, mental health and substance use services, care management, Women's Health, Behavioral Health, X-Rays, laboratories, health benefits coordination, Adult Primary Care, Pediatrics, Pharmacy, and more. More information can be found here: https://www.fchcinc.org/
Florida Department of Agriculture and Consumer Services	The Florida Department of Agriculture and Consumer Services offers programs and activities to support and promote Florida agriculture, protect the environment, safeguard consumers, and ensure the safety and wholesomeness of food. More information can be found here: https://www.fdacs.gov/
Florida Department of Health in Palm Beach County	The Florida Department of Health in Palm Beach County offers services and programs for residents, including immunizations, maternal child health, nutrition, school health, WIC, COVID-19 vaccinations, the Tobacco Control Program, 5210 Let's Go, Diabetes Prevention Programming, epidemiology, HIV/AIDS services, STD services, and Tuberculosis services. The Florida Department of Health in Palm Beach County also offers services related to emergency preparedness and response, as well as environmental health services related to beach water sampling, biomedical waste, licensing and regulations, and more. More information can be found here: https://palmbeach.floridahealth.gov/index.html
FoundCare, Inc.	FoundCare, Inc. is a nonprofit Federally Qualified Health Center with multiple locations throughout Palm Beach County. Services include Pediatric, Adult, and Geriatric Primary Care, Chronic Disease Management, Behavioral Health Services, Dentistry, Laboratory services, X-Rays, on-site Pharmacies, and Women's Health services and Screening Mammography. More information can be found here: https://www.foundcare.org/
Friends of Foster Children	Friends of Foster Children offers services, education, and resources to enrich the lives of those children and families impacted by foster care. More information can be found here: https://www.friendsoffosterchildren.com/

Genesis Community Health, Inc.	Genesis Community Health is a non-profit, federally qualified healthcare clinic that accepts most commercial insurances, as well as Medicaid and Medicare. Genesis Community Health also accepts self-pay patients on a sliding scale payment based upon household income and family size. Services include general medical care, dental services, women's health, mental health, and more. More information can be found here: https://gencomhealth.org/
Guardians of the Glades	Guardians of the Glades works with government officials, local businesses, community leaders, and residents to share information and promote resources in the Glades region. More information can be found here: https://guardiansoftheglades.com/
Health Care District of Palm Beach County	Health Care District of Palm Beach County is a Federally Qualified Health Center (FQHC) that offers health care services such as primary care clinics, skilled nursing care, health coverage, and school health programs. More information can be found here: https://www.hcdpbc.org/
Health Council of Southeast Florida	The Health Council of Southeast Florida offers services and resources to improve the health of residents by promoting access to quality health and human services. Initiatives include HIV education and prevention, services and support for persons living with HIV/AIDS, community health workers, health literacy, health research and data, the Florida Asthma Coalition, Healthy Kids Health Futures and the Florida's HEROs recognition, and much more. More information can be found here: https://www.hcsef.org/
Healthier Boynton Beach	Healthier Boynton Beach offers resources and education for caregivers in Boynton Beach. More information can be found here: https://healthierboyntonbeach.org/
Healthier Glades	Healthier Glades strives to support and empower the Glades community to improve the quality of life for residents through mini grants, behavioral health resources, healthy activities, youth advisory groups, advocacy groups, and more. More information can be found here: https://healthiertogetherpbc.org/our-communities/healthier-glades/

Healthier Jupiter works to address the social, economic, and environmental factors impacting health and provide resources and education on chronic disease risks and prevention.
More information can be found here: https://www.healthierjupiter.org/
Healthier Together works to reduce health disparities and increase capacity across the county to impact sustainable change related to health.
More information can be found here: https://healthiertogetherpbc.org/
Healthiest Weight Florida offers strategies, activities, and resources to promote healthy weight in Florida.
More information can be found here: https://www.healthiestweightflorida.com/index.html
The Hispanic Chamber of Commerce of Palm Beach County works to connect people, commerce, and community to build a stronger local economy.
More information can be found here: https://hispanicchamberpbc.com/
The Homeless Coalition of Palm Beach County works to end homelessness in Palm Beach County through funding, collaboration, and advocacy.
More information can be found here: https://homelesscoalitionpbc.org/
Jupiter Medical Center offers programs and services related to Cancer care, Pediatric services, Orthopedics, Stroke, Heart and Vascular health, support groups, urgent care, and more.
More information can be found here: https://www.jupitermed.com/
L.O.T. Health Services offers free medical services for residents. Across multiple service sites in the county, L.O.T. Health Services offers services related to Internal medicine, family practice, pediatrics, mental health, cardiology, neurology, general surgery, imaging services, vision, dental, and more.
More information can be found here: https://www.lothealthservices.org/
Lake Okeechobee Rural Health Network utilizes Community Health Workers to provide resident education, social support and advocacy, and linkage to needed community resources. Workshops, such as Type 2 Diabetes Self-Management and Chronic Disease Self-Management, and health insurance enrollment assistance are available.

Lakeside Medical Center	Lakeside Medical Center offers services related to birth/obstetrics, critical care, the emergency room, surgery, pediatrics, physical therapy, radiology, respiratory therapy, telemetry, and more. More information can be found here: https://www.hcdpbc.org/for-patients/hospital
Legal Aid Society of Palm Beach County, Inc.	Legal Aid Society offers no-cost legal assistance, as well as community education and outreach programs. Practice areas include family, elderly, health, children, and immigration law. More information can be found here: https://legalaidpbc.org/
Let's Move	Let's Move offers educational information and activities related to healthy eating and active living. Although the national campaign under the Obama administration is no longer updated, local efforts continue. More information can be found here: https://letsmove.obamawhitehouse.archives.gov/
Lighthouse for the Blind of the Palm Beaches	Lighthouse for the Blind of the Palm Beaches provides comprehensive developmental services for babies who are blind or visually impaired, educational resources for parents and caregivers, age-appropriate instruction and activities for kindergarten through High School youth, and personal, vocational, and educational training related to daily living skills, orientation and mobility, and assistive technology for adults. More information can be found here: https://lhpb.org/
Lost Tree Foundation	Lost Tree Foundation grants funds to professionally managed, sustainable nonprofits to achieve the greatest impact, including impactful, grassroot efforts. More information can be found here: https://losttreefoundation.org/
March of Dimes, South Florida	March of Dimes provides research, advocacy, and education for mothers and babies, working to end preventable maternal health risks and deaths, preventable preterm birth and infant deaths, and health equity gaps for all families. More information can be found here: https://www.marchofdimes.org/

Mental Health America of the Palm Beaches	Mental Health America of the Palm Beaches works to build a supportive community where all residents can flourish through their clubhouses and Peer Place Well Being Center.
	More information can be found here: https://mhapalmbeaches.org/
MyClinic	MyClinic offers programs and services that focus on physical health, dental health, mental and behavioral health, food and nutrition needs, and more.
	More information can be found here: https://myclinicjupiter.org/
National Alliance on Mental Illness (NAMI) of Palm Beach County	National Alliance on Mental Illness (NAMI) of Palm Beach County offers free mental health support, online groups, resources, and education.
(NAMI) of Famil Beach County	More information can be found here: https://namipbc.org/
New Synagogue of Palm Beach	New Synagogue of Palm Beach offers community resources, youth programs, and community events.
	More information can be found here: https://www.newsynagogue.org/
Pahokee Housing Authority	The Pahokee Housing Authority offers career fairs, homebuyer workshops, computer labs, and housing services.
	More information can be found here: https://www.pahokeehousing.org/
Palm Beach Behavioral Health Coalition	The Palm Beach County Behavioral Health Coalition offers tools and resources for parents, youth, and neighborhoods to continue building a healthier, drug-free community, including resources related to Mental Health First Aid, substance use prevention and treatment, and HIV prevention.
	More information can be found here: https://pbcbhc.org/
Palm Beach Chamber of Commerce	The Palm Beach Chamber of Commerce brings together business and professional people in the Town of Palm Beach to support charitable endeavors, encourage the development of leadership for future generations, and ensure ethical standards of work and employment.
	More information can be found here: https://www.palmbeachchamber.com/
Palm Beach County Community Services Department	The Palm Beach County Community Services Department offers resources for rent and utilities, as well as homeless prevention and other health and human services community initiatives. More information can be found here: https://discover.pbcgov.org/

Palm Beach County Department of Housing and Economic Development	The Palm Beach County Department of Housing and Economic Development offers business programs, housing programs, mortgage and housing investment information, community development programs, and more. More information can be found here: https://discover.pbcgov.org/HED/Pages/default.aspx
Palm Beach County Fire Rescue	Palm Beach County Fire Rescue offers emergency services and non- emergency services, such as fire and arson investigations, building fire safety inspections, construction plan reviews, and community education presentations. Palm Beach County Fire Rescue also offers the Mobile Integrated Health Program that follows up with patients in need after 911 calls, and the CARES Team that offers emotional first aid for families and provides resource connections.
	https://discover.pbcgov.org/pbcfr/Pages/default.aspx
Palm Beach County Housing Authority	The Palm Beach County Housing Authority offers housing resources, such as the Housing Choice Voucher, public housing, and affordable housing, as well as community resource connections for residents.
	More information can be found here: http://www.pbchafl.org/
Palm Beach County Medical Society	Palm Beach County Medical Society unites physicians, advocates for the interests of physicians and their patients, and collaborates with others to improve the community's health. More information can be found here: https://www.pbcms.org/
Palm Beach County Victim Services	Palm Beach County Victim Services aids victims of sexual assault, domestic violence, homicide, and other violent crimes through crisis response, advocacy, therapy, and community awareness initiatives.
	More information can be found here: https://discover.pbcgov.org/publicsafety/victimservices
Palm Beach County Youth Services Department	Palm Beach County Youth Services Department offers education and resources to promote healthy children, the reduction of youth violence, education success, and works to build opportunities to reconnect youth to education, trade, trainings, and employment. The Youth Services Department also provides programs related to residential treatment and family counseling.
	More information can be found here: https://discover.pbcgov.org/youthservices

Palm Beach Harvest sources surplus food that would otherwise go to waste from grocery stores, hotels, and farmers to deliver groceries and hot meals to food insecure communities and families 365 days a year.
More information can be found here: https://palmbeachharvest.org/
The Palm Beach North Chamber of Commerce offers networking, events, and job postings.
More information can be found here: https://www.pbnchamber.com/
Palm Beach State College offers higher education and workforce training courses.
More information can be found here: https://www.palmbeachstate.edu/#
The Palm Beach Transportation Planning Agency (TPA) is the federally designated Metropolitan Planning Organization (MPO) for Palm Beach County. The TPA works to provide cooperative, comprehensive, and continuing transportation planning and decision-making processes to improve transportation for residents.
More information can be found here: https://www.palmbeachtpa.org/
Palm Health Foundation works to build community partnerships, advocate for vulnerable community members, and inspire innovative solutions to lead change for better health.
More information can be found here: https://www.palmhealthfoundation.org/
Palm Tran is the public transit bus system run by the Palm Beach County Government.
More information can be found here: https://www.palmtran.org/
Quantum Foundation provides grant funding to improve engagement in health, increase access to health resources, and promote equitable community health.
More information can be found here: https://quantumfnd.org/
Rebel Recovery Florida offers support, advocacy, and education for people who have been personally affected by drug use, including those actively using drugs, entering recovery, in long-term recovery, or loved ones affected by problematic drug use.
More information can be found here: https://justin-kunzelman-7kk7.squarespace.com/
\\ I

Restoration Bridge International	Restoration Bridge International distributes food to anyone suffering from hunger, including food insecure communities, homeless populations, 12-step homes, and more.
	More information can be found here: http://www.restorationbridge.com/
Royal Poinciana Chapel	Royal Poinciana Chapel offers faith-based services and groups for adults, youth and children, those in their twenties and thirties, men, and women.
	More information can be found here: https://royalpoincianachapel.org/
Ruth & Norman Rales Jewish Family Services	Ruth and Norman Rales Jewish Family Services offers senior services, food and financial assistance, counseling and mental health services, family and children's services, and much more.
	More information can be found here: https://ralesjfs.org/#
Sandy Hook Promise	Sandy Hook Promise works to end school shootings and create a culture change that prevents violence and other harmful acts that hurt children through education, advocacy, and research.
	More information can be found here: https://www.sandyhookpromise.org/
School District of Palm Beach	The School District of Palm Beach County Food & Nutrition Services offers meal benefits for students, including free meals over the summer.
County	More information can be found here: https://www.palmbeachschools.org/students_parents
Sickle Cell Foundation of Palm Beach County & Treasure Coast, Inc.	Sickle Cell Foundation of Palm Beach County & Treasure Coast, Inc. provides information and funds education and services for persons with Sickle Cell Disease/Trait and their families in Indian River, Martin, Okeechobee, Palm Beach, and St. Lucie Counties.
	More information can be found here: https://www.sicklecellpbc.org/
Silver Sneakers	Silver Sneakers is a free fitness program for seniors that includes unlimited access to participating gyms and fitness centers in the network.
	More information can be found here: https://tools.silversneakers.com/
Southeast Florida Behavioral Health Network (SEFBHN)	Southeast Florida Behavioral Health Network (SEFBHN) works to develop, support, and manage an integrated network of behavioral health services to promote the emotional well-being and drug-free living of residents in Palm Beach, Indian River, Martin, Okeechobee, and St. Lucie Counties.

	More information can be found here: https://sefbhn.org/
St. Edward Catholic Church	St. Edward Catholic Church offers faith-based services and programs for community members.
	More information can be found here: https://stedwardpb.com/
St. Mary's Medical Center	St. Mary's Medical Center offers services related to the Emergency Room, Cardiovascular health, Neurology, Obstetrics, Orthopedics, Phsyical Therapy, Psychiatry, and more.
	More information can be found here: https://www.stmarysmc.com/home
Sunshine Health	Sunshine Health offers affordable Florida Medicaid, Medicare, and health insurance marketplace options.
	More information can be found here: https://www.sunshinehealth.com/
O mala mandal NI della mana da la da mana	SNAP provides nutrition benefits to supplement food budgets for those in need.
Supplemental Nutrition Assistance Program (SNAP)	More information can be found here: https://www.fns.usda.gov/snap/supplemental-nutrition-assistance-program
T. Leroy Jefferson Medical Society	T. Leroy Jefferson Medical Society works to improve health and wellness, access to quality care, and academic and career opportunities for underserved populations in Palm Beach County. T. Leroy Jefferson Medical Society offers mentoring, scholarships, health fairs, career days, symposiums, and more.
	More information can be found here: https://tljmedicalsociety.org/
Tabernacle Ministry Baptist Church	The Tabernacle Ministry Baptist Church offers community programs and services, including the U.B. Kinsey Educational and Community Center, which provides community space to combat the negative social determinants of health that affect low-income and underserved communities.
	More information can be found here: http://www.tabernaclewpb.org/
The Glades Initiative, Inc.	The Glades Initiative offers health and human service programs and resources in the Glades Area.
	More information can be found here: https://www.gladesinitiative.org/
The Guatemalan-Maya Center	The Guatemalan-Maya Center offers programs and resources for uprooted residents, including early-childhood education programs

	related to VPK, Preschool, After School, and In-Home programs, parent education and assistance, Citizenship classes, advocacy, and more.
	More information can be found here: https://www.guatemalanmaya.org/
The Lord's Place	The Lord's Place works to break the cycle of homelessness by offering housing options, job training and employment, wraparound care coordination for clients with intensive behavioral health, substance abuse, and serious medical concerns, reentry services for those in or recently released from incarceration, youth services, and more. More information can be found here: https://thelordsplace.org/
The Palm Beach County League of Cities, Inc.	The Palm Beach County League of Cities, Inc. offers advocacy grant programs, scholarships, and internship programs. The Palm Beach County League of Cities, Inc. also offers a job bank and civic engagement resources. More information can be found here: http://www.palmbeachcountyleagueofcities.com/
United Way of Palm Beach County	United Way of Palm Beach County works to ensure that everyone has access to a quality education, a place to live, financial stability, good medical care, and nutritious meals. More information can be found here: https://unitedwaypbc.org/
University of Florida/IFAS Extension Office in Palm Beach County	UF/IFAS offers services for residents, such as classes, workshops, and educational materials, as well as programs such as the Family Nutrition Program. More information can be found here: https://sfyl.ifas.ufl.edu/palm-beach/
Urban League of Palm Beach County	Urban League of Palm Beach County works to achieve social and economic equality for African Americans and other minorities. Urban League of Palm Beach County provides education, housing, employment, and health opportunities for residents to increase self-reliance and positive health outcomes. More information can be found here: https://ulpbc.org/
Urban Youth Impact	Urban Youth Impact serves the most at-risk inner-city youth in Palm Beach County through programs such as The Leadership Academy, Reframe, CREATE, summer camps, Jupiter Christian School at Urban Youth Impact, The Missions Program, and the E34 Mentoring program. More information can be found here: https://www.urbanyouthimpact.com/

am provides tritional assessment and rainings, and other
nd-services/clinical-and-
youth education and eenagers, programs such ment for community w.ymcaspbc.org/
and resources that work note peace, justice, ach County offers ence, rapid re-housing, ent Center, the Women's, economic justice e at: 561-640-9844 or 1-
\ \ \ \ \ \ \ \ \ \ \ \ \ \ \ \ \ \ \

SUSTAINABILITY OF EFFORTS

The Palm Beach County Community Health Advisory Council will oversee the CHIP process over the course of the next five years. This group will meet regularly to assess progress towards goals, strategy implementation, and activities. Frequent communication will take place and annually updated reports will be published for Advisory Council members, stakeholders, and community members to monitor and evaluate progress throughout the CHIP cycle. The Community Health Improvement Plan is a "living" document and will be updated and revised as needed to ensure the Plan is meeting the best interests of those it serves and is leading towards optimal impact. The Palm Beach County Advisory Council will consider updates to the CHIP and engage in a formal voting process before any revisions are made. The Advisory Council, HCSEF, DOH-PBC, and HCD also welcome input, feedback, and insights from community members, stakeholders, and partners throughout the CHIP cycle to ensure the plan is reaching its full potential in improving the health of Palm Beach County residents. Additionally, the Advisory Council will be engaged in a data collection initiative to gain deeper insights into the factors that impact the mental health and overall well-being of Palm Beach County residents. Research on the lived experience of residents can provide a better understanding of the perspectives and experiences of residents with mental health issues. However, existing data is limited in this area, as qualitative data is not easily measured or counted. SenseMaker, a narrative-based method of research used to identify patterns through storytelling, will be used to gather qualitative data to inform current and future iterations of the CHIP. Advisory Council partners will be engaged in the development and distribution of the tool and will use the findings to inform decision-making processes. By engaging and leveraging diverse community partners and resources throughout the CHIP, the Advisory Council ensures CHIP sustainability and impact.

TRACKING PROGRESS

The Palm Beach County Community Health Advisory Council will continuously monitor progress toward the CHIP goals, objectives, and strategies throughout the CHIP cycle. Formally, annual revisions will take place each year to update the CHIP with the most recently available data, findings, and progress towards the CHIP measures. On a bi-annual basis, HCSEF will reach out to key partners for activity measures and maintain and update an internal tracking system accordingly. Both objective data and activity measures will be reported at the Palm Beach County Community Health Advisory Council Meetings to provide progress snapshots to stakeholders, partners, and community members between the formal annual updates. HCSEF will report on the most recently available data indicators used to track the CHIP objectives. At these meetings the Community Health Advisory Council will also provide context and updates on CHIP objectives, strategies, and associated activities. All bi-annual updates will be outlined in the meeting materials distributed after the meeting to ensure equity in the distribution of information.

GET INVOLVED

Community health improvement is improvement of the community and it is done largely by the community. To that end, all stakeholders and residents are invited to participate in improving Palm Beach County's health.

For more information or to get involved in the county's health improvement activities, please contact:

Alma D. Martinez

Quality Improvement Manager
Customer Satisfaction Coordinator
Florida Department of Health in Palm Beach County
800 Clematis Street, Room 2-234
West Palm Beach, Florida 33401
Alma.martinez2@flhealth.gov

Phone: (561) 671-4091

APPENDIX A: PALM BEACH COUNTY COMMUNITY HEALTH ADVISORY COUNCIL LIST

First Name	Last Name	Organization
Abigail	Goodwin	Palm Health Foundation
Adam	Reback	Palm Beach County Community Services
Adam	Wyatt	Schmidt College of Medicine at Florida Atlantic University
Alé	Barthe	Caridad Center
Alejandro	Miguel	Florida Community Health Centers, Inc.
Alexa	Lee	Palm Beach County Behavioral Health Coalition
Allison	Jimenez	Hanley Foundation
Allison	Monbleau	School District of Palm Beach County
Alma	Martinez	Florida Department of Health Palm Beach County
Aloha	Blaza	Florida Atlantic University
Amy	Pepper	MyClinic
Ana	Martinez	Palm Beach County Behavioral Health Coalition
Andrea	Stephenson-Royster	Health Council of Southeast Florida
Andres	Torrens	Families First of Palm Beach County
Angeleta	Gray	Health Care District of Palm Beach County
Angie	Swenson	Health Care District of Palm Beach County
Ann	Berner	Southeast Florida Behavioral Health Network
Austin	Wright	Rebel Recovery
Beth	Levine	Ruth & Norman Rales Jewish Family Services
Brian	Lohmann	Health Care District of Palm Beach County
Brian	Ruscher	Palm Beach Transportation Planning Agency
Brittani	Jean-Philippe	American Heart Association
Carla	Newman	Coral Shores Behavioral Health
Carol	Rodriguez	Catholic Charities of Palm Beach
Carol	Roberts	Health Care District of Palm Beach County
Carol	Jones-Gilbert	Palm Beach County Housing Authority
Caroline	Valencia	March of Dimes
Carrie	Browne	Palm Health Foundation
Cecilia	Escorbore	Florida Community Health Centers, Inc.
Chris	Irizarry	Health Care District of Palm Beach County
Chris	Tress	Urban Youth Impact

		The Health Insurance Navigation Program through Epilepsy Alliance
Christine	Pelaez-Peña	Florida
Christine	Koehn, PhD	Lost Tree Foundation
Christopher	Irizarry	FoundCare
Cindy	Wides	Alpert Jewish Family & Children's Service
Claudia	Lawler	Easter Seals
Clinton B.	Forbes	Palm Tran
Connie	Siskowski	Caregiving Youth Project
Danielle	Hartman	Ruth & Norman Rales Jewish Family Services
Danielle	Hanson	United Way of Palm Beach County
Darcy	Davis	Health Care District of Palm Beach County
David	Kendle	C.L. Brumback Primary Care Clinics
David	Martin Rafaidus	Palm Beach County Department of Community Services
DeAnna	Warren	Genesis Community Health
Debbie	Robinson	Health Care District of Palm Beach County
Debby	Walters	Diabetes Coalition of Palm Beach County
Deborah	Morgan	Palm Beach Harvest
Diana	Gomez	AmBetter Sunshine Health/WellCare
Diana	Stanley	The Lord's Place
Diane	Smith	The Health Insurance Navigation Program through Epilepsy Alliance Florida
Diane	Wyatt	School District of Palm Beach County
Don	Hill	Area Agency on Aging
Don	Chester	St. Mary's Medical Center
Donald	Burgess	Chamber of Commerce of Palm Beach
Donia	Roberts	Lakeside Health Advisory Board
Dr. Amit	Rastogi, MD, MHCM	Jupiter Medical Center
Dr. Belma	Andric	Health Care District of Palm Beach County
Dr. Karen	Gilbert	Alzheimer's Community Care
Dr. Seth	Bernstein	United Way of Palm Beach County
Dr. Shayna	Ginsburg	Palm Beach County Youth Services
Dwanne	Clayton	Palm Beach Neuroscience Institute, Memory Disorder Clinic
Elizabeth	Clarke	Children's Services Council of Palm Beach County
Erika	Geiger	Florida Department of Health Palm Beach County
Florenzia	Davis	Tabernacle Missionary Baptist Church
Geoffery	Stanley	211 Palm Beach Treasure Coast

Greg	Gabriel	Palm Beach Transportation Planning Agency
Gus	Wessel	Palm Beach County Community Services - Youth Services
lan	Stone	The Hub
Jacqueline	Lobban-Marsan	Florida Department of Health Palm Beach County
James	Green	Palm Beach County Department of Community Services
James	Rinehart	Palm Beach Transportation Planning Agency
Jamie	Estremera-Fitzgerald	Area Agency on Aging
Jamie-Lee	Bradshaw	Community Partners of South Florida
Janet	Moreland	Lakeside Medical Center
Jason	Hagensick	YMCA of South Palm Beach County
Jeff	Kadel	Palm Beach County Substance Awareness Coalition
Jennice	Chewlin	Chewlin & Associates
Jennifer	Rey	Aid to Victims of Domestic Abuse, Inc. (AVDA)
Jenny	Buntin	University of Florida/IFAS Extension Family Nutrition Program (FNP) in Palm Beach County
Jerry	Leakey	Legal Aid Society
Jessica	Mendez	Florida Atlantic University, Community Health Center
JeTawn	Shannon	School District of Palm Beach County
Joanna	Peluso	Healthier Jupiter
Joanna	Reid-Enoise	Palm Beach County
Jodi	Greenblatt	Community Partners of South Florida
Jon	Van Arnam	Palm Beach County
Jonathan	B. Brown	Department of Housing and Economic Development
Joy	Braithwaite	Palm Beach State College
Judy	Goodman, Esq	Palm Beach Civic Association Health Care Committee
Julia	Dattolo	CareerSource Palm Beach County
Julia	Hale	Lakeside Health Advisory Board
Julie	Swindler	Families First of Palm Beach County
Jyothi	Gunta, MD	Florida Department of Health Palm Beach County
Kaley	Newby	211 Palm Beach Treasure Coast
Kaliba	Andrews	YWCA of Palm Beach County
Kara-Ann	Valentine	Palm Beach Atlantic University
Karen	Gilbert	Alzheimer's Community Care
Karen	Harris	Health Care District of Palm Beach County
Karen	Harwood	Palm Beach County Medical Society

Karis	Engle	Glades Initiative
Katherine	Murphy	NAMI Palm Beach County
Kathleen	Mason	United Way of Palm Beach County
Kathryn	Salerno	Broward Health
Kelly Skidmore	Wiles	Palm Beach County Medical Society
Kevin	Jones	Tabernacle Missionary Baptist Church
Kristina	Baker	Mental Health America
Laura	Kallus	Caridad Center
Laura	Barry	Community Partners of South Florida
Laurel	Dalton	T. Leroy Jefferson Medical Society
Lauren	Zuchman	BeWellPBC
Lauren	Scirrotto	Center for Child Counseling
Levi	McCollum	Palm Tran
Linda	Roman	Community Foundation for Palm Beach and Martin Counties
Lindsay	Slattery-Cerny	Southeast Florida Behavioral Health Network
Lisa	Williams-Taylor	Children's Services Council of Palm Beach County
Lisa	Vreeland	Florida Department of Health Palm Beach County
Liz	Cabral	United Way of Palm Beach County
Lynda	Charles	Community Partners of South Florida
Magdalena	Prieto	School District of Palm Beach County
Maggie	Gill	Delray Medical Center
Maria	Ortega	Florida Atlantic University
Marie	Charleus	Palm Beach County Behavioral Health Coalition
Marsha	Martino	NAMI Palm Beach County
Martha	Putnam	Friends of Foster Children
Mary	Barnes	Alzheimer's Community Care
Mary	Allen	Lighthouse for the Blind of the Palm Beaches
Mary	Robosson	Palm Beach Civic Association
Matthew	Masa	Palm Beach Transportation Planning Agency
Maureen	McCarthy	Area Agency on Aging
Melanie	Afanador	Aid to Victims of Domestic Abuse, Inc. (AVDA)
Melanie	Parker	Restoration Bridge International
Micah	Robbins	Palm Beach County Behavioral Health Coalition
Michele	Lutz	Caron Treatment Centers
Nancy	Yarnall	Area Agency on Aging

Nancy	Banner	Health Care District of Palm Beach County
Nancy	McConnell	Rebel Recovery
Natasha	Ramlagan	Jackson Drugs LLC
Nathan	Landsbaum	Sunshine Health
Noel	Martinez	Palm Beach North Chamber of Commerce
Patrice	Schroeder	211 Palm Beach Treasure Coast
Patrick	McNamara	Palm Health Foundation
Patrick	Franklin	Urban League of Palm Beach County
Paula	Triana	School District of Palm Beach County
Pedro	Cunha	United Way of Palm Beach County
Philip	Tobin	Palm Beach Atlantic University
Rabbi Barak	Bar-Chaim	New Synagogue of Palm Beach
Randee	Gabriel	211 Palm Beach Treasure Coast
Randy	Palo	Children's Services Council of Palm Beach County
Reginald	Duren	Palm Beach County Fire Rescue
Rene	Barajas	Florida Department of Health Palm Beach County
Renee	Layman	Center for Child Counseling
Rev. Dr. Robert	Norris	Royal Poinciana Chapel
Richard	Wahrburg	The Health Insurance Navigation Program through Epilepsy Alliance Florida
Richard	Radcliffe	The Palm Beach County League of Cities, Inc.
Rick	Roche	Health Care District of Palm Beach County
Robert	Rease	Lakeside Health Advisory Board
Robin	Nierman	YMCA of South Palm Beach County
Rocio	Lopez	Catholic Charities of Palm Beach
Rosie	Johnson	Aid to Victims of Domestic Abuse, Inc. (AVDA)
Ruth	Mageria	CROS Ministries
Sadia	Raham	T. Leroy Jefferson Medical Society
Sally	Chester	Homeless Coalition
Sandra	Dominguez	Caridad Center
Scott	Hansel	Community Partners of South Florida
Shannon	Hawkins	Quantum Foundation
Sharon	L'Herrou	211 Palm Beach Treasure Coast
Shaundelyn	Emerson	YWCA of Palm Beach County
Shea	Spencer	YWCA of Palm Beach County

Shelby	Swiderski	Mental Health America
Sheree	Wolliston	American Heart Association
Sister Jo	Streva	St. Edward Catholic Church
Sonja	Holbrook	Palm Beach County
Sue	Goulding	Jupiter Medical Center
Susan	Foley	Palm Beach County Behavioral Health Coalition
Suzanne	Whitbeck	El Sol Neighborhood Resource Center
Suzanne	Cordero	El Sol Neighborhood Resource Center
Taisha	Pierre Merite	Hanley Foundation
Tammy	Fields	Palm Beach County Youth Services Department
Taruna	Malhotra	Palm Beach County Board of County Commissioners
Terri	Shermett	United Way of Palm Beach County, Hunger Relief Plan
Terry	Megiveron	Palm Beach County Youth Services Department (Birth to 22)
Thomas	Boiton	Citizens for Improved Transit
Tom	Cleare	Health Care District of Palm Beach County
Trish	Ernst	Area Agency on Aging
Usleur	Cook	Florida Department of Health Palm Beach County
Valentina	Facuse	Palm Beach Transportation Planning Agency
Valerie	Messineo	Palm Beach County Youth Services Department (Birth to 22)
Valerie	Neilson	Palm Beach Transportation Planning Agency
Wilhelmina	Lewis	Florida Community Health Centers, Inc.
Winter	Jones	Palm Beach County Victims Services