

# HIV Surveillance Monthly Reports

**Please Note**: "Current HIV Infection data by year of report reflects any case meeting the CDC definition of 'HIV infection' which includes all newly reported HIV cases and newly reported AIDS cases with no previous report of HIV in Florida. If a case is later identified as being previously diagnosed and reported from another state, the case will no longer be reflected as a Florida case and the data will be adjusted accordingly. Data from the most recent calendar year (2016) are considered provisional and therefore should not be used to confirm or rule out an increase in newly diagnosed cases in Florida. The final year-end numbers are generated in July of the following year, after duplicate cases are removed from the dataset, as is customary of HIV surveillance in the US. "

Psyche H. Doe

HIV Surveillance Program Manager Florida Health- Palm Beach County 1050 West 15th Street 2nd Floor, Room 18 Riviera Beach, FL 33404 (561) 840-3137 (office) (561) 402-9773 (cell)

Mission: To protect, promote & improve the health of all people in Florida through integrated state, county & community efforts.

# **Reportable Diseases/Conditions in Florida**

Practitioner List (Laboratory Requirements Differ)

Effective June 4, 2014



## Did you know that you are required\* to report certain diseases to your local county health department?

1 Report immediately 24/7 by phone upon initial suspicion or laboratory test order Report immediately 24/7 by phone

Reurotoxic shellfish poisoning

- **Birth Defects**
- + Congenital anomalies

## + Neonatal abstinence syndrome (NAS)

#### Cancer

Cancer, excluding non-melanoma ÷ skin cancer and including benign and borderline intracranial and CNS tumors

### **HIV/AIDS**

- Acquired immune 44 deficiency syndrome (AIDS)
- Human immunodeficiency virus (HIV) infection
- HIV, exposed infants <18 months old born to an HIV-infected woman

#### STDs

- Chancroid
- Chlamydia
- Conjunctivitis in neonates <14 days old
- Gonorrhea
- Granuloma inguinale
- Herpes simplex virus (HSV) in infants <60 days old with disseminated infection and liver involvement; encephalitis; and infections limited to skin, eyes, and mouth; anogenital HSV in children <12 years old
- Human papillomavirus (HPV), associated laryngeal papillomas or recurrent respiratory papillomatosis in children <6 years old; anogenital papillomas in children <12 years old
- Lymphogranuloma venereum (LGV)
- Syphilis
- Syphilis in pregnant women and neonates

### Tuberculosis

**Tuberculosis (TB)** 

### All Others

- Outbreaks of any disease, any case, cluster of cases, or exposure to an infectious or non-infectious disease, condition, or agent found in the general community or any defined setting (e.g., hospital, school, other institution) not listed that is of urgent public health significance
- Amebic encephalitis
- Anthrax
- Arsenic poisoning
- Arboviral diseases not otherwise listed

- Botulism, foodborne, wound, and unspecified Botulism, infant **Brucellosis** California serogroup virus disease
- Campylobacteriosis
- Carbon monoxide poisoning
- Chikungunya fever
- 2
- Chikungunya fever, locally acquired Cholera (Vibrio cholerae type O1)
- Ciguatera fish poisoning
- Creutzfeldt-Jakob disease (CJD)
- Cryptosporidiosis
- Cyclosporiasis
- **Dengue fever**
- æ Dengue fever, locally acquired

### Diphtheria

- Eastern equine encephalitis
- Ehrlichiosis/anaplasmosis
- Escherichia coli infection, Shiga toxinproducing
- Giardiasis, acute
- Glanders
- Haemophilus influenzae invasive disease in children <5 years old
- Hansen's disease (leprosy)
- **Hantavirus infection**
- Hemolytic uremic syndrome (HUS)
- 2 Hepatitis A
- Hepatitis B, C, D, E, and G
- Hepatitis B surface antigen in pregnant . women or children <2 years old
- Herpes B virus, possible exposure
- Influenza A, novel or pandemic strains
- Influenza-associated pediatric mortality 2 in children <18 years old
- Lead poisoning
- Legionellosis
- Leptospirosis
- Listeriosis
- Lyme disease
- Malaria
- Measles (rubeola)
- Melioidosis
- Meningitis, bacterial or mycotic
- Meningococcal disease
- Mercury poisoning

- 2 **Pertussis** Pesticide-related illness and injury, acute Plaque **Poliomyelitis Psittacosis (ornithosis) Q** Fever 2 Rabies, animal or human Rabies, possible exposure **Ricin toxin poisoning Rocky Mountain spotted fever and** other spotted fever rickettsioses Rubella St. Louis encephalitis Salmonellosis Saxitoxin poisoning (paralytic shellfish poisoning) Severe acute respiratory disease syndrome associated with coronavirus infection Shigellosis **Smallpox** Staphylococcal enterotoxin B æ poisoning Staphylococcus aureus infection, intermediate or full resistance to vancomycin (VISA, VRSA) Streptococcus pneumoniae invasive disease in children <6 years old Tetanus **Trichinellosis (trichinosis)** Tularemia Typhoid fever (Salmonella serotype Typhi) Typhus fever, epidemic Vaccinia disease Varicella (chickenpox) Venezuelan equine encephalitis Vibriosis (infections of Vibrio species and closely related organisms, excluding Vibrio cholerae type O1)
  - I Viral hemorrhagic fevers
  - West Nile virus disease
  - Yellow fever

\*Section 381.0031 (2), Florida Statutes (F.S.), provides that "Any practitioner licensed in this state to practice medicine, osteopathic medicine, chiropractic medicine, naturopathy, or veterinary medicine; any hospital licensed under part I of chapter 395; or any laboratory licensed under chapter 483 that diagnoses or suspects the existence of a disease of public health significance shall immediately report the fact to the Department of Health." Florida's county health departments serve as the Department's representative in this reporting requirement. Furthermore, Section 381.0031 (4), F.S. provides that "The department shall periodically issue a list of infectious or noninfectious diseases determined by it to be a threat to public health and therefore of significance to public health and shall furnish a copy of the list to the practitioners...

2 Report next business day + Other reporting timeframe

Mumps



# **Palm Beach Newly Diagnosed Adult AIDS & HIV Infection Cases** January-July 2016

Race	e/ Ethnicity	AIDS Cases (n)	Total (%)	HIV Cases (n)	Total (%)
Hispanic	All Races	18	17%	48	20%
Non Hispanic	Black	59	57%	109	46%
	White	23	22%	74	31%
	Other**	3	3%	5	2%
Total	1	103	100%	236	100%
Ge	ender***				
Female		33	32%	63	27%
Male		70	68%	173	73%
Total		103	100%	236	100%
Diag	gnosis Age				
13-19		2	2%	7	3%
20-24		2	2%	26	11%
25-29		15	15%	35	15%
30-39		23	22%	62	26%
40-49		21	20%	35	15%
<mark>50-59</mark>	50-59		26%	44	19%
60-64	60-64		10%	13	6%
65-69		3	3%	9	4%
70+		0	0%	5	2%
Total		103	100%	236	100%
Risk	/ Exposure				
Heterosexual Co	ontact	44	43%	51	22%
IDU (injected drug use)		5	5%	7	3%
MSM (men who have sex with men)		27	26%	98	42%
MSM & IDU (r with men & inje	nen who have sex ect drug)	5	5%	7	3%
Perinatal		2	2%	1	0%
NIR (no identifi	ed risk)	20	19%	72	31%
Total		103	100%	236	100%

HIV data includes those cases that have converted to AIDS. These HIV cases cannot be added with AIDS cases to get combined totals since the categories are not mutually exclusive.

Data Source: FL DOH, Bureau of Communicable Diseases, HIV/AIDS and Hepatitis Section, data as of July 31, 2016.

**Note**: Data are for persons >13 years of age for all categories. This data does not include Department of Corrections cases. \*Other includes all races not listed above. \*\*There is not sufficient data to report transgender.



# Palm Beach Living HIV/ AIDS Cases

### Cumulative Data through July 2016

		Living AIDS		Living HIV		Total Living	
Rad	ce/ Ethnicity	Cases (N)	Total (%)	Cases (N)	Total (%)	Cases (N)	%
Hispanic	All Races	613	14%	564	15%	1177	14%
Non	Black	2919	66%	1987	53%	4906	60%
Hispanic	White	838	19%	1126	30%	1964	24%
	Other*	71	2%	57	2%	128	2%
Total		4441	100%	3734	100%	8175	100%
	G <b>ender**</b>						
Female		1690	38%	1324	35%	3014	37%
Male		2751	62%	2410	65%	5161	63%
Total		4441	100%	3734	100%	8175	100%
	Age						
00-04		1	0%	2	0%	3	0%
05-12		2	0%	11	0%	13	0%
13-19		25	1%	29	1%	54	1%
20-29		167	4%	413	11%	580	7%
30-39		442	10%	708	19%	1150	14%
40-49		1092	25%	896	24%	1988	24%
<u>50-59</u>		1610	36%	1023	27%	2633	32%
60-64		516	12%	314	8%	830	10%
65-69		315	7%	187	5%	502	6%
70+		271	6%	151	4%	422	5%
Total		4441	100%	3734	100%	8175	100%
Ris	k/ Exposure						
Heterosex	ual Contact	2436	55%	1597	43%	4033	<mark>49%</mark>
IDU (injec	ted drug use)	296	7%	178	5%	474	6%
MSM (me	n who have sex	1139	26%	1421	38%	2560	31%
with men)		1157	2070	1121	5070	2500	5170
	DU (men who have nen & inject drug)	77	2%	86	2%	163	2%
NIR (no id	lentified risk)	394	9%	396	11%	790	10%
Perinatal		86	2%	53	1%	139	2%
Other		13	0%	3	0%	16	0%
Total		4441	100%	3734	100%	8175	100%

\* Other includes all races not listed above. \*\*There is not sufficient data to report transgender.

Data Source: FL DOH, Bureau of Communicable Diseases, HIV/AIDS and Hepatitis Section, data as of July 31, 2016.

*Note* : *This living data represents HIV disease cases currently living in Palm Beach County, regardless of where they were diagnosed.* This data does not include Department of Corrections cases. The age groups for people living with HIV/AIDS are for current age.



# Palm Beach Living HIV/ AIDS by Eastern/ Western County

Cumulative Data through July 2016

		Eastern Palm Beach Living HIV/AIDS*		Western Palm Beach Living HIV/ AIDS **		Total Palm Beach Living	
Race/ Eth	nicity	Cases (N)	Total (%)	Cases (N)	Total (%)	Cases (N)	Total (%)
Hispanic	All Races	1138	15%	39	6%	1177	14%
Non	Black	4319	57%	587	89%	4906	60%
Hispanic	White	1937	26%	27	4%	1964	24%
	Other***	120	2%	8	1%	128	2%
Total		7514	100%	661	100%	8175	100%
Gender							
Female		2739	36%	275	42%	3014	37%
Male		4775	64%	386	58%	5161	63%
Total		7514	100%	661	100%	8175	100%
Diagnosis	Age						
00-04		2	0%	1	0%	3	0%
05-12		13	0%	0	0%	13	0%
13-19		45	1%	9	1%	54	1%
20-29		539	7%	41	6%	580	7%
30-39		1089	14%	61	9%	1150	14%
40-49		1849	25%	139	21%	1988	24%
50-59		2430	32%	203	31%	2633	32%
60-64		753	10%	77	12%	830	10%
65-69		438	6%	64	10%	502	6%
70+		356	5%	66	10%	422	5%
Total		7514	100%	661	100%	8175	100%
Risk/ Exp	osure						
Heterosexua	l Contact	3562	47%	471	71%	4033	49%
IDU (injecte	ed drug use)	439	6%	35	5%	474	6%
MSM (men with men)	who have sex	2485	33%	75	11%	2560	31%
MSM & ID have sex wit inject drug)	th men &	161	2%	2	0%	163	2%
NIR (no ide	ntified risk)	733	10%	57	9%	790	10%
Perinatal Ex	posure	118	2%	21	3%	139	2%
Other		16	0%	0	0%	16	0%
Total		7514	100%	661	100%	8175	100%

\*\*\* Other includes all races not listed above.

\*\* Western Palm Beach includes Belle Glade, Pahokee, South Bay, Canal Point, Lake Harbor and Bryant.

\* Eastern Palm Beach includes all cities not listed as Western Palm Beach.

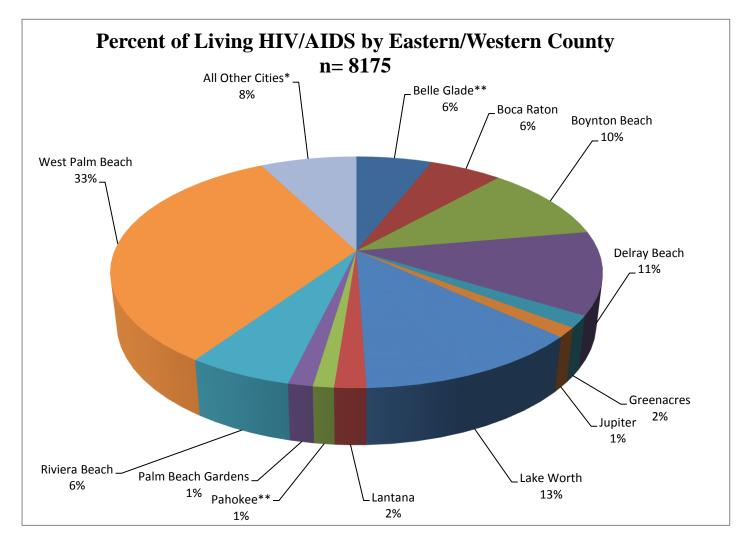
Data Source: FL DOH, Bureau of Communicable Diseases, HIV/AIDS and Hepatitis Section, data as of July 31, 2016.

Note: This data does not include Department of Corrections cases.

This living data represents HIV disease cases currently living in Palm Beach County, regardless of where they were diagnosed.

# Palm Beach Living HIV/AIDS Cases Currently Living in Palm Beach County

	Eastern/ Western Living HIV/AIDS	Percent of
City	Cases	Living Cases
Belle Glade**	487	6%
Boca Raton	465	6%
Boynton Beach	865	11%
Delray Beach	944	12%
Greenacres	136	2%
Jupiter	110	1%
Lake Worth	1036	13%
Lantana	143	2%
Pahokee**	94	1%
Palm Beach Gardens	112	1%
Riviera Beach	475	6%
West Palm Beach	2688	33%
All Other Cities*	620	8%
Total	8175	100%



Data Source: FL DOH, Bureau of Communicable Diseases, HIV/AIDS and Hepatitis Section, data as of July 31, 2016.

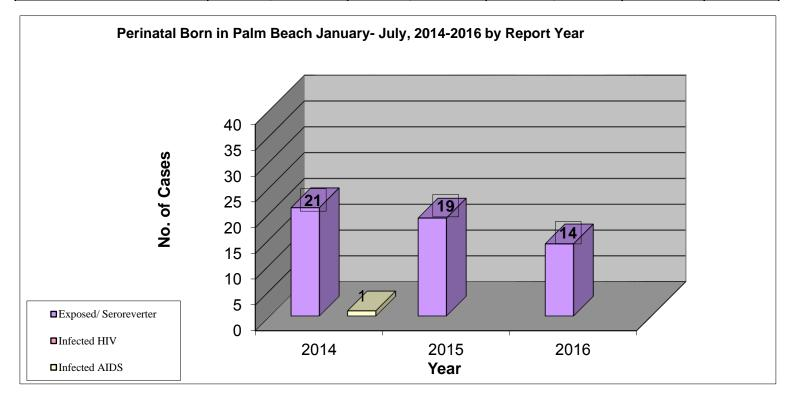
\* Other cities is a combination of the cities that had less than 100 cases per city.

\*\* Western Palm Beach includes Belle Glade, Pahokee, South Bay, Canal Point, Lake Harbor and Bryant.

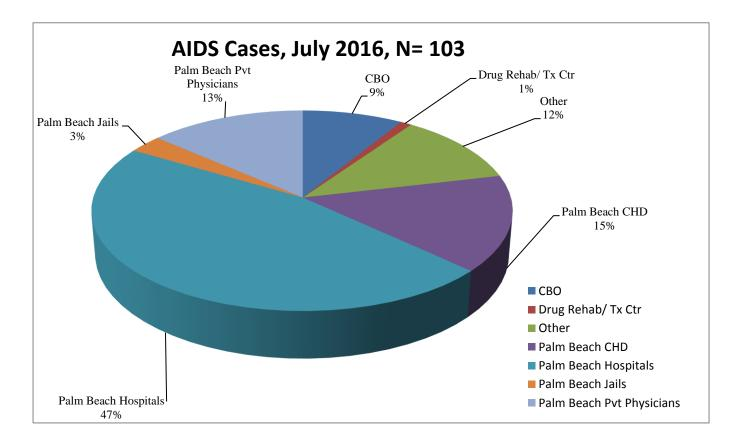
\*\*\* Eastern Palm Beach includes all cities not listed as Western Palm Beach.

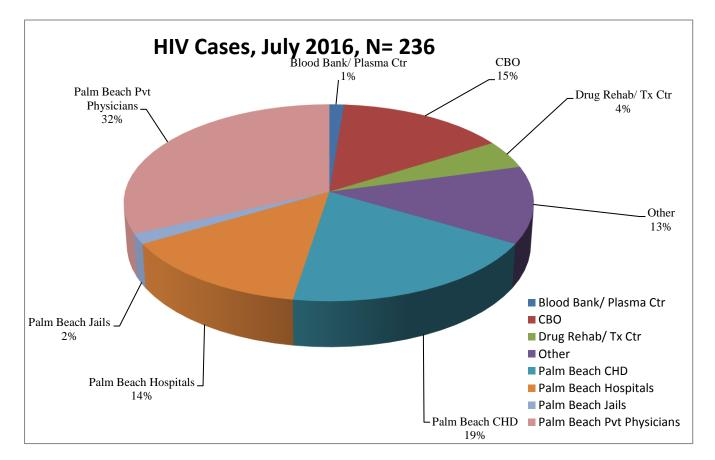
Note: This living data represents HIV disease cases currently living in Palm Beach County, regardless of where they were diagnosed.

Palm Beach Perinatal by Month/Year of Birth								
	July	July 2014 July 2015 July 2016 2014-2015 201						2015-2016
	No.	% Exposed	No.	% Exposed	No. 9	Exposed	% Change	% Change
No. Exposed/ Seroreverter	21	95%	19	100%	14	100%	-10%	-26%
No. Infected HIV (not AIDS)	0	0%	0	0%	0	0%	0%	0%
No. Infected AIDS	1	5%	0	0%	0	0%	0%	0%
Total Born	22		19		14			



Data Source: FL DOH, Bureau of Communicable Diseases, HIV/AIDS and Hepatitis Section, data as of July 31, 2016.







# **Data Request and Disease Reporting Information**

## **Request Data Information**

**For specific data request** or to be added to our local HIV Surveillance statistics and reports distribution list, please call HIV Surveillance Manager at (561) 840-3137 or email <u>Psyche.Doe@flhealth.gov</u>.

**For State HIV/ AIDS statistics**, please visit the following website: <u>www.floridahealth.gov/diseases-and-conditions/aids/surveillance/</u>

For National HIV/AIDS statistics, please visit the following website: <u>www.cdc.gov/hiv/statistics/</u>

**Florida CHARTS** is a single Internet web site through which the general public, local health planners, researchers, Department of Health employees and others can easily access health indicator data at the community and statewide level for the State of Florida. Please visit the following website: <a href="https://www.floridacharts.com/charts/CommunicableDiseases/">www.floridacharts.com/charts/CommunicableDiseases/</a>

## **HIV/AIDS Disease Reporting Information**

For HIV/AIDS Reportable Disease reporting, please call any of the following HIV Surveillance staff:

Mailing Adress: Florida Health- Palm Beach County 1050 W. 15<sup>th</sup> Street Riviera Beach, FL 33404

**Psyche Doe** (561) 840-3137, no faxing allowed HIV Surveillance Manager

(561) 840-0144	Yolanda Jones	(561) 840-0161
m Consultant I	Human Services Progr	am Consultant I
	-	
(561) 840- 0151	Heidi Allen	(561) 840-0152
m Analyst (NIR Coordinator)	<b>Records</b> Technician	
	m Consultant I	m Consultant IHuman Services Progr(561) 840- 0151Heidi Allen

\*HIV test results are considered"super confidential" health information and should not be faxed.

## STD, TB and EPI Disease Reporting Information

Please contact the following offices for Reportable Diseases/Conditions other than HIV/AIDS:

STD Surveillance	<b>Phone</b> (561) 803-7326	<b>Fax</b> (561) 840-0148
TB Surveillance	(561) 803-7342	(561) 840-0171
EPI Surveillance	(561) 671-4184	(561) 837-5330

EPI Surveillance After Hours (561) 840-4500, after 5:00 pm and weekends

# For a list of Reportable Disease/Conditions, please see attached list. Please note the Reportable Diseases/Conditions in Florida List has been revised, as of June 4, 2014.

\*Section 381.0031 (2), Florida Statutes (F.S.), provides that "Any practitioner licensed in this state to practice medicine, osteopathic medicine, chiropractic medicine, naturopathy, or veterinary medicine; any hospital licensed under part I of chapter 395; or any laboratory licensed under chapter 483 that diagnoses or suspects the existence of a disease of public health significance shall immediately report the fact to the Department of Health." Florida's county health departments serve as the Department's representative in this reporting requirement. Furthermore, Section 381.0031 (4), F.S. provides that "The department shall periodically issue a list of infectious or noninfectious