

HIV Surveillance Monthly Reports

Please Note: "Current HIV Infection data by year of report reflects any case meeting the CDC definition of 'HIV infection' which includes all newly reported HIV cases and newly reported AIDS cases with no previous report of HIV in Florida. If a case is later identified as being previously diagnosed and reported from another state, the case will no longer be reflected as a Florida case and the data will be adjusted accordingly. Data from the most recent calendar year (2015) are considered provisional and therefore should not be used to confirm or rule out an increase in newly reported cases in Florida. The final year-end numbers are generated in July of the following year, after duplicate cases are removed from the dataset, as is customary of HIV surveillance in the US. "

Osyche H. Doe

HIV Surveillance Program Manager Florida Health- Palm Beach County 1050 West 15th Street 2nd Floor, Room 18 Riviera Beach, FL 33404 (561) 840-3137 (office) (561) 402-9773 (cell)

Mission: To protect, promote & improve the health of all people in Florida through integrated state, county & community efforts.



Data Request and Disease Reporting Information

Request Data Information

For specific data request or to be added to our local HIV Surveillance statistics and reports distribution list, please call HIV Surveillance Manager at (561) 840-3137 or email Psyche.Doe@flhealth.gov.

For State HIV/ AIDS statistics, please visit the following website: www.floridahealth.gov/diseases-and-conditions/aids/surveillance/

For National HIV/AIDS statistics, please visit the following website: www.cdc.gov/hiv/statistics/

Florida CHARTS is a single Internet web site through which the general public, local health planners, researchers, Department of Health employees and others can easily access health indicator data at the community and statewide level for the State of Florida. Please visit the following website: www.floridacharts.com/charts/CommunicableDiseases/

HIV/AIDS Disease Reporting Information

For HIV/AIDS Reportable Disease reporting, please call any of the following HIV Surveillance staff:

Mailing Adress: Florida Health- Palm Beach County 1050 W. 15th Street Riviera Beach, FL 33404

Psyche Doe (561) 840-3137, no faxing allowed HIV Surveillance Manager

Lotoriea Barnett (561) 840-0144 **Yolanda Jones** (561) 840-0161 Human Services Program Consultant I Human Services Program Consultant I

Tagan Holland (561) 840-0151 **Velesia Peart** (561) 840-0152

Human Services Program Analyst (NIR Coordinator) Records Technician

STD, TB and EPI Disease Reporting Information

Please contact the following offices for Reportable Diseases/Conditions other than HIV/AIDS:

	Phone	Fax
STD Surveillance	(561) 803-7326	(561) 840-0148
TB Surveillance	(561) 803-7342	(561) 840-0171
EPI Surveillance	(561) 671-4184	(561) 837-5330

EPI Surveillance After Hours (561) 840-4500, after 5:00 pm and weekends

For a list of Reportable Disease/Conditions, please see attached list. Please note the Reportable Diseases/Conditions in Florida List has been revised, as of June 4, 2014.

*Section 381.0031 (2), Florida Statutes (F.S.), provides that "Any practitioner licensed in this state to practice medicine, osteopathic medicine, chiropractic medicine, naturopathy, or veterinary medicine; any hospital licensed under part I of chapter 395; or any laboratory licensed under chapter 483 that diagnoses or suspects the existence of a disease of public health significance shall immediately report the fact to the Department of Health." Florida's county health departments serve as the Department's representative in this reporting requirement. Furthermore, Section 381.0031 (4), F.S. provides that "The department shall periodically issue a list of infectious or noninfectious



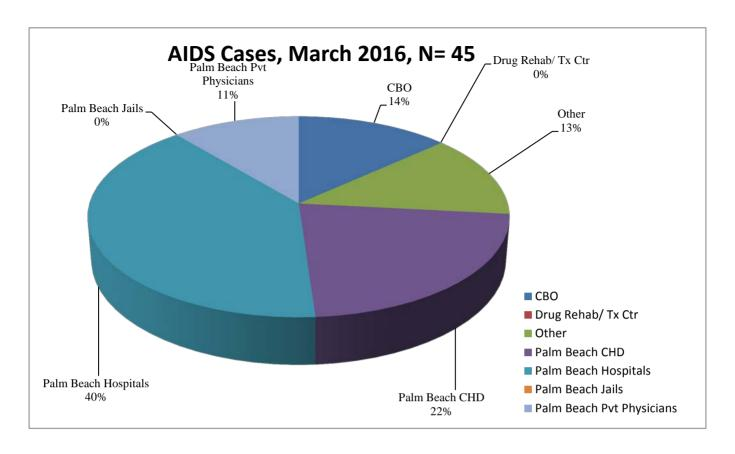
Palm Beach Newly Reported Adult AIDS & HIV Infection Cases March 2016

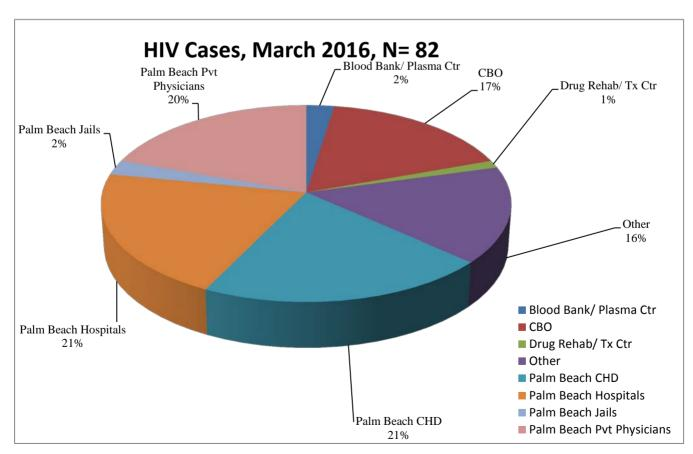
Water 2010								
Race	/ Ethnicity	AIDS Cases (n)	Total (%)	HIV Cases (n)	Total (%)			
Hispanic	All Races	9	20%	17	21%			
Non Hispanic	Black	26	58%	38	46%			
	White	8	18%	23	28%			
	Other**	2	4%	4	5%			
Total	<u> </u>	45	100%	82	100%			
Ge	nder***							
Female		17	38%	23	28%			
Male		28	62%	59	72%			
Total		45	100%	82	100%			
Diag	gnosis Age							
13-19		1	2%	5	6%			
20-24		0	0%	8	10%			
25-29		5	11%	14	17%			
30-39		9	20%	17	21%			
40-49		11	24%	13	16%			
50-59		13	29%	17	21%			
60-64		4	9%	5	6%			
65-69		1	2%	3	4%			
70+		1	2%	0	0%			
Total		45	100%	82	100%			
Risk	Exposure							
Heterosexual Co	ontact	20	44%	20	24%			
IDU (injected da	<u> </u>	1	2%	2	2%			
MSM (men who have sex with men)		9	20%	32	39%			
`	nen who have sex	1	2%	3	4%			
with men & inject drug) Perinatal		1	2%	1	1%			
NIR (no identifi	ed risk)	13	29%	24	29%			
Total	Cu 115K)	45	100%	82	100%			
- 5001		40	100 70	04	100/0			

HIV data includes those cases that have converted to AIDS. These HIV cases cannot be added with AIDS cases to get combined totals since the categories are not mutually exclusive.

Data Source: FL DOH, Bureau of Communicable Diseases, HIV/AIDS and Hepatitis Section, data as of March 31, 2016. **Note**: Data are for persons >13 years of age for all categories. This data does not include Department of Corrections cases.

*Other includes all races not listed above. **There is not sufficient data to report transgender.







Palm Beach Living HIV/ AIDS Cases

Cumulative Data through March 2016

		Living	AIDS	Living HIV		Total	Living
Race/ Ethnicity		Cases (N)	Total (%)	Cases (N)	Total (%)	Cases (N)	%
Hispanic	All Races	618	14%	556	15%	1174	14%
Non	Black	2926	65%	1969	54%	4895	60%
Hispanic	White	854	19%	1096	30%	1950	24%
	Other*	73	2%	51	1%	124	2%
Total		4471	100%	3672	100%	8143	100%
	Gender**						
Female		1698	38%	1316	36%	3014	37%
Male		2773	62%	2356	64%	5129	63%
Total		4471	100%	3672	100%	8143	100%
	Age						
00-04		1	0%	2	0%	3	0%
05-12		1	0%	12	0%	13	0%
13-19		26	1%	33	1%	59	1%
20-29		173	4%	412	11%	585	7%
30-39		453	10%	678	18%	1131	14%
40-49		1119	25%	909	25%	2028	25%
50-59		1631	36%	1004	27%	2635	32%
60-64		502	11%	304	8%	806	10%
65-69		306	7%	180	5%	486	6%
70+		259	6%	138	4%	397	5%
Total		4471	100%	3672	100%	8143	100%
Ris	sk/ Exposure						
Heterosex	ual Contact	2442	55%	1590	43%	4032	50%
IDU (injed	cted drug use)	297	7%	169	5%	466	6%
MSM (men who have sex		1154	260/	1206	290/	2540	210/
with men)		1154	26%	1386	38%	2540	31%
	DU (men who have nen & inject drug)	77	2%	79	2%	156	2%
NIR (no io	dentified risk)	404	9%	391	11%	795	10%
Perinatal		84	2%	54	1%	138	2%
Other		13	0%	3	0%	16	0%
Total		4471	100%	3672	100%	8143	100%

^{*} Other includes all races not listed above. **There is not sufficient data to report transgender.

Data Source: FL DOH, Bureau of Communicable Diseases, HIV/AIDS and Hepatitis Section, data as of March 31, 2016.

Note: This living data represents HIV disease cases currently living in Palm Beach County, regardless of where they were diagnosed. This data does not include Department of Corrections cases. The age groups for people living with HIV/AIDS are for current age.



Palm Beach Living HIV/ AIDS by Eastern/ Western County

Cumulative Data through March 2016

		Eastern Palm Beach Living HIV/AIDS* Western Palm Beach Living HIV/AIDS **			Total Palm Beach Living		
Race/ Eth	nicity	Cases (N)	Total (%)	Cases (N)	Total (%)	Cases (N)	Total (%)
Hispanic	All Races	1135	15%	39	6%	1174	14%
Non	Black	4306	58%	589	89%	4895	60%
Hispanic	White	1924	26%	26	4%	1950	24%
	Other***	117	2%	7	1%	124	2%
Total		7482	100%	661	100%	8143	100%
Gender							
Female		2732	37%	282	43%	3014	37%
Male		4750	63%	379	57%	5129	63%
Total		7482	100%	661	100%	8143	100%
Diagnosis	Age						
00-04		2	0%	1	0%	3	0%
05-12		13	0%	0	0%	13	0%
13-19		49	1%	10	2%	59	1%
20-29		545	7%	40	6%	585	7%
30-39		1069	14%	62	9%	1131	14%
40-49		1887	25%	141	21%	2028	25%
50-59		2428	32%	207	31%	2635	32%
60-64		730	10%	76	11%	806	10%
65-69		422	6%	64	10%	486	6%
70+		337	5%	60	9%	397	5%
Total		7482	100%	661	100%	8143	100%
Risk/ Exp	osure						
Heterosexua	ıl Contact	3559	48%	473	72%	4032	50%
IDU (injecte	ed drug use)	431	6%	35	5%	466	6%
	who have sex	2466	33%	74	11%	2540	31%
with men) MSM & IDU (men who		154	20/		00/	15.0	20/
have sex wii	*	154	2%	2	0%	156	2%
NIR (no ide	ntified risk)	737	10%	58	9%	795	10%
Perinatal Ex	posure	119	2%	19	3%	138	2%
Other		16	0%	0	0%	16	0%
Total		7482	100%	661	100%	8143	100%

^{***} Other includes all races not listed above.

Data Source: FL DOH, Bureau of Communicable Diseases, HIV/AIDS and Hepatitis Section, data as of March 31, 2016. **Note:** This data does not include Department of Corrections cases.

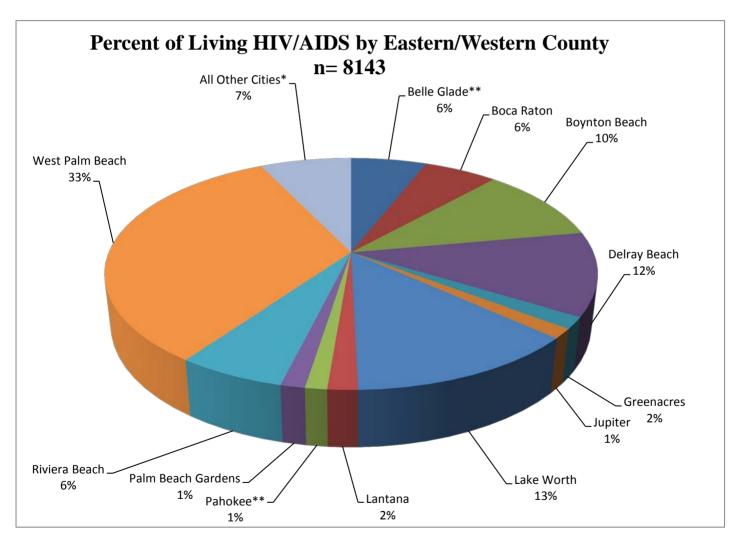
This living data represents HIV disease cases currently living in Palm Beach County, regardless of where they were diagnosed.

^{**} Western Palm Beach includes Belle Glade, Pahokee, South Bay, Canal Point, Lake Harbor and Bryant.

^{*} Eastern Palm Beach includes all cities not listed as Western Palm Beach.

Palm Beach Living HIV/AIDS Cases Diagnosed and Currently Living in Palm Beach County

	Eastern/ Western	
	Living HIV/AIDS	Percent of
City	Cases	Living Cases
Belle Glade**	483	6%
Boca Raton	468	6%
Boynton Beach	850	10%
Delray Beach	946	12%
Greenacres	132	2%
Jupiter	110	1%
Lake Worth	1052	13%
Lantana	135	2%
Pahokee**	98	1%
Palm Beach Gardens	110	1%
Riviera Beach	488	6%
West Palm Beach	2689	33%
All Other Cities*	582	7%
Total	8143	100%



Data Source: FL DOH, Bureau of Communicable Diseases, HIV/AIDS and Hepatitis Section, data as of March 31, 2016.

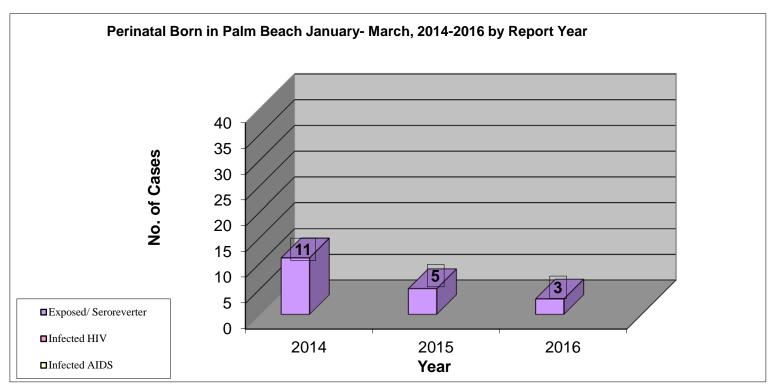
Note: This living data represents HIV disease cases currently living in Palm Beach County, regardless of where they were diagnosed.

^{*} Other cities is a combination of the cities that had less than 100 cases per city.

^{**} Western Palm Beach includes Belle Glade, Pahokee, South Bay, Canal Point, Lake Harbor and Bryant.

^{***} Eastern Palm Beach includes all cities not listed as Western Palm Beach.

Palm Beach Perinatal by Month/Year of Birth									
	Mar 2014		Mar 2015		Mar 2016		2014-2015	2015-2016	
	No.	% Exposed	No.	% Exposed	No. 9	%Exposed	% Change	% Change	
No. Exposed/ Seroreverter	(5 100%	3	100%	2	100%	-50%	-33%	
No. Infected HIV (not AIDS)	(0%	0	0%	0	0%	0%	0%	
No. Infected AIDS		0%	0	0%	0	0%	0%	0%	
Total Born		5	3		2				



Data Source: FL DOH, Bureau of Communicable Diseases, HIV/AIDS and Hepatitis Section, data as of March 31, 2016.

Reportable Diseases/Conditions in Florida

Practitioner List (Laboratory Requirements Differ)

Effective June 4, 2014



Did you know that you are required* to report certain diseases to your local county health department?

- Report immediately 24/7 by phone upon initial suspicion or laboratory test order
- Report immediately 24/7 by phone
- Report next business day
- + Other reporting timeframe

Birth Defects

- + Congenital anomalies
- + Neonatal abstinence syndrome (NAS)

Cancer

 Cancer, excluding non-melanoma skin cancer and including benign and borderline intracranial and CNS tumors

HIV/AIDS

- Acquired immune deficiency syndrome (AIDS)
- + Human immunodeficiency virus (HIV) infection
- HIV, exposed infants <18 months old born to an HIV-infected woman

STDs

- Chancroid
- Chlamydia
- Conjunctivitis in neonates <14 days old
- Gonorrhea
- · Granuloma inguinale
- Herpes simplex virus (HSV) in infants <60 days old with disseminated infection and liver involvement; encephalitis; and infections limited to skin, eyes, and mouth; anogenital HSV in children <12 years old
- Human papillomavirus (HPV), associated laryngeal papillomas or recurrent respiratory papillomatosis in children <6 years old; anogenital papillomas in children <12 years old
- Lymphogranuloma venereum (LGV)
- Syphilis
- Syphilis in pregnant women and neonates

Tuberculosis

Tuberculosis (TB)

All Others

- Outbreaks of any disease, any case, cluster of cases, or exposure to an infectious or non-infectious disease, condition, or agent found in the general community or any defined setting (e.g., hospital, school, other institution) not listed that is of urgent public health significance
- Amebic encephalitis
- ! Anthrax
- Arsenic poisoning
- Arboviral diseases not otherwise listed

- ! Botulism, foodborne, wound, and unspecified
- Botulism, infant
- Brucellosis
- California serogroup virus disease
- Campylobacteriosis
- Carbon monoxide poisoning
- Chikungunya fever
- Chikungunya fever, locally acquired
- Cholera (Vibrio cholerae type O1)
- Ciguatera fish poisoning
- Creutzfeldt-Jakob disease (CJD)
- Cryptosporidiosis
- Cyclosporiasis
- Dengue fever
- Dengue fever, locally acquired
- ! Diphtheria
- Eastern equine encephalitis
- Ehrlichiosis/anaplasmosis
- Escherichia coli infection, Shiga toxinproducing
- Giardiasis, acute
- Glanders
- ! Haemophilus influenzae invasive disease in children <5 years old
- Hansen's disease (leprosy)
- Hantavirus infection
- Memolytic uremic syndrome (HUS)
- Mepatitis A
- Hepatitis B, C, D, E, and G
- Hepatitis B surface antigen in pregnant women or children <2 years old
- Herpes B virus, possible exposure
- Influenza A, novel or pandemic strains
- Influenza-associated pediatric mortality in children <18 years old</p>
- Lead poisoning
- Legionellosis
- Leptospirosis
- Listeriosis
- Lyme disease
- Malaria
- Measles (rubeola)
- | Melioidosis
- Meningitis, bacterial or mycotic
- ! Meningococcal disease
- Mercury poisoning

- Mumps
- Neurotoxic shellfish poisoning
- Pertussis
- Pesticide-related illness and injury, acute
- Plague
- Poliomyelitis
- Psittacosis (ornithosis)
- O Fovor
- Rabies, animal or human
- Rabies, possible exposure
- Ricin toxin poisoning
- Rocky Mountain spotted fever and other spotted fever rickettsioses
- ! Rubella
- St. Louis encephalitis
- Salmonellosis
- Saxitoxin poisoning (paralytic shellfish poisoning)
- Severe acute respiratory disease syndrome associated with coronavirus infection
- Shigellosis
- ! Smallpox
- Staphylococcal enterotoxin B poisoning
- Staphylococcus aureus infection, intermediate or full resistance to vancomycin (VISA, VRSA)
- Streptococcus pneumoniae invasive disease in children <6 years old
- Tetanus
- Trichinellosis (trichinosis)
- ! Tularemia
- Typhoid fever (Salmonella serotype Typhi)
- ! Typhus fever, epidemic
- ! Vaccinia disease
- Varicella (chickenpox)
- ! Venezuelan equine encephalitis
- Vibriosis (infections of Vibrio species and closely related organisms, excluding Vibrio cholerae type O1)
- ! Viral hemorrhagic fevers
- West Nile virus disease
- ! Yellow fever

*Section 381.0031 (2), Florida Statutes (F.S.), provides that "Any practitioner licensed in this state to practice medicine, osteopathic medicine, chiropractic medicine, naturopathy, or veterinary medicine; any hospital licensed under part I of chapter 395; or any laboratory licensed under chapter 483 that diagnoses or suspects the existence of a disease of public health significance shall immediately report the fact to the Department of Health." Florida's county health departments serve as the Department's representative in this reporting requirement. Furthermore, Section 381.0031 (4), F.S. provides that "The department shall periodically issue a list of infectious or noninfectious diseases determined by it to be a threat to public health and therefore of significance to public health and shall furnish a copy of the list to the practitioners..."